




AsiaInfo Technologies Limited


(Incorporated in the British Virgin Islands with limited liability) Stock Code: 01675







CONTENTS





ASIAINFO TECHNOLOGIES LIMITED

DEFINITIONS AND GLOSSARY OF TECHNICAL TERMS

DEFINITION

In this annual report, unless the context otherwise requires, the following expressions have the following meanings:



"AGM"

the forthcoming annual general meeting of the Company to be held on Wednesday, 28 May 2025

"Articles of Association" the memorandum and articles of association of the Company, as amended from time to time

"AsiaInfo Security"

AsiaInfo Security Technology Co., Ltd. (亞信安全科技股份有限 公司) (whose shares are listed on the Shanghai Stock Exchange (stock code: 688225)), a substantial Shareholder and a limited liability company incorporated in the PRC on 25 November 2014, which is ultimately controlled and beneficially owned as to approximately 51.38% by Dr. TIAN as at the Latest Practicable Date

"Audit Committee"

the audit committee of the Company

"Board"

the board of Directors

"Board Committees"

the Audit Committee, the Nomination Committee, the Remuneration Committee and the Strategy and Investment Committee

"Board Diversity Policy"

the Board diversity policy of the Company

"CG Code"

the Corporate Governance Code as set out in Appendix C1 to the Listing Rules

"Chief Executive Officer"

the chief executive officer of the Company

"China Mobile Group" or "China Mobile"

China Mobile Limited and its subsidiaries

"China Telecom"

China Telecom Corporation Limited, a company established in the PRC, whose shares are listed on the Shanghai Stock Exchange and the Stock Exchange

"China Unicom"

China United Network Communications Group Co., Ltd., is a state-owned enterprise principally engaged in communication industry in the PRC

"CMC"

China Mobile Communication Co., Ltd., a company established in the PRC with limited liability and a wholly owned subsidiary of China Mobile Limited

"Company", "AsiaInfo" or "AsiaInfo Technologies"

AsiaInfo Technologies Limited (亞信科技控股有限公司), an international business company incorporated in the British Virgin Islands on 15 July 2003, whose Shares are listed on the Stock Exchange (stock code: 1675)

"connected person"

has the meaning ascribed thereto under the Listing Rules

"Director(s)"

the director(s) of the Company

"ESG"

environmental, social and governance

"ETSI"

the European Telecommunications Standards Institute, a nonprofit communication standardisation organisation approved and established by the European Commission

"Exercise Notice"

written or electronic notice of the grantee to the Company to exercise share options on or after the vesting date of the share option

"Group"

the Company and its subsidiaries

"Hong Kong"

the Hong Kong Special Administrative Region of the PRC

"HK\$" or "HKD"

Hong Kong dollars, the lawful currency of Hong Kong





DEFINITIONS AND GLOSSARY OF TECHNICAL TERMS

DEFINITIONS AND GLOSSARY OF TECHNICAL TERMS

"iDigital" Chongqing iResearch Digital Intelligent Technology Co., Ltd., an indirect non-wholly subsidiary of the Company "IEEE" the Institute of Electrical and Electronics Engineers "Independent Third third party(ies) independent of, and not connected with, the Party(ies)" Company and any of its connected person(s) "iResearch Consulting" Shanghai iResearch Marketing Consulting Co., Ltd., an indirect wholly owned subsidiary of the Company "ITU" the International Telecommunication Union "Latest Practicable 21 March 2025, being the latest practicable date prior to the Date" publication of this annual report for the purpose of ascertaining certain information contained in this annual report "Listing Rules" the Rules Governing the Listing of Securities on the Stock Ministry of Industry and Information Technology of the PRC "MIIT" "Model Code" the Model Code for Securities Transactions by Directors of Listed Issuers as set out in Appendix C3 to the Listing Rules "MPF" mandatory provident fund "MPF Scheme" the MPF scheme operated by the Group for all eligible Hong Kong employees under the Mandatory Provident Fund Schemes Ordinance (Chapter 485 of the Laws of Hong Kong) "New Lease Framework the lease framework agreement renewed by the Company and

CMC on 28 October 2022

Agreement"

"New Master the master information and telecommunications technology services and products procurement framework agreement **Procurement** Agreement" renewed by the Company and CMC on 28 October 2022 "New Software the software products and services framework agreement **Products and Services** renewed by the Company and CMC on 28 October 2022 Framework Agreement" "Nomination the nomination committee of the Company Committee" "PRC" or "China" the People's Republic of China "Pre-IPO Share Option the share option schemes before IPO of the Company Scheme" "Prospectus" the prospectus of the Company dated 6 December 2018 "R&D" research and development "Remuneration the remuneration committee of the Company Committee" "Reporting Period" the financial year ended 31 December 2024 "RMB" Renminbi, the lawful currency of the PRC "Share(s)" ordinary share(s) of the Company "Shareholder(s)" holder(s) of the Share(s) The Stock Exchange of Hong Kong Limited "Stock Exchange"



ASIAINFO TECHNOLOGIES LIMITED Annual Report 2024

DEFINITIONS AND GLOSSARY OF TECHNICAL TERMS

DEFINITIONS AND GLOSSARY OF TECHNICAL TERMS



"Trust Management Committee"

"US"

"TMF"

"USD" or "US\$"

"2019 Share Option Scheme"

"2020 Share Award Scheme"

"2023 Share Award Scheme"

the technological security framework agreement dated 10 December 2024 entered into between AsiaInfo Security and the Company

the International Telecommunication Management Forum

the trust management committee of the Company

the United States of America

US dollars, the lawful currency of US

the share option scheme adopted by the Company on 25 November 2019

the share award scheme adopted by the Company on 7 January 2020

the share award scheme adopted by the Company on 4 December 2023

per cent

GLOSSARY OF TECHNICAL TERMS

This glossary of technical terms contains terms used in this annual report that are related to business of the Group. As such, these terms and their meanings may not always correspond to standard industry meaning or usage of these terms.

	and to street the			
"AIGC"	Al generated content			
"AlOps"	Al for IT operations, which combine big data and macl learning to automate IT operations processes, including excorrelation, anomaly detection and causality determination			
"BSS"	business support systems used for the management customer information, customer business and serv processes and customer related services and resource often used together with OSS to form end-to-comprehensive business and operation management systems for the telecom industry			
"CRM"	customer relationship management			
"DevOps"	development and operation system			
"DI"	decision intelligence			
"DSaaS"	digital intelligence-driven operation, namely the data-driv SaaS operation services			
"FMCG"	fast moving consumer goods			
"GPT"	generative pre-trained transformer			
"ICT"	information and communication technology			





DEFINITIONS AND GLOSSARY OF TECHNICAL TERMS

DEFINITIONS AND GLOSSARY OF TECHNICAL TERMS

"Internet of Things" or "loT"	the network of physical objects — devices, vehicles buildings and other items — embedded with electronics software, sensors and network connectivity that enables these objects to collect and exchange data
"ISV"	independent software vendor
"IT"	information technology, the application of computers and communications equipment to store, retrieve, transmit and manipulate data
"O-RAN"	open radio access network
"oss"	operations support systems, a collective term for the software solutions telecom operators use to support their network operations, often used together with BSS to support various end-to-end communications services
"PaaS"	platform as a service, a complete development and deployment environment in the cloud, with resources that enable one to deliver everything from simple cloud-based applications to sophisticated, cloud-enabled enterprise applications
"RAN"	radio access network
"RPA"	robotic process automation
"SaaS"	software as a service, a software licensing and delivery model in which software is licensed on a subscription basis and is centrally hosted

"Three New business" consists of digital intelligence-driven operation, vertical industries digitisation business, and OSS "3D" 3-dimension, referring to a spacing system in which a direction vector is added in the flat second dimension system "3GPP" 3rd Generation Partnership Project "4G" the fourth-generation of mobile communications technology, applied in amended mobile web access, IP telephony, gaming services, high-definition mobile TV, video conferencing, 3D television and cloud computing "5G" the fifth-generation of mobile communications technology which has higher speed and capacity and lower latency than "6G" the sixth-generation of mobile communications technology which has higher speed and capacity and lower latency than





CORPORATE PROFILE

CORPORATE PROFILE

Asialnfo Technologies listed its Shares on the Stock Exchange on 19 December 2018. The history of the Group dated back to 1993 when we served as the provider of China's first-generation telecom software, whereby we have collaborated extensively with each of China Mobile, China Unicom and China Telecom since the 1990s, supporting over one billion subscribers nationwide.

Asialnfo Technologies is a leading provider of software products, solutions and services, as well as a leading provider with full-stack digital and intelligent capabilities. The Group provides end-to-end digital intelligence transformation services to customers in the telecommunications, government affairs, finance, energy, transportation and postal industries by building a closed loop for customer services through leveraging on its outstanding full-stack digital intelligence capabilities in consulting and planning, product R&D, implementation and delivery, system integration, intelligent decision-making, data operation, and customer services with the philosophy of "dual leadership in products and services".

Asialnfo Technologies continues to pursue the strategy of "One consolidation, Three developments", namely, consolidating the leading position in BSS market with high quality, and developing the Three New business including OSS, digital intelligence-driven operation, vertical industries digitisation at high speed. The Company actively embraces advanced technologies such as 5G, cloud computing, big data, Al and IoT, and has formed three major product systems including cloud network, digital intelligence and IT.

Asialnfo Technologies will follow the trend of "digitalisation of industry and digital industrialisation", insist on independent innovation, cultivate the digital intelligence industry, build an ecological system together with industry partners, and continue to promote business model innovation so as to help the digital transformation of enterprises and sustainable industry development.

As of 31 December 2024, the Group had interests in the following major subsidiaries and branches: AsiaInfo Technologies (H.K.) Limited (香港亞信科技有限公司), AsiaInfo Technologies (China), Inc. (亞信科技(中國)有限公司), AsiaInfo Technologies (China), Inc. Wuhan Branch, AsiaInfo Technologies (China), Inc. Shenyang Branch, AsiaInfo Technologies (China), Inc. Guangzhou Branch, AsiaInfo Technologies (China), Inc. Shanghai Branch, AsiaInfo Technologies (China), Inc. Chengdu Branch, AsiaInfo Technologies (China) Inc., Hangzhou Branch, AsiaInfo Technologies (China), Inc. Changsha Branch, AsiaInfo Technologies (China), Inc. Xi'an Branch, Hong Kong AsiaInfo Technologies Limited (香港亞信技術有限公司), AsiaInfo Technologies (Nanjing), Inc. (亞信科技(南京)有限公司), AsiaInfo Technologies (Nanjing), Inc. Wuhan Branch, AsiaInfo Technologies (Nanjing), Inc. Guiyang Branch, Guangzhou AsiaInfo Technology Co., Ltd. (廣州亞信技術有限公司), Guangzhou AsiaInfo Technology Co., Ltd. Fuzhou Branch, Guangzhou AsiaInfo Technology Co., Ltd. Chengdu Branch, Guangzhou AsiaInfo Technology Co., Ltd. Shanghai Branch, Guangzhou AsiaInfo Technology Co., Ltd. Hangzhou Branch, Guangzhou AsiaInfo Technologies, Inc. Lanzhou Branch, Guangzhou AsiaInfo Technologies, Inc. Guiyang Branch, Hangzhou AsiaInfo Software Co., Ltd. (杭州亞信軟件有限公司), Hangzhou AsiaInfo Cloud Information Technologies Limited (杭州亞信雲信息科 技有限公司), Hangzhou AsiaInfo Cloud Information Technologies Limited Beijing Branch, Hangzhou AsiaInfo Cloud Information Technology Co., Ltd. Binjiang Branch, Nanjing AsiaInfo Software Co., Ltd. (南京亞信軟件有限公司), Nanjing AsiaInfo Software Co., Ltd. Hefei Branch, Nanjing AsiaInfo Software Co., Ltd. Wuhan Branch, Hunan AsiaInfo Software Co., Ltd. (湖南亞信軟件有限公司). Hunan AsiaInfo Software Co., Ltd. Fuzhou Branch, Hunan AsiaInfo Software Co., Ltd. Shanghai Xucao Technology Branch, AsiaInfo Big Data (H.K.) Limited (亞信大數據(香港)有限公司), Chongging iResearch Digital Intelligent Technology Co., Ltd. (重慶艾瑞數智科技有限公司), Chongging iResearch Digital Intelligent Technology Co., Ltd. Nanjing Branch, Chongqing iResearch Digital Intelligent Technology Co., Ltd. Chengdu Branch, Chongqing iResearch Digital Intelligent Technology Co., Ltd. Hangzhou Branch, Chongqing iResearch Digital Intelligent Technology Co., Ltd. Wuhan Branch, Beijing AsiaInfo Xingyuan Technology Limited (北京亞信興源科技有限公司), Chongging Shuzhiluoji Technology Limited (重慶數智邏輯科技有限公司), Chongging Shuzhiluoji Technology Limited Hefei Branch, Chongging Shuzhiluoji Technology Limited Wuhan Branch, Chongging Shuzhiluoji Technology Limited Changsha Branch, Chongging Shuzhiluoji Technology Limited Guangzhou Branch, Chongging Shuzhiluoji Technology Limited Nanjing Branch, Chongging Shuzhiluoji Technology Limited Shanghai Branch, Chongqing Shuzhiluoji Technology Limited Chengdu Branch, Chongqing Shuzhiluoji Technology Limited Beijing Branch, Chongqing Shuzhiluoji Technology Limited Hangzhou Branch, Chongqing Shuzhiluoji Technology Limited Lanzhou Branch, Hainan AsiaInfo Software Co., Ltd. (海南亞信軟件有限公司), AsiaInfo Goods Cloud Beijing Technology Limited (亞信貨雲(北京)科技有限公司), AsiaInfo Goods Cloud Beijing Technology Limited Shandong Branch, Shanghai iResearch Marketing Consulting Co., Ltd. (上海艾瑞市場諮詢股份有限公司), Shanghai iResearch Marketing Consulting Co., Ltd. Guangzhou Branch, Shanghai iResearch Marketing Consulting Co., Ltd. Beijing Branch, Shanghai iTracker Consulting Co., Ltd. (上海艾瑞數科商務諮詢有限公司), Tianjin AsiaInfo Information Technology Co., Ltd. (天津亞信信 息科技有限公司), Tianjin AsiaInfo Information Technology Co., Ltd. Nankai Branch, Tianjin AsiaInfo Information Technology Co., Ltd. Zhengzhou Branch and Hainan AsiaInfo Technology Co., Ltd. (海南亞信科技有限公司).



CORPORATE INFORMATION

BOARD OF DIRECTORS

Executive Directors

Dr. TIAN Suning (Chairman)

Mr. GAO Nianshu (Chief Executive Officer)

Mr. KWOK Bernard Chuen Wah (appointed on 8 November 2024)

Non-executive Directors

Mr. DING Jian

Mr. HE Zheng (appointed on 8 November 2024)

Mr. YANG Lin

Ms. LIU Hong

Mr. E Lixin (appointed on 10 Ms. LIU Hong March 2025)

Independent Non-executive Directors

Dr. ZHANG Ya-Qin

Mr. GE Ming

Ms. TAO Ping

Dr. WANG Lei (appointed on 8 November 2024)

AUDIT COMMITTEE

Mr. GE Ming (Chairman)

Ms. TAO Ping

Dr. WANG Lei

REMUNERATION COMMITTEE

Dr. ZHANG Ya-Qin (Chairman)

Mr. HE Zheng

Mr. GE Ming

NOMINATION COMMITTEE

Dr. TIAN Suning (Chairman)

Mr. GAO Nianshu

Dr. ZHANG Ya-Qin

Mr. GE Ming

Ms. TAO Ping

Dr. WANG Lei

STRATEGY AND **INVESTMENT COMMITTEE**

Mr. HE Zheng (Chairman)

Dr. TIAN Suning

Mr. GAO Nianshu

Mr. KWOK Bernard Chuen Wah

Mr. YANG Lin

Ms. LIU Hong

Mr. E Lixin

COMPANY SECRETARY

Ms. YU Wing Sze

AUTHORISED REPRESENTATIVES

Mr. GAO Nianshu Ms. YU Wing Sze

REGISTERED OFFICE

Craigmuir Chambers Road Town Tortola, VG1110 British Virgin Islands

PRINCIPAL PLACE OF **BUSINESS AND HEAD OFFICE IN CHINA**

AsiaInfo Plaza 10 Xibeiwang Dong Lu Haidian District Beijing 100193 PRC

PRINCIPAL PLACE OF **BUSINESS IN HONG KONG**

31/F, Tower Two Times Square 1 Matheson Street Causeway Bay Hong Kong

OTHER PLACE OF BUSINESS IN HONG KONG

Flat 03, 39/F COSCO Tower 183 Queen's Road Central Sheung Wan Hong Kong

BRITISH VIRGIN ISLANDS PRINCIPAL SHARE **REGISTRAR AND TRANSFER OFFICE**

Harneys Fiduciary (Cayman) Limited 4th Floor, Harbour Place 103 South Church Street PO Box 10240 Grand Cayman, KY1-1002 Cayman Islands

HONG KONG BRANCH SHARE REGISTRAR

Computershare Hong Kong Investor Services Limited Shops 1712-1716, 17th Floor Hopewell Centre 183 Queen's Road East Wan Chai Hong Kong

LEGAL ADVISORS

As to Hong Kong law: CFN Lawyers 27/F. Neich Tower 128 Gloucester Road Wan Chai Hong Kong

As to PRC law: Beijing Jingtian & Gongcheng 34/F, Tower 3, Huamao Center 77 Jianguo Road, Chaoyang Beijing

Beijing Lifang & Partners 12/F, Shun Tak Tower 1 Xiangheyuan Street, Dongcheng Beijing

As to British Virgin Islands law: Harney Westwood & Riegels Unit 3501. The Center 99 Queen's Road Central Hong Kong

AUDITOR

KPMG

Public Interest Entity Auditor registered in accordance with the Accounting and Financial Reporting Council Ordinance 8th Floor, Prince's Building 10 Chater Road, Central Hong Kong

PRINCIPAL BANKERS

China Merchants Bank Beijing Jianguo Road Sub-branch 116 Jianguo Road Chaoyang District Beijing PRC

China Merchants Bank Nanjing Gulou Sub-branch 4 Beijing East Road Nanjing, Jiangsu Province PRC

STOCK CODE

1675

COMPANY'S WEBSITE

www.asiainfo.com







ASIAINFO TECHNOLOGIES LIMITED Annual Report 2024

FINANCIAL HIGHLIGHTS

FINANCIAL HIGHLIGHTS

	2024	2023	Change
Financial data	RMB million	RMB million	Change
			45.00
Revenue	6,646	7,891	-15.8%
Revenue from the Three New business	2,599	2,899	-10.39
Gross profit	2,484	2,975	-16.59
Gross profit margin (%)	37.4%	37.7%	-0. percentag point
Profit for the year	516	512	0.79
Net profit margin	7.8%	6.5%	1. percentag point
Net cash (used in)/generated from operating activities	-104	582	-117.89
Basic earnings per share (RMB)	0.60	0.58	3.49



REVENUE FROM
THREE NEW
BUSINESS

RMB 2,599 Million

10.3%



RMB **2,484 Million**

16.5%



15.8%



CHAIRMAN'S STATEMENT

Dear Shareholders.

In the past year, the macro-economy has been improving steadily, and the new quality productivity forces represented by AI, robotics, new energy, etc. have provided long-term development opportunities for various industries and enterprises. Asialnfo fully embraced AI, leveraging its past technological and organisational competencies. We were committed to developing new growth engines by exploring emerging businesses such as large model delivery, 5G private network and application, the digital intelligence-driven operation business. Meanwhile, we deeply integrated AI+ cutting-edge new technologies to reduce costs and enhance efficiency, innovate and upgrade traditional businesses. Under the complex and volatile market environment, in the telecommunications industry, customers' investment in a cyclical downturn and significant cost reductions and efficiency enhancement have put great pressure on the Company's traditional business revenue. In the vertical industries, the Company focused on the quality of development, and took the initiative to slow down the page.

OVERALL RESULTS

In 2024, due to the change in the investment pattern of the operator customers, the Company's BSS and other traditional businesses have been transformed to seek new businesses but were inevitably under pressure. The revenue decreased and there was only a slight increase in profit.

Operating revenue was approximately RMB6,646 million, representing a year-on-year decrease of 15.8%. Among them, revenue from traditional businesses such as BSS was approximately RMB4,046 million, representing a year-on-year decrease of 18.9%; Three New business suffered a short-term decline, revenue amounted to approximately RMB2,599 million, representing a year-on-year decrease of 10.3%, and the proportion to total revenue increased to 39.1%.

To cope with the transformation of traditional businesses, the Company achieved remarkable cost control through various cost reductions and efficiency enhancement initiatives such as rigidly controlling the size of staff, using AI tools to enhance delivery efficiency, strengthening centralised procurement and full coverage of one-stop official consumption platforms, etc., and the gross profit margin stood at 37.4%, remaining stable, and profit for the year was approximately RMB516 million, with the net profit margin increased to 7.8%, still maintaining good profitability.

The Board has attached great importance to Shareholders' interests and returns, and after giving due consideration to the Company's business development, profitability, and cash flow level, the Board has recommended a final dividend for 2024 of HK\$0.252 per Share and a special dividend of HK\$0.160 per Share, amounting to a total of HK\$0.412 per Share.



ASIAINFO TECHNOLOGIES LIMITED



STATEMENT



BUSINESS DEVELOPMENT

Decline in traditional business, slight decline in OSS business

Before the arrival of 6G, the overall investment in the telecommunications industry continued to be in a cyclical downturn, the Company's traditional BSS business faced the need for transformation and upgrading, to reduce costs and enhance efficiency to cope with the decline in traditional business revenue and to increase new revenue sources through technological innovation and customer expansion.

In terms of internal management, the Company intensified cost reductions and efficiency enhancement initiatives, actively promoted the transformation of the organisational structure of traditional businesses from an olive structure to a pyramid structure, reduced the delivery costs of the traditional businesses, at the same time, accomplished the purpose of cost reductions and efficiency enhancement by leveraging the internal empowerment of new tools such as Al/large model.

In terms of business development, the Company introduced innovative technologies such as "Al+" and "Large Model+" into traditional businesses to overcome challenges. In 2024, the Company made significant breakthroughs in the field of Al empowerment, with the total number of Al large model related projects exceeding 100, and business coverage continued to expand. At China Mobile, the Company successfully implemented core projects such as the multi-province operation analysis large model project and the mobile large model base project, while promoting the construction of the allmodel convergence service platform and increasing the investment in the R&D of Al large model projects. At China Telecom, the Company focused on promoting a provincial research institute's network AI computing project, effectively enhancing the level of intelligent services. At China Unicom, the Company focused on building a self-intelligent network projects of co-pilot/large model/intelligent body etc., and cooperating with the software research institute to carry out Al large model projects, which has constructed a complete ecology for the application of AI technology. At the same time, the Company introduced DeepSeek V3, R1 base model, a deeply intelligent business support system, a Yuansi large full-stack model product system adapted to DeepSeek and placed it into operation, realising the closed loop of "domestic large model + arithmetic power + large model service + vertical scene", and achieved excellent results in more than 50 cases in telecommunications and other industries.

In terms of customer development, the Company achieved multi-dimensional breakthroughs, successfully acquired an important project of HKT (Hong Kong Telecom) and undertook the project of an operator in Southeast Asia, further expanding the overseas market; achieved significant results in developing the market for emerging operators and successfully signed the first billing project of a satellite operator, and won the air-ground HTS project of a satellite company owned by an operator, which laid a solid foundation for the subsequent expansion of the satellite telecommunications market. In the field of OSS business, the Company realised diverse expansion by successfully breaking into the OSS market of China Unicom to achieve breakthroughs in multiple provinces, and achieving breakthroughs in the OSS market of China Mobile in multiple provinces, which fully demonstrated the Company's competitive advantages in the field of OSS and its business expansion capabilities. In 2024, the revenue of BSS business amounted to approximately RMB3,948 million, representing a year-on-year decrease of 19.1%; while the revenue of OSS business was approximately RMB818 million, a slight year-on-year decrease of 1.8%.

Overall, the Company's partnership with traditional customers, such as operators, remained close and is expected to maintain a better market share in the long term. This business is still the core business of the Company with higher quality, providing long-term support for the Company's transformational development.



STATEMENT

Digital intelligence-driven operation business stabilises and rebounds

In 2024, the Company continued to deepen its focus on telecommunications, automobile, consumer and finance industries, and cooperated closely with Volcano Engine as a core ISV, and built a lifecycle private domain operation platform based on enterprise WeChat to create an integrated online and offline operation system.

The Company based on its comprehensive advantages of "data resources aggregation + industry scenario insights + Al", became an industry leader in results-based charging commerce models. In 2024, through model innovation and the establishment of advantages in "Al+Big Data", the Company has achieved significant growth in the automobile, consumer, finance and other industries.

In the automobile industry, the Company continued to provide digital intelligence platforms and precision marketing services for automobile travel industry chain customers, creating solutions and services such as lead rating, results-based marketing, and new media marketing middle platforms. The Company won projects such as Dongfeng Zhuolian Intelligent Customer Service, Remote Customer Data Platform of an automobile company, Traffic Operation Platform of an automobile company, and big data marketing service for an automobile brand, with the scale of orders increased by 35% year-on-year.

In the consumer industry, the Company provided scenario data value services such as market capacity monitoring, store location selection, customer segmentation, etc. for customers in the sectors of FMCG, commerce, tobacco, electricity, culture, tourism and fuel gas, as well as digital marketing system infrastructure for customers in the consumer industry. In 2024, the Company has obtained orders such as perimeter analysis and visitor analysis for a famous commercial project, customer group survey service for a leading international sportswear brand, crowd survey for a tobacco company, digital marketing service platform for a state-owned enterprise customer, and WeCom private domain operation for a large state-owned enterprise, with the scale of orders increased by 90% year-on-year.

In the finance industry, for banks, consumer finance, internet finance, insurance and fintech companies and other customers, the Company provided data platform and operational services, implementing marketing lead rating and private domain projects for a state-owned bank, insurance companies, fintech companies, consumer finance companies and other financial customers, and the scale of orders increased by 300% year-on-year.

Digital intelligence-driven operation business revenue stabilised and rebounded in 2024, achieving a revenue of approximately RMB1,106 million, representing an increase of 0.4% year-on-year, accounting for 16.6% of total revenue, and revenue from results-based and commission-based charging models accounted for 25.4% of the revenue of the digital intelligence-driven operation business.

Vertical industries digitisation business focusing on quality and refocusing on development direction

In 2024, the Company continued to be empowered by 5G, big data, Al and other innovative technologies, focusing on key industries such as energy, transportation, government affairs, etc., to create industrialised products and solutions, and to grasp opportunities for the upgrading of the vertical industries digitisation and intelligent transformation. Meanwhile, the Company also paid more attention to the balance control of the pace of development and quality. Leveraging its mature order quality assessment procedure, the Company accurately identified and proactively gave up high-risk and large-scale government and enterprise orders exceeding RMB1 billion. In the vertical industries market, the Company focused on two major fields, the development of 5G private network and application, and large model application and delivery.



In the energy industry, the Company continued to delve into the market, built up the advantage of 5G network, digital and intellectual one-stop capability, and promoted the extensive penetration of 5G private network and application in the fields of new energy and mining. In the nuclear power field, the Company further expanded market coverage, successfully signing the 5G private network project for units 3 and 4 of Xudabao Nuclear Power Plant, with a cumulative coverage of 25 units. Meanwhile, the Company took the lead in completing the project acceptance check at its two major bases in Zhejiang and Hainan and completed the national largest electric power 5G private network — Qinshan Nuclear Power 5G Private Network in December 2024, which was a milestone for the Company in the nuclear power field. In the field of new energy, the Company continued to expand its market share, successfully expanding its leading customers such as CGN New Energy, China Energy, Datang and State Power Investment Corporation, delving into the local energy market and cooperating with local energy enterprises such as the Inner Mongolia Energy Group. Smart wind farm solutions have been commercialised in 15 provinces including Hebei, Qinghai, Inner Mongolia, Guangdong, Guangxi, Anhui, Jiangsu and etc. In the field of mining, the Company has successfully expanded its clientele such as Zhengzhou Coal Industry Group, China Coal Technology & Engineering Group, China Coal Energy and other customers to provide the compilation of the standards for the intelligent mining park, intelligent construction, intelligent transportation, providing strong support for intelligent transformation of the mining industry. By the end of 2024, the Company's 5G private network has cumulatively shipped 50 sets of core networks and more than 21,000 base stations.

The business expansion in vertical industries involves large-scale customer orders, which means that revenue is significantly impacted by individual orders, leading to considerable volatility. In 2024, this segment of business experienced a revenue decline from the accurate identification and proactive giving up high-risk orders from RMB965 million to RMB676 million due to the construction cycle and adjustments of the 5G private network for nuclear power, accounting for 10.2% of the Company's total revenue.

Large model delivery business gains momentum

As a representative of new quality productivity forces, the development of large model application has evolved rapidly and has become an emerging high-growth field. Asialnfo, with its strong delivery capability advantage, would continue to increase its investment, and strive to become a leading enterprise that integrates the large model into all kinds of industries for the realisation of application delivery.

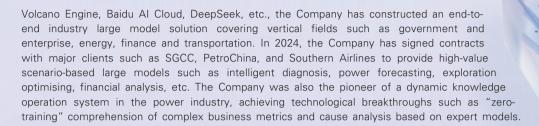
The Company was the earliest to start and the fastest to implement the large model delivery business. It has established long-term cooperative relationships with leading domestic cloud computing and large model vendors, and has developed and accumulated a collection of delivery tools with core competitiveness in more than 200 projects. Additionally, it has a mature team and management experience that undergo extensive training in various delivery tasks each year, forming a special set of "planning methodology + a set of tools + a professional team" for the large model delivery system of AsiaInfo.

Through the self-developed large model operational platform, the Company achieved fast POC (Proof of Concept) of projects and continued to reduce costs and enhance efficiency. The Company and leading foundational large model companies solidified their strategic partnerships and integrated their own advantageous capabilities to support the development of the large model industry. Through a highly customised large model business, the Company addressed the complex application scenarios of large model for the leading representational clients in business, defining the business implementation logic and standards, and building a formidable business stronghold against our rivals in terms of industry and technology. Mid-tier customers achieved the scale expansion of the business through the replication of the large model scenarios and the productised sales model. We ensured a continuous project revenue and profit sources of long-tail customers by means of standard product sales. Through strategic cooperation with leading cloud vendors and large model vendors such as Alibaba Cloud,





STATEMENT



The Company will firmly implement the development strategy to become a leading enterprise of large model delivery and make positive contributions to the development of large model application by leveraging its own advantages of technology accumulation and close cooperative relationships with major foundational large model manufacturers.

Deepening R&D layout, cloud and digital intelligence products highly recognised by the industry

In 2024, the Company continued to deepen the strategic layout of the three major product systems of "Cloud Network", "Digital Intelligence" and "IT", and made significant breakthroughs in technological innovation and commercial implementation.

In the field of cloud network, the Company's 5G private network products have achieved international leadership, which were successfully shortlisted in the 5G ToB private network project of China Broadnet Network and became the first winning bidder, the nuclear power industry solution was selected for the OMDIA's Best Practice Report, and the wind power industry solution won the Network X "Global Best Industry Solution Award" and the first prize of the MIIT's "Blooming Cup". At the same time, the Company also innovated and launched AN Evo, the self-intelligent network product based on a large model, which helped operators' networks to evolve to L4 level of self-intelligence. At Mobile World Congress (MWC) in March 2025, AsiaInfo's 5G private network products won the "Market Development & Business Value Award" in GTI Awards for their outstanding product capabilities and wide range of industry applications.

In the field of digital intelligence, the Company has achieved domestic leadership and expanded internationally, with the full commercialisation of the "Yuansi" industry large model product system, constructing a complete closed loop from domestic large models to vertical scenarios, and successfully implemented in more than 100 cases in the fields of telecommunications, energy, and government affairs, etc. A number of products have been selected for international authoritative reports such as Gartner and Forrester, and the internationalisation process has been accelerated through products such as edge intelligent computing and trusted data circulation.

The Company has continued to consolidate its position as the first player in the domestic IT field, completed the reconstruction of Al Native on the PaaS platform, introduced the programming model Turing programmes and Al Infra infrastructure, and made breakthroughs in emerging technologies such as digital twins and blockchain, and achieved remarkable results in the construction of the ecosystem of innovative IT applications. The Company deeply participated in the work of 9 international standard organisations such as 3GPP and ITU, added 60 new standards and 202 patents, strengthened the

research of 5G-A/6G key technologies, and made important breakthroughs in the direction of the integration of telecommunications, perception, computation and intelligence and the integration of space, sky and earth, continuing to lead the industry's technological development and contributing to the innovation power of the global telecommunications industry. At the same time, the Company officially joined the Al-RAN Alliance to comprehensively promote the deep integration of artificial intelligence (Al) with radio access networks (RAN) and 5G OSS, and jointly build the future of wireless telecommunications oriented to Open Al Native.



SOCIAL RESPONSIBILITY

AsiaInfo insisted on innovation to lead high-quality sustainable development, and practiced ESG concepts through a "dual path" approach of industry empowerment and its own practices. We empowered through scientific and technological innovation, applying our digital intelligence products and services to socialisation scenarios, and providing low-carbon transformation solutions for various industries. In 2024, AsiaInfo helped customers to build 5G production private networks through its own highly efficient, stable, safe and reliable, ecological and open 5G private network software and hardware product system, and won the first prize of the "Blooming Cup" of the MIIT for the case of a 700MHz 5G private network, contributing to the green and efficient transformation in many fields such as the coal chemical industry, mineral deposit mining and industrial manufacturing. We upheld the concept of green and low carbon development and actively promoted our commitment to "realise complete carbon neutrality by 2028". In 2024, we continued to explore green operations and green office models, and carried out the second phase of the AsiaInfo Building energy renovation project, which carried out the intelligent renovation of the use of natural water and electricity equipment and components, and detected the use of energy through the Changxi Xingyuan integrated energy management platform, and combined it with AI technology to carry out data collection and intelligent management and control, further improving energy efficiency and reducing carbon emissions. While focusing on its own development, Asialnfo actively fulfilled its social responsibilities and helped rural revitalisation. We participated in the "Warm the West Scheme" through public welfare donations and other means as well as creating the "Xingyuan Xinxuan" brand, which helped to carry out the intelligent construction of new energy stations, while helping farmers with intelligence, driving local economic development, actively undertaking social responsibility, and sharing the development results with society.

In 2024, the Company received extensive external recognition and honours for its outstanding sustainable development practices and results, winning a number of prestigious awards such as the "KPMG ESG 50", the "Xinhua Credit Jinlan Cup" and the "Xinhua Credit Pearl Cup".

OUTLOOK

In 2025, the Company will adhere to the development strategy of seeking progress while maintaining stability through the dual focus on consolidating the foundation of the main business of telecommunications to ensure the stability of business fundamentals and focusing on laying out the three major strategic growth points on the basis of adhering to the promotion and development of the Three New business including the Al large model delivery business, 5G private network and application, and digital intelligence-driven operation, so as to promote the Company to achieve higher quality development.

In the field of traditional businesses, the Company will achieve refined operations through optimising operation modes, innovative management modes and reducing headcounts to improve efficiency, significantly improve cost-effectiveness, and ensure traditional business profitability. Specifically, the Company will further integrate Al and large model technology and comprehensively upgrade the intelligence level of business support systems, focusing on promoting customer joint innovation and R&D cooperation, centralising and intensifying the construction of support systems, the localised substitution of M domain, and market development of new customers, so as to effectively alleviate the downward pressure of BSS business;





STATEMENT



and focus on centralising and intensifying the operation of the layout network, application of "Al/large model/intelligent body+" technology, integration of resources in OSS market segments, and expansion of the network equipment business, and further expand our market share by continuously improving our technological capability and market penetration rate.

In the AI large model delivery business, the Company will expand the strategic cooperation with Alibaba Cloud, Baidu AI Cloud, Volcano Engine and other leading foundational large model vendors, through resources integration and complementary advantages, collaboratively develop the large model application market and be committed to the industry leading enterprises. The Company will focus on refining the large model delivery platform construction, optimising the chain of delivery tools, innovating the delivery methodology, continuing to consolidate the core competitive advantages in delivery scale, quality control and cost optimisation, etc., and building a differentiated competitiveness with a high technology threshold.

In the field of 5G private network and application, the Company will further develop the integration of "5G+AI" technology, consolidate its leading position in nuclear power, new energy, the mining and other advantageous industries, and continue to expand the market share of 5G private network solutions. At the same time, the Company will actively expand emerging application scenarios such as power network, petroleum and petrochemical, airport, port, etc., and provide customised 5G private network products and industry solutions that create a differentiated competitive advantage and strive to become a leading enterprise in the 5G private network field. The Company will build a complete 5G private network industry ecosystem through technological innovation and scenarios engagement to achieve continuous expansion of market coverage.

In the field of digital intelligence-driven operation business, the Company will focus on key industries such as telecommunications, automobile, consumer, finance, etc., continue to strengthen data governance, model algorithms and scenario application capabilities, and develop the synergistic innovation with operators, Volcano Engine, Lingyang, Tencent, and other strategic partners in the field of AI and big data. The Company will fully leverage the technical advantages of "AI+Big Data", accelerate the scale development of the results-based charging business model, and strive to become a leading enterprise in the results-based charging model industry.

On behalf of the Board of Asialnfo, I would like to extend our sincerest gratitude to all Shareholders who have always given us their trust and support, to our customers who have cooperated with us, and to people from all walks of life who care about the development of Asialnfo. At the same time, we would like to express our heartfelt respect to each and every one of our employees who have been working hard for the development of the Company and have been quietly dedicated to the Company. Asialnfo's ability to venture steadily in the complex and changing market environment lies on your support and dedication.





MANAGEMENT DISCUSSION AND ANALYSIS



Digital intelligence-driven operation business stabilises and rebounds

In 2024, the Company completed the internal integration of its digital intelligence-driven operation business as the business started to recover gradually. At the same time, with the release and promotion of policies such as the "Three-Year Action Plan for Data Elements" and the "Action Plan for the Development of Trusted Data Space", digital operations in various industries had greater room for development. During the Reporting Period, the digital intelligence-driven operation business rebounded steadily. The revenue amounted to approximately RMB1,106 million, representing a year-on-year increase of 0.4%, among which orders in industries such as automobiles, consumer, and finance achieved significant growth. Digital intelligence-driven operation business accounted for 16.6% of total revenue, representing a year-on-year increase of 2.6 percentage points. At the same time, the Company continued its effort to promote the innovation in its business models. Revenue from results-based and commission-based charging models accounted for 25.4%, representing a year-on-year increase of 1.4 percentage points.

The Company further deepened its ecological cooperation. It provided core ISVs with "data firewheel" through Volcano Engine, Hi-Agent and other products in the automobile, consumer as well as general industries, and built a full lifecycle private domain operation platform based on enterprise WeChat and created an integrated online and offline operation system. The Company provided customers with Al-based business insight products, data operation products and services based on modelling and analysis of its own data as well as data from operators and the Internet, continued to deepen its effort in the telecommunication, automobile, consumer, finance and other industries.

In the automobile industry, the Company continued to provide digital intelligence platforms and precision marketing services for automobile travel industry chain customers, creating solutions and services such as lead rating, results-based marketing, and new media marketing middle platforms. In 2024, the Company has obtained Dongfeng Zhuolian Intelligent Customer Service, Customer Data Platform of an automobile company, Traffic Operation Platform of an automobile company, big data marketing service for an automobile brand and other projects with the scale of orders increased by 35% year-on-year.

AND ANALYSIS

In the consumer industry, the Company provided scenario data value services such as market capacity monitoring, store location analysis, customer segmentation, etc. for customers in the sectors of FMCG, commerce, tobacco, culture, tourism and fuel gas, as well as digital marketing platform for customers in the consumer industry. In 2024, the Company has obtained orders such as perimeter analysis and visitor analysis for a famous commercial project, business district insight services of a leading international sportswear brand, crowd survey for a tobacco company, SCRM of a gas company's enterprise micro-private domain, ticketing and digital marketing services platform for a large indoor venue, with the scale of orders increased by 90% year-on-year.

In the finance industry, the Company provided data platform and operation services to customers in the fields of banks, consumer finance, internet finance, insurance and fintech. In 2024, the Company secured a state-owned bank, insurance companies, fintech companies, consumer finance companies and other financial customers of precision marketing, private domain operation projects, etc., and the scale of orders increased by 300% year-on-year.


Vertical industries digitisation business focusing on quality and refocusing on development direction

With the continuous improvement of computing infrastructure and the ongoing optimisation of computing models, large models will empower more industrial scenarios and drive digital economy to higher quality development. In 2024, the Company has placed greater emphasis on the development pace and quality of its vertical industries digitisation business, the Company proactively gave up some high-risk orders based on changes in the market environment and customer assessment, optimised its business layout and ensured the quality of its revenue.





MANAGEMENT DISCUSSION AND ANALYSIS



During the Reporting Period, as the project timing of the Company's single extra-large order has brought about revenue fluctuations, as well as leveraging the Company's mature order quality assessment procedure, the Company accurately identified and proactively gave up high-risk and large-scale government and enterprise orders exceeding RMB1 billion. Hence, the revenue from the vertical industries digitisation business decreased by 30.0% year-on-year, amounting to RMB676 million. The Company has focused on two major fields, the development of 5G private networks and application, and large model application and delivery in the vertical industries market.

In the field of 5G private networks and application, the Company continued to deepen its effort in the energy industry, and further expand market coverage in nuclear power, new energy and mining. As of the end of 2024, the Company has delivered a total of 50 sets of core networks and more than 21,000 base stations of 5G private networks. In particular, the volume of delivery for new energy in 2024 recorded a year-on-year increase of more than 60%. In the nuclear power market, the Company signed a contract with Xudabao Nuclear Power Plant for its 5G private network for units 3 and 4, covering a total of 25, and has been contracted for China National Nuclear Corporation's Isotope 5G and smart management and control, and the "sea, land and air" integrated intelligence project of China General Nuclear Power Ningde Nuclear Power Plant. At the same time, the largest power 5G private network in the PRC was launched at Qinshan Nuclear Power and has completed project acceptance at Hainan Nuclear Power Base. In the new energy market, the Company have signed contracts with CGNP New Energy for 5G and offshore wind power industrial control communications in multiple provinces, and obtained 5G and smart station projects in multiple provinces from State Energy, Datang, State Power Investment Corporation, etc. The 5G private network smart wind farms have been commercialized in 15 provinces including Hebei, Qinghai, Inner Mongolia, Guangdong, Guangxi, Anhui, and Jiangsu. The 700MHz 5G private network case won the first prize of the 2024 "Blooming Cup" of the MIIT and the "Best Industry Solution Award" at the Network X 2024 European Communications Exhibition. In the mining market, the Company has acquired a number of customers in the coal industry and won bidding for the intelligent construction of China Coal Technology & Engineering Group, the intelligent construction of Zhengzhou Coal Industry Group, the intelligent transportation of a mining open-pit in China Coal Energy, and other projects, and compiled the standards for the intelligent mining park for a central state-owned enterprise. At the same time, the Company cooperated with Zhengzhou Coal Industry Group to establish a coal mining design institute and formed partnerships to deliver intrinsically safe 5G integrated base station products.

AND ANALYSIS

In the field of large model application and delivery, the Company has actively explored in-depth cooperation with foundational large model manufacturers such as Alibaba Cloud and Baidu Al Cloud. The Company has built a partnership of deep trust with Alibaba Cloud for 8 years. The Company is Alibaba Cloud's designated large model business service delivery partner, and has jointly established a large model innovation center with Alibaba Cloud. In 2024, the Company's results in exploring large model application and delivery was apparent. It has formed a mature set of large model tools and methodologies, has an experienced delivery team, and has accumulated a large number of large model business opportunities. Its customers reach leading customers in many industries such as energy, electric power, aviation, tobacco, finance, government affairs, and medical care. During the Reporting Period, the Company signed more than 30 contracts for large model application and delivery orders, providing large model application and delivery services for many industry scenarios such as equipment intelligent diagnosis models, exploration models, large model platforms, and financial models for customers such as State Grid, China Petroleum, Zhejiang University of Science and Technology, Schneider, ASV, and Jiangsu Electric Power. In addition, the Company pioneered a dynamic knowledge operation system in the electric power industry, achieving technological breakthroughs such as "zero training" understanding of complex business indicators and cause analysis based on expert models.

Decline in traditional business, slight decline in OSS business

In 2024, the overall growth of the telecommunications industry slowed down. Capex investments were at a low point, and increased efforts were made to reduce costs and increase efficiency, all of which continued to put pressure on the Company's traditional business. During the Reporting Period, the revenue from the Company's traditional business amounted to RMB4,046 million, representing a year-on-year decrease of 18.9%, the revenue from OSS business amounted to RMB818 million, representing a year-on-year decrease of 1.8%. In the face of these challenges, the Company has simultaneously reduced expenditures and increased revenue, increased cost reductions and increased efficiency to cope with the decline in traditional business income, while also adding new sources of income through technological innovation and customer expansion.

In terms of internal management, the Company has stepped up measures to reduce costs and increase efficiency, actively promote the transformation of the organisational form of traditional business from an olive structure to a pyramid structure, and reduce the delivery cost of the traditional business. At the same time, through the internal empowerment of new tools such as Al/large models, it helps to achieve the goal of reducing costs and increasing efficiency.







AND ANALYSIS

Cloud network and digital intelligence products highly recognised by the industry

In 2024, the Company continued to focus on the three major product systems of "Cloud Network", "Digital Intelligence" and "IT", and continuously strengthened its R&D and innovative strength and technological leading ability, and achieved significant breakthroughs in technological innovation and commercial implementation.

The cloud network continued its international leadership. The 5G private network product was shortlisted as the first winning bidder for the China Broadnet Network 5G ToB private network project. The first commercial application of 5G LAN technology in the nuclear power field was combined with the P5G network and applied at Qinshan Nuclear Power Plant. Nuclear power industry solutions were selected into the OMDIA's Best Practice Report, and the wind power industry solution won Network X's "Global Best Industry Solution Award" and the first prize of the MIIT's "Blooming Cup". It was selected for Gartner's "Network Intelligence Global Mainstream Vendor Matrix" for three consecutive years and was newly selected for the "Network infrastructure Global Mainstream Vendor Matrix" and "Network IT Intelligence Global Mainstream Vendor Matrix". The Company promoted the AI Native reconstruction and evolution of the 5G network intelligent product system, and innovatively created AN Evo, a high-end autonomous network product based on large models, which has been implemented in China Mobile, China Unicom's headquarters and multiple provincial companies, helping operators accelerate the evolution of autonomous networks to L4. The "GenAI Empowered Computing Network" project jointly built with operators won the "Outstanding Innovation and Future Impact Award" in the open innovation category at the TMF.

Domestically, we are leading in the field of digital intelligence, whereas internationally a number of our products are leaders. The "Yuansi" industry large model product system has been fully commercialised and fully compatible with DeepSeek to build a closed loop of "domestic large model + computing power + large model service + vertical scenarios", with more than 100 application cases implemented in telecommunications, energy, government affairs, transportation and other industries. The Company was awarded "Leaders" status in Gartner's global "Magic Quadrant" in the field of telecommunications AI and ranked first in all three sub-divided settings. "Yuansi Industry Foundation Model" was selected as Forrester's "Leading Suppliers of China's Industry Foundation Model MaaS Platforms" and "Leading Supplier of China's Industry Foundation Model AI Platforms", and a number of digital intelligence products were featured in internationally authoritative reports such as Gartner and Forrester. AlOps products have won the second prize of the Beijing Science and Technology Progress Award. Products such as edge computing and trusted data circulation have accelerated the process of internationalisation. In addition, the Company has undertaken a number of major national scientific research projects, including the national-level mission of the MIIT's AI platform "Revelation and Leadership" and the Ministry of Science and Technology's "Cross-modal Dark Knowledge Application for General Vision" and other major projects.

Our IT products has maintained tier-1 position in the domestic market. The PaaS platform has completed its AI native reconstruction, added new programming large model Turing Programmer and AI Infra infrastructure, breakthroughs in emerging technologies such as digital twins and blockchain, and digital twin products have been selected into Gartner reports and IDC reports. The construction of the ecosystem of the innovative IT applications has achieved remarkable results.

By continuously participating in the work of 9 international/national technical standard setting organisations such as 3GPP, ITU, ETSI, IEEE, TMF, O-RAN, etc., the proportion of international standards of the Company increased gradually and from being followers to drivers, the Company accumulated a total of 330 international/domestic technical standards, including 60 new setting in 2024, and 12 new important positions will be held in standard organisations such as TMF AI4DEMworkstream chairman and 3GPP SA5 RedCap management feature standard reporter. Our products and technologies accumulated 202 international/domestic patents and 45 software copyrights. At the same time, the Company officially joined the AI-RAN Alliance to comprehensively promote the deep integration of AI with RAN and 5G OSS, and jointly built a future of wireless communications for Open AI Native. The Company continuously focused on 5G-A/6G evolution and innovation, strengthened the research, innovation and implementation of key technologies, make important breakthroughs in the integration of communications, perception, computation and intelligence and the integration of space, sky and earth, continue to strengthen research and innovation capabilities, and improve technology leadership capabilities.

OUTLOOK

In 2025, the Company will adopt the business strategy of seeking progress while maintaining stability, adhere to innovative means to stabilise the basic business of the telecommunications industry, and focus on building three growth engines: large model application and delivery, 5G private network and application, and digital intelligence-driven operation on the basis of adhering to the promotion and development of the Three New business, to promote the Company's high-quality development.

In the field of traditional business, on the one hand, we continue to promote the transformation of the organisational form of traditional business from an olive structure to a pyramid structure, and reduce the delivery cost of traditional business. On the other hand, we utilised large models and other technical tools to increase internal empowerment and enhance work efficiency. At the same time, we will seize incremental opportunities such as AI empowerment, joint innovation/research and development, centralised/intensified construction of support systems, and domestic substitution of M domains to alleviate the downward pressure on the BSS business. In terms of the OSS business, we will seize the opportunities of network domain system centralisation/intensification and the application of "AI/large models/intelligent body" to continuously increase our market share.

In the field of large model application and delivery, the Company will deepen strategic cooperation with leading foundational large model manufacturers such as Alibaba Cloud and Baidu Al Cloud. Through resources integration and complementary advantages, the Company collaboratively developed the large model application and delivery market, and is committed to becoming a leading enterprise in the industry. The Company will continue to improve its large model delivery platform, tools, methodologies, etc., and continue to consolidate its core competence in delivery scale, quality control and cost optimisation to create a differentiated competitive advantage.

In the field of 5G private network and application, the Company will deepen the integrated solutions of 5G private networks + AI, consolidate its market leadership in nuclear power, new energy, mining and other industries, and continue to expand the market share of 5G private network solutions. At the same time, we will actively expand emerging application scenarios such as power grid, petroleum and petrochemical, airport, port, etc., and form differentiated competitive advantages by providing industry-specific 5G private network products and intelligent applications, striving to become a leading company in the field of 5G private networks and applications. The Company will build a complete 5G private network industry ecosystem through technological innovation and deep cultivation of scenarios to achieve continuous market coverage expansion.

In the field of the digital intelligence-driven operation business, the Company will continue to focus on telecommunications, automobile, consumer, finance and other industries, strengthen the construction of core capabilities such as data capacities, model capacities, business scenario capacities, etc. At the same time, the Company will deepen collaborative innovation in the fields of Al and big data with strategic partners such as Volcano Engine, Lingyang and other leading Internet companies and operators, give full play to the comprehensive advantages of "data resource aggregation + industry scenario insights + Al", strive to become an industry leader in results-based charging commerce models.

FINANCIAL OVERVIEW

Summary

In 2024, in the face of the severe and complicated external environment and pressure challenges, the Company advanced the optimisation of business structure and the integration of resources, emphasised the high-quality of business development, strengthened cost control, and achieved the steady growth of profit under the short-term decline in scale indicators, demonstrating the boundless resilience of the Company's operations.

In 2024, despite the impact brought about by the significant reduction in costs among major customers and the Company's focus on the quality of new business development, the Company achieved operating revenue of approximately RMB6,646 million (2023: approximately RMB7,891 million), representing a year-on-year decrease of 15.8%. Among them, the revenue from the Three New business amounted to approximately RMB2,599 million (2023: approximately RMB2,899 million), representing a year-on-year decrease of 10.3%, and accounting for 39.1% of the total revenue, representing an increase of 2.4 percentage points as compared with last year.

In 2024, the Company realised gross profit of approximately RMB2,484 million (2023: approximately RMB2,975 million), representing a year-on-year decrease of 16.5%, and gross profit margin of 37.4% (2023: 37.7%), representing a year-on-year decrease of 0.3 percentage points. Profit for the year was at approximately RMB516 million (2023: approximately RMB512 million), representing a year-on-year increase of 0.7%, and net profit margin at 7.8% (2023: 6.5%), representing an increase of 1.3 percentage points as compared with last year.

In 2024, the Company realised basic earnings per share of approximately RMB0.60 (2023: approximately RMB0.58), representing a year-on-year increase of 3.4%.

In 2024, as major customers enforce strict control on project payment scale due to assessment indicators, the Company's trade and notes receivables increased significantly year-on-year and, for the first time, the net cash used in operating activities was approximately RMB104 million, while for the corresponding period of 2023, the net cash generated from operating activities was approximately RMB582 million, representing a significant year-on-year decrease of 117.8%.

Revenue

In 2024, the Company continued to advance its strategic transformation, strengthen its ability to empower industries and digital transformation through the combination of technological innovations such as AI and big data, and promote its business deployment in various application areas. However, due to the impact of corporate customers, especially operator customers, who continued to significantly reduce costs due to their own growth pressure, the revenue amounted to approximately RMB6,646 million (2023: approximately RMB7,891 million), representing a year-on-year decrease of 15.8%, among which, the revenue from the Three New business amounted to approximately RMB2,599 million (2023: approximately RMB2,899 million), decreasing by 10.3% year-on-year, which accounted for 39.1% of total revenue (2023: 36.7%).



The following table sets forth the breakdown of our revenue by business category, both in absolute amounts and as percentages of the total revenue, for the periods indicated:

>>>					
	2024	2024		2023	
	RMB'000	%	RMB'000	%	
Revenue					
Traditional business	4,046,226	60.9%	4,991,482	63.3%	
BSS	3,948,045	59.4%	4,880,853	61.9%	
Three New business	2,599,463	39.1%	2,899,138	36.7%	
Digital intelligence-driven operation	1,106,203	16.6%	1,101,602	14.0%	
Vertical industries digitisation	675,693	10.2%	965,264	12.2%	
OSS	817,567	12.3%	832,272	10.5%	
Total	6,645,689	100.0%	7,890,620	100.0%	

Traditional businesses which include BSS business, sales of third-party software and hardware, and system integration services, bear the most significant impact coming from cost reductions by operator clients. Revenue from the BSS business amounted to approximately RMB3,948 million in 2024 (2023: approximately RMB4,881 million), representing a year-on-year decrease of 19.1%, accounting for 59.4% of the total revenue (2023: 61.9%).

Benefiting from the Company's continued industry-leading 5G network intelligent product capabilities, the OSS business achieved revenue of approximately RMB818 million in 2024 (2023: approximately RMB832 million), representing a slight year-on-year decrease of 1.8%, accounting for 12.3% of the total revenue.

The digital intelligence-driven operation business continued to improve as it achieved stability and rebounded. In 2024, it achieved revenue of approximately RMB1,106 million (2023: approximately RMB1,102 million), representing a slight year-on-year increase of 0.4%, accounting for 16.6% of the total revenue. With the development of the digital economy and the rebound of the external environment, the demand for digital intelligence services will remain strong in the future.

In 2024, affected by the uncertainty of the external economic environment, the Company actively adjusted the pace of digitisation business of vertical industries, focused on quality development, explored the application of technological innovation products such as large model and 5G private network, and achieved revenue of approximately RMB676 million (2023: approximately RMB965 million), representing a year-on-year decrease of 30.0%, accounting for 10.2% of the total revenue. We will further focus on the development of in-depth cooperation on energy, transportation, government affairs, etc., maintain competitive advantages, and continue to expand our market share.

Cost of sales

In 2024, the cost of sales was approximately RMB4,162 million (2023: approximately RMB4,915 million), representing a year-on-year decrease of 15.3%, the change of which was in line with the decrease in labour costs and non-labour costs resulting from the change in the business scale.

Gross profit and gross profit margin

In 2024, our gross profit was approximately RMB2,484 million (2023: approximately RMB2,975 million), representing a year-on-year decrease of 16.5%. Our gross profit margin was 37.4% (2023: 37.7%), representing a year-on-year decrease of 0.3 percentage points. In order to adapt to the changes in the economic downward cycle, the Company continued to optimise project delivery models and efficiency, increase cost control efforts, strictly control cost and expenditures, and maintained a relatively stable profitability.

AND ANALYSIS

Selling and marketing expenses

In 2024, the Company explored the market while controlling costs. Selling and marketing expenses amounted to approximately RMB526 million (2023: approximately RMB624 million), representing a decrease of 15.7% as compared with last year, accounting for 7.9% of the total revenue (2023: 7.9%).

Administrative expenses

In 2024, the Company relied on its digital management system, which has been built over the years and continued to be refined, to continue to improve its management effectiveness, and achieved administrative expenses of approximately RMB334 million (2023: approximately RMB326 million), representing a year-on-year increase of 2.3%, accounting for 5.0% of the total revenue (2023: 4.1%), which was mainly due to an increase in one-off compensation costs caused by personnel restructuring. After excluding the effect of such factor, a downward trend was noted.

R&D expenses

The Company paid great attention to the high-end leading technologies and products and continued to maintain its R&D investment at a reasonable level so as to focus on the core self-developed products such as AI and 5G private networks to support the Company in maintaining competitiveness in fierce market competition and achieving strategic transformation. In 2024, the R&D expenses amounted to approximately RMB905 million (2023: approximately RMB1,095 million), representing a year-on-year decrease of 17.3% and accounting for 13.6% of the total revenue (2023: 13.9%).

Income tax expenses

In 2024, income tax expenses amounted to approximately RMB70 million (2023: approximately RMB126 million), representing a year-on-year decrease of 44.6%, which was mainly attributable to the withholding income tax arising from the special dividend distribution in 2023.

Profit for the year

In 2024, we achieved profit for the year of approximately RMB516 million (2023: approximately RMB512 million), representing a year-on-year increase of 0.7%, and a net profit margin of 7.8% (2023: 6.5%), representing a year-on-year increase of 1.3 percentage points, mainly as a result of the Company's coordinated cost control in conjunction with business development, and the continuous cost reduction and efficiency improvement.

Dividend

The Board has resolved to recommend a declaration of a final dividend of HK\$0.252 (equivalent to RMB0.233) per Share (2023: HK\$0.412 (equivalent to RMB0.373) per Share) and a special dividend of HK\$0.160 (equivalent to RMB0.148) per Share. On 4 December 2023, a special dividend of HK\$0.600 (equivalent to RMB0.545) per Share was declared.

Financial position

The Company's overall financial position is sound. As at 31 December 2024, our total assets were approximately RMB10,500 million (31 December 2023: approximately RMB11,285 million), representing a year-on-year decrease of 7.0%. Total liabilities were approximately RMB3,859 million (31 December 2023: approximately RMB4,685 million), representing a year-on-year decrease of 17.6%. Net current assets were approximately RMB4,177 million (31 December 2023: approximately RMB4,109 million), representing a year-on-year increase of 1.7%. Net assets were approximately RMB6,641 million (31 December 2023: approximately RMB6,600 million), representing a year-on-year increase of 0.6%.

Goodwill

As at 31 December 2024, we had goodwill of approximately RMB1,932 million (31 December 2023: approximately RMB1,932 million), arisen from the business combination which was completed in 2010. The Company engaged a professional independent valuer to conduct an impairment assessment of the goodwill at the end of 2024. During the Reporting Period, we did not identify any goodwill impairment indicators and did not record any goodwill impairment losses.



Restricted bank deposits

As at 31 December 2024, restricted bank deposits amounted to approximately RMB201 million (31 December 2023: approximately RMB173 million), representing a year-on-year increase of 16.3%, which was mainly attributable to the increase in restricted funds earmarked for projects.

Trade and notes receivables

Our trade and notes receivables represented the outstanding trade and notes receivables from our customers for the purchase of our products or services. As at 31 December 2024, trade and notes receivables amounted to approximately RMB2,065 million (31 December 2023: approximately RMB1,513 million), representing a year-on-year increase of 36.5%. The turnover days of trade and notes receivables were approximately 105.5 days (2023: approximately 64.5 days). The above changes were mainly due to the enforcement of strict control on project payment scale by major customers due to assessment indicators (the above figures include trade and notes receivables with China Mobile Group).

Contract assets and contract liabilities

As at 31 December 2024, contract assets amounted to approximately RMB2,932 million (31 December 2023: approximately RMB3,106 million), representing a year-on-year decrease of 5.6%, mainly due to the reduction of income scale. As at 31 December 2024, contract liabilities amounted to approximately RMB294 million (31 December 2023: approximately RMB213 million), representing a year-on-year increase of 38.3%, mainly due to the increase of prepayment for new projects (the above figures include trade contract assets and contract liabilities with China Mobile Group).

Financial assets measured at fair value through profit or loss - current

As at 31 December 2024, financial assets measured at FVTPL amounted to approximately RMB179 million (31 December 2023: approximately RMB363 million), representing a year-on-year decrease of 50.6%, which was mainly due to the redemption of part of the wealth management products in view of production and operation needs. During the Reporting Period, no single wealth management products investment accounted for more than 5% of the Company's total assets.

Inventories

As at 31 December 2024, inventories amounted to approximately RMB275 million (31 December 2023: approximately RMB102 million), representing a year-on-year increase of 170.6%. The above changes were due to the increase in the costs to fulfill a contract.

Trade and notes payables

The trade and notes payables represented outstanding trade and notes payables to hardware, software and outsourcing service providers. As at 31 December 2024, the trade and notes payables amounted to approximately RMB1,104 million (31 December 2023: approximately RMB994 million), representing a year-on-year increase of 11.1%. The turnover days of trade and notes payables are approximately 92.0 days (2023: approximately 56.3 days). The above figures were mainly subject to normal changes in line with business development during the credit period.

Borrowings

As at 31 December 2024, the Group had no bank borrowings (31 December 2023: nil). The gearing ratio¹ was nil (31 December 2023: nil).

Note 1: Gearing ratio was calculated by dividing total bank borrowings by total equity and multiplied by 100%.

Contingencies

For the Reporting Period, save as disclosed in this annual report, we did not have any plan for material external debt financing, nor were there any material outstanding debt securities, charges, mortgages, or other material similar indebtedness, leasing commitments, guarantees or other material contingent liabilities.

Cash flow and financial resources

The net cash used in operating activities in 2024 amounted to approximately RMB104 million, which was primarily attributable to the enforcement of strict control on project payment scale by major customers due to assessment indicators. During the corresponding period in 2023, the net cash generated from operating activities amounted to approximately RMB582 million, representing a significant year-on-year decrease of 117.8%.

Our net cash generated from investing activities in 2024 was approximately RMB316 million (2023: approximately RMB451 million), representing a year-on-year decrease of 30.0%, which was mainly due to the redemption of wealth management products.

Our net cash used in financing activities in 2024 was approximately RMB1,208 million (2023: approximately RMB354 million), representing a year-on-year increase of 241.5%. The increase in net cash used in financing activities was mainly due to the payment of special dividend during the Reporting Period.

Cash and cash equivalents include cash at banks and other short-term deposits. The Company's bank balance and fixed deposits are denominated in RMB, US\$ and HK\$.

Foreign exchange risk

Foreign exchange risk is the risk of loss resulting from changes in foreign currency exchange rates. Fluctuations in exchange rates between RMB and other currencies in which the Group conducts business may affect its financial position and results of operations. The foreign exchange risk facing the Group mainly comes from movements in the HKD/RMB and USD/RMB exchange rates.

As of 31 December 2024, the Group did not have any foreign currency hedging activity. However, the management of the Group monitors foreign exchange exposure regularly and will consider hedging significant foreign currency exposure should the need arise.

Funding and working capital management

Funding and liquidity are managed by the treasury department. The treasury department is responsible for the overall management and implementation of the Group's internal funding, including developing the funding management policy of the Group, preparing the annual funding plan, supervising and evaluating the execution and implementation of funding plan and taking charge of the daily funding management of the members of the Group. We also adopt an intensive funding management policy and issue the administration measures on various aspects for funding management such as account management, capital budget, fund payment as well as credit and facility grants so as to ensure fund safety and improve the performance and efficiency in funding management.

Significant investments held, acquisitions and disposals and future plans for material investments or capital assets

Save as disclosed in this annual report, the Group had no significant investments held or material acquisitions and disposals of subsidiaries, associates and joint ventures in 2024, and did not approve any other material investments or capital asset purchases.



PROFILES OF DIRECTORS AND SENIOR MANAGEMENT



Dr. TIAN Suning (田溯寧) Executive Director

Aged 62, co-founded the Group in 1994, is the chairman and an executive Director of the Company. Dr. TIAN has over 24 years of experience in the business of software products, provision of IT services and software solutions, and is primarily responsible for the overall strategic planning and business direction of the Group.

Dr. TIAN is the de facto controller of AsiaInfo Security Technology Co., Ltd. (亞信安全科技股份有限公司), a substantial Shareholder, the shares of which are listed on the Shanghai Stock Exchange (stock code: 688225). Dr. TIAN served in various positions in China Netcom Group Corporation (Hong Kong) Limited. He served as the chief executive officer from 1999 to May 2006, as a director from August 2000 to July 2007 and as the vice chairman from April 2005 to July 2007. Dr. TIAN has been the founder and chairman of a private equity fund, China Broadband Capital Partners, L.P. since July 2006. Dr. TIAN was an independent nonexecutive director of Lenovo Group Limited (listed on the Stock Exchange) from August 2007 to July 2019. Dr. TIAN was an independent non-executive director of China Minsheng Banking Corp., Ltd. (中國民生銀行股份 有限公司) (listed on the Shanghai Stock Exchange and the Stock Exchange) from June 2018 to October 2020. He was an independent director of Shanghai Pudong Development Bank Co., Ltd. (listed on the Shanghai Stock Exchange) from June 2016 to March 2018. He was also an independent non-executive director of

Taikang Life Insurance Company Ltd. from July 2008 to July 2015. He was a non-executive director of Huayi Tencent Entertainment Company Limited (currently known as Hony Media Group) (listed on the Stock Exchange) from January 2008 to February 2016, and served as an independent non-executive director of MasterCard Incorporated (listed on the New York Stock Exchange) from March 2006 to June 2016 and a deputy chairman and a non-executive director of PCCW Limited (listed on the Stock Exchange) from April 2005 to July 2007.

Dr. TIAN currently serves as the director of the China Entrepreneur Club, and the vice chairman of the Internet Society of China, and Dr. TIAN was awarded the New Century Talents — National Candidates (新世紀百千萬人才國家級人選) issued by Ministry of Human Resources and Social Security of the PRC in 2004, and he was honoured as the Distinguished Person of China's Software Industry in 40 Years (中國軟件產業40年功勳人物) at the third China International Software Development Conference (中國國際軟件發展大會) in 2024

Dr. TIAN obtained his Ph.D. degree in natural resource management from Texas Tech University in December 1993 and a Master of Ecology from Chinese Academy of Sciences in July 1988.



PROFILES OF DIRECTORS AND SENIOR MANAGEMENT





Mr. GAO Nianshu (高念書) Executive Director

Aged 61, was appointed as a Director in August 2017. Mr. GAO joined the Group in July 2016 as the Chief Executive Officer of the Company, who is primarily responsible for the overall business operations and management of the Group. Mr. GAO is also a member of our senior management.

Mr. GAO has over 24 years of working experience as senior management in large telecommunications companies. He served as a non-executive director of Phoenix Media Investment (Holdings) Limited (listed on the Stock Exchange) between September 2006 and August 2016. Mr. GAO served as the general manager of both the data department and the market operations department of China Mobile Communications Corporation (中國移動通信集團公司) between September 2005 and July 2016. He served as the vice general manager of the billing business center and the market operations department, the general manager of the billing business center and the general manager assistant of Beijing Mobile Communication Company Limited (北京移動通信有限責任公司) between June 2002 and September 2005. Mr. GAO also served as a nonexecutive director of True Corporation Public Company Limited (listed on the Stock Exchange of Thailand) between 2014 and 2016.

Mr. GAO was presented with the award "Outstanding Entrepreneur in China's Electronic Information Industry (中國電子信息行業卓越企業家)" issued by China Information Technology Industry Federation (中國電子信

息行業聯合會) in January 2018. In January 2018 and January 2020, Mr. GAO received the "2017 Outstanding Entrepreneur in China's Software Industry (2017年中國 軟件行業優秀企業家)" and "2020 Outstanding Entrepreneur in China's Software Industry (2020年中國 軟件行業卓越優秀企業家)" awards from China Software Industry Association (中國軟件行業協會), respectively. In the 2017 Information and Communication Technology ("ICT") Leaderboard & Excellence Program Award Ceremony (2017 ICT龍虎榜&優秀方案頒獎典禮) held by Communication World Omnimedia (通信世界全媒體) in December 2017, Mr. GAO was presented with the award of "2017 Top Ten ICT Influencers" (2017年ICT+ 大影響人物). Mr. GAO has been honoured as the "China Software Industry Awardee" (中國軟件行業領獎人物) several times at the China International Digital and Software Services Fair (中國國際數字和軟件服務交易會) in 2019, 2021 and 2023, respectively, and was awarded the "BEST CEO in China" in the annual poll of "ASIA'S BEST COMPANIES" organised by FinanceAsia in 2022.

Mr. GAO was awarded the qualification as a senior engineer from the Chinese Academy of Sciences in 1996. Mr. GAO obtained a Bachelor's degree in Science of Computing major from the Department of Mathematics in the Jilin University in July 1986, a Master's Degree in Engineering from the Institute of Computing Technology, Chinese Academy of Sciences in August 1994 and an executive Master of Business Administration degree from Peking University in June 2005.



PROFILES OF DIRECTORS AND SENIOR MANAGEMENT



Mr. KWOK Bernard Chuen Wah (郭尊華)

Executive Director

Aged 68, was appointed as an executive Director on 8 November 2024 and has extensive experience in IT products and global management.

Mr. KWOK served as an independent director of Whirlpool (China) Co., Ltd., the shares of which are listed on the Shanghai Stock Exchange (stock code: 600983) from May 2021 to May 2022. Mr. KWOK was a partner of Sequoia Capital from May 2021 to November 2022. From December 2015 to February 2021, he was the global vice president of VMware. Prior to joining VMware, Mr. KWOK served as the global vice president, the president of the Asia Pacific Region and Japan of

Symantec (currently known as Gen Digital Inc.), the president and chief executive officer of Fujitsu China Holdings Co., the president of the Greater China Region of EMC Corporation (currently known as Dell EMC), and various senior management positions of 3Com Corporation, Nortel Networks and Alcatel, respectively.

Mr. KWOK graduated from the University of Nevada, Reno in the United States in 1982 with a bachelor's degree in electrical engineering and further obtained a master's degree in business administration from the University of Nevada, Reno in the United States in 1984.



Mr. DING Jian (丁健)

Non-executive Director

Aged 60, is a non-executive Director, was appointed as an executive Director in June 2018 and re-designated as a non-executive Director on 28 December 2023. Mr. DING joined the Group in January 2014. Mr. DING has over 19 years of experience in investment in telecommunications, media and technology industries and is primarily responsible for participating in formulation of business plans, strategies and major decisions of the Group.

Mr. DING served as the chairman of the board of AsiaInfo-Linkage, Inc. between April 2003 and July 2010, and has also served as a co-chairman since July 2010. Mr. DING is currently a managing director and general

partner of GSR Ventures, a venture capital fund, a role in which he has served since June 2005. Mr. DING has been serving as an independent non-executive director of Baidu, Inc. (百度公司) (listed on both the Stock Exchange and NASDAQ Inc.) since August 2005. Mr. DING served as an independent director of Huayi Brothers Media Corporation (listed on the Shenzhen Stock Exchange) from March 2011 to August 2017.

Mr. DING obtained a Master of Library Science from the University of California, Los Angeles in September 1990. And Mr. DING also obtained a bachelor degree of chemistry from Peking University in Beijing, China.

PROFILES OF DIRECTORS AND SENIOR MANAGEMENT



Mr. HE Zheng (何政) Non-executive Directo.

Aged 65, was appointed as a non-executive Director on 8 November 2024 and has extensive experience in IT products and senior management.

Mr. HE is currently the chairman of the board of Directors of Asiainfo Security Technology Co., Ltd., a substantial Shareholder, the shares of which are listed on the Shanghai Stock Exchange (stock code: 688225). From 2014 to September 2020, Mr. HE was the chairman of the board of Directors of AsiaInfo Security Technologies Co., Ltd. (亞信安全科技有限公司) (currently known as Asiainfo Security Technology Co., Ltd. (亞信安全科技的限公司)). Mr. HE has served in the NSD 56th Research Institute of the People's Liberation Army

and PLA Information Engineering University. He also served as the president of Fuzhou Development Zone Ruidi Software Engineering Co., Ltd. (福州開發區瑞迪軟件工程有限公司), the president of Beijing Yada Communications Network Co., Ltd. (北京亞大通訊網路有限責任公司) and the senior vice president of Global Data Solutions Co., Ltd., a subsidiary of a variable interest entity of GDS Holdings Limited, the shares of which are listed on both the Stock Exchange and NASDAQ Inc.

Mr. HE obtained a bachelor's degree in computer science from University of Science and Technology of China in 1983.



Mr. E Lixin

Non-executive Director

Aged 59, has served as the chief financial officer of China Broadband Capital (a fund founded by Dr. TIAN Suning, the substantial Shareholder, Chairman and executive Director) since 2008. Mr. E has over 30 years of extensive experience in financial work, covering a wide range of areas including auditing, corporate accounting and financial operations, tax compliance and planning, corporate internal control, financial restructuring and capital operations. Prior to joining China Broadband Capital, Mr. E held key financial positions in a number of companies and institutions. Mr. E has worked as an auditor at Deloitte & Touche Hong Kong, a senior manager at China International Capital

Corporation Limited, the finance director at China Network Communications Corporation and the joint company secretary at China Netcom Communications Group Corporation, and the chief financial officer at Palm Springs Holdings.

Mr. E obtained his bachelor's degree from the Renmin University of China in 1989, majoring in international finance. In 2005, he obtained a Master of Business Administration degree from China Europe International Business School. Mr. E is currently a fellow of the Association of Chartered Certified Accountants (FCCA).





Mr. YANG Lin (楊林) Non-executive Director

Aged 53, was appointed as a non-executive Director on 2 September 2020. Mr. YANG is a senior engineer. Mr. YANG currently serves as the deputy general manager of the government and enterprise division in the Xiong'an office of China Mobile Communications Group Co., Ltd. He joined the China Mobile Communications Corporation in June 1999. Mr. YANG has extensive experience in engineering construction

management, supply chain management and DICT project management. Mr. YANG obtained his Bachelor's degree in Communications Engineering from the Beijing University of Posts and Telecommunications in 1994 and subsequently obtained a Master's degree in Business Administration from the China Europe International Business School in 2003.



Ms. LIU Hong (劉虹) Non-executive Director

Aged 52, was appointed as a non-executive Director on 2 September 2020 and currently serves as a director and deputy general manager of China Mobile Information Technology Co., Ltd. From September 2010 to January 2018, Ms. LIU held the position of deputy general manager of the business support system department of China Mobile Communications Corporation. From June 2006 to September 2010, she served as the manager of the planning and construction division in the business support system department of China Mobile Group Corporation. Before that, Ms. LIU worked as a manager in the support office of China Mobile Group Corporation's billing business center from February 2002 to June 2006, and

also respectively held the position of deputy director of the account clearing center, billing clearing center and the Beijing billing business center of China Mobile Group Corporation from January 2000 to February 2002. From August 1996 to January 2000, Ms. LIU successively worked in the billing center of the Mobile Communications Bureau of the Ministry of Posts and Telecommunications and the account clearing center of China Mobile Corporation (under preparation). Ms. LIU obtained her Bachelor's degree in Computer Mathematics and Application Software from the Beijing University of Technology in 1996, and subsequently obtained a Master's degree in Business Administration from Peking University in 2006.



Dr. ZHANG Ya-Qin (張亞勤)

Independent non-executive Director

Aged 59, was appointed as an independent non-executive Director on 19 December 2018. Dr. ZHANG is the chair professor of Al Science at Tsinghua University and the director of the Institute for Al Industry Research (AIR) at Tsinghua University. He served as the president of Baidu, Inc. (百度公司) (listed on NASDAQ) from September 2014 to October 2019. Prior to serving as the president in Baidu, Dr. ZHANG worked at Microsoft Corporation (listed on NASDAQ Inc.) for 16 years, where he served as the senior corporate vice president, the chairman of Microsoft Asia-Pacific Research & Development Group, the managing director and chief scientist of Microsoft Research Asia, and corporate vice president of Microsoft and the chairman of Microsoft China successively.

Dr. ZHANG is a world-class scientist and entrepreneur in the field of digital video and Artificial Intelligence. He has more than 60 US patents, and also published more than 500 papers and 11 monographs. He is a member of the Artificial Intelligence Committee at the World Economic Forum in Davos, a member of the Steering Committee for Future Transportation, and chairman of the Apollo Alliance, the world's largest open platform for autonomous driving technology. He is also a corporate board director of The United Nations Development Programme (UNDP). Dr. ZHANG is a member of the Chinese Academy of Engineering (foreign nationality), a member of the American Academy of Arts and

Sciences, and the Australian National Academy of Engineering (foreign nationality). He is also a fellow of the National Academy of Inventors (NAI), a member of the Eurasian Academy of Sciences and a fellow of the Chinese Association for Artificial Intelligence. He was awarded IEEE Fellow in 1997 at the age of 31, being the youngest scientist in history to receive this honour, and received the IEEE Technology Pioneer Award in 2004. He serves as a school manager, honorary or visiting professor at more than a dozen of the world's leading universities.

Dr. ZHANG served as a non-executive director in Fortescue Metals Group Ltd. (listed on the Australian Stock Exchange) and currently serves as a non-executive director in WPP PLC (listed on the London Stock Exchange) as well as Chinasoft International Limited (listed on the Stock Exchange) and an independent non-executive director of Horizon Robotics (listed on the Stock Exchange).

Dr. ZHANG obtained his Bachelor's degree in Radio Electronics and Master's degree in Telecommunication and Electrical Systems from the University of Science and Technology of China (中國科技大學) in July 1983 and January 1986, respectively. In February 1990, Dr. ZHANG obtained his Ph.D. degree in Electrical Engineering from The George Washington University, Washington D.C.





Mr. GE Ming (葛明) Independent non-executive Director

Aged 74, was appointed as an independent non-executive Director on 19 December 2018. Mr. GE has extensive experience in the field of auditing and advisory services and has assisted in the listing of various PRC companies on the Stock Exchange.

Mr. GE is an independent non-executive director of China Tourism Group Duty Free Corporation Limited (listed on the Shanghai Stock Exchange and the Stock Exchange) and an independent director of ADAMA Ltd. (listed on the Shenzhen Stock Exchange). He served as an independent non-executive director of Amber Hill Financial Holdings Limited (currently known as International Genius Company) (listed on the Stock Exchange) from May 2017 to December 2018. Mr. GE has been an independent director of Focus Media Information Technology Co., Ltd. (分眾傳媒信息技術股 份有限公司) (listed on the Shenzhen Stock Exchange) from January 2016 to November 2021. Mr. GE was an independent non-executive director of Ping An Insurance (Group) Company of China, Ltd. (listed on the Stock Exchange) from June 2015 to August 2021.

Mr. GE has over 31 years of working experience in the field of auditing with comprehensive risk management knowledge and experience. From July 1992 to July 1995, Mr. GE served as a deputy general manager at Ernst & Young Hua Ming; from July 1995 to August

2012, Mr. GE served as the chairman at Ernst & Young Hua Ming; from August 2012 to September 2014, Mr. GE served as a partner of the management committee at Ernst & Young Hua Ming LLP and subsequently from September 2014 to January 2016, Mr. GE served as a senior consultant at Ernst & Young Hua Ming LLP. Mr. GE has been a certified public accountant of the Chinese Institute of Certified Public Accountants since October 1983, and is also a senior accountant as certified by the Ministry of Finance of the PRC. Mr. GE is a vice president of the Mergers & Acquisitions Association of All-China Federation of Industry and Commerce (全國工商聯併購公會), an overseas member of the Society of Chinese Accountants and Auditors (香港華人會計師公會) and a member of the Hong Kong Chinese Enterprises Association (香港中國企業協會). Mr. GE's risk management experience accumulated in audit work has also had a profound impact on the Group's corporate governance standards. The Group established a regular reporting and solving system in terms of internal control and risk management, which is directed by and accountable to the Audit Committee. Mr. GE is the chairman of the Audit Committee.

Mr. GE obtained his Master's degree in Western Accounting from the Research Institute for Fiscal Science, Ministry of Finance of the PRC in July 1982.



Ms. TAO Ping (陶萍) Independent non-executive Director

Aged 67, was appointed as an independent non-executive Director on 2 September 2020. Ms. TAO has been engaged in the telecommunications industry for more than 39 years and has accumulated rich management experience in provincial and group companies of the telecommunications industry. Ms. TAO served successively as the deputy general manager and the general manager in the Anhui branch office of China Telecom from June 2002 to February 2011. During that time, China Telecom's informatisation level was maintained at a leading position within the industry. In 2007, Ms. TAO was awarded the "Outstanding Informatisation Leader Award" by the National Informatisation Evaluation Center and in 2010, she was

also awarded the honorary title of "National Model Worker". From March 2011 to November 2017, Ms. TAO served as the general manager and senior consultant of the strategic department of the China Telecom Group; and from July 2012 to December 2017, she also served as an employee director of the board of directors of the China Telecom Group. Ms. TAO obtained a Bachelor's degree in Engineering from the Nanjing University of Posts and Telecommunications (formerly known as the Nanjing Institute of Posts and Telecommunications) in 1982. She subsequently obtained a Master's degree in Business Administration from the Australian National University in 2004.



Dr. WANG Lei (王鐳)

Independent non-executive Director

Aged 67, a professorate senior engineer, was appointed as an independent non-executive Director on 8 November 2024. Dr. WANG has extensive experience in senior management in the telecommunications industry.

Dr. WANG began working in the industry since April 1975 and held managerial positions at the Mobile Communications Bureau of Hebei Province (河北省移動通信局) and Hebei Mobile Communications Company (河北移動通信公司), and has served as the general manager of the network department of China Mobile Communications Corporation, the general manager of China Mobile Communications Group Heilongjiang Co., Limited, the general manager of the planning and construction department of China Mobile

Communications Corporation, as well as the chairman of the cloud data professional committee of the China Association of Communication Enterprises, respectively.

Dr. WANG obtained a bachelor's degree from Beijing School of Posts and Communication (北郵信息學院) (currently known as Beijing University of Posts and Telecommunications) in July 1982, a master's degree in international management from The Australian National University in September 2001, and a doctorate in business administration from the Rennes Business School in France in 2009, respectively. Dr. WANG received a special government allowance of the State Council in 2004.





Ms. HUANG Ying (黃纓) Senior Vice President and the Chief Financial Officer

Aged 56, has been a senior vice president and the chief financial officer of the Group since April 2017.

Ms. HUANG joined the Group in April 2017 and is primarily responsible for the finance and tax management, business operation management, audit, legal, compliance and capital management of the Group. Ms. HUANG has over 24 years of working experience in financial management in the telecommunications industry, and has over 14 years of experience in senior management roles. Prior to joining the Group, Ms. HUANG successively served as the general finance department manager, the deputy general manager and other positions of the finance department of China Mobile Communications Corporation (中國移動通信集團公司) from July 2002 to

March 2017. She successively served as a principal staff of the finance department at the general post office of the Ministry of Posts and Telecommunications and a deputy director at the corporate finance office of the planning and finance department of the State Post Bureau of the PRC and other positions from May 1995 to June 2002.

In June 1990, Ms. HUANG obtained a Bachelor's degree in Economics from the Beijing University of Posts and Telecommunications, where she subsequently also obtained a Master's degree in Economics in April 1995. She obtained a Master of Business Administration degree from the University of Wisconsin, the US in May 2006.





Mr. CHEN Wu (陳武)

Aged 57, joined AsiaInfo Technologies in April 2011 and has served as the senior vice president of AsiaInfo Technologies since February 2015, who is responsible for public and government affairs management.

Mr. CHEN has over 22 years of working experience in business development and dealing with government affairs, and has over 17 years of experience in senior management roles.

Prior to joining AsiaInfo Technologies, Mr. CHEN successively served as the general manager of the international department of Beijing Honglian 95 Information Industries Company Limited (北京鴻聯九五信 息產業有限公司), deputy general manager of Mobile Navi (Beijing) Co., Ltd. (北京移動納維信息科技服務有限公司) and director of telecommunications division of Cisco Systems (China) Networking Technology Co., Ltd. (思科 系統(中國)網絡技術有限公司), etc.

Mr. CHEN is currently a member of the 11th Committee of the Chinese People's Political Consultative Conference of the Beijing Haidian District, an executive member of the 11th Committee of the Federation of Industry and Commerce of the Haidian District, a vice chairman of the China Industrial Internet Industry Alliance, and an executive director of Beijing Software and Information Service Industry Association.

Mr. CHEN obtained a Bachelor's degree in Japanese literature from Tianjin Foreign Studies University in July 1989, and graduated from the Nanyang Technological University, Singapore in June 2007 with a Master's degree in Business Administration.



Mr. LIANG Bin (梁斌) Senior Vice President

Aged 54, joined the Group in August 2002 and has been a senior vice president and the general manager of the supporting business division for China Mobile of the Group since January 2017. Mr. LIANG is primarily responsible for the overall operations management of the supporting business division for China Mobile.

Mr. LIANG has over 32 years of experience in the IT and telecommunications industry, and has over 23 years of experience in middle and senior management roles. He served as the general manager of the supporting business division for China Mobile under the Group, the president of the business division for China Telecom, the chairman and the president of the cloud information

division, the vice president of the China Unicom division, the deputy general manager of the cable division and the general manager of the wireless division of the Group from August 2002 to December 2021. He also served as the R&D manager of Jiangsu Hongtu High Technology Co., Ltd. (江蘇宏圖高科技股份有限公司) and UTStarcom Holdings Corp. from September 1998 to September 2002.

Mr. LIANG graduated from Nanjing University of Posts and Telecommunications (formerly known as Nanjing College of Posts and Telecommunications) with a major in Communications Engineering in July 1991.





Dr. OUYANG Ye, IEEE Fellow (歐陽曄)

Senior Vice President and the Chief Technology Officer

Aged 43, was appointed as the chief technology officer and a senior vice president of the Group in July 2018, and also the chairman of the technology committee and the head of PRD (product R&D center) of the Group, and is primarily responsible for the technological strategies, research, development and innovation of the Group.

Dr. OUYANG Ye has extensive experience in R&D and large team management in the ICT field. His research area focuses on R&D innovation and commercialisation in the interdisciplinary fields of mobile communications, data science and AI. Prior to joining AsiaInfo Technologies, Dr. OUYANG Ye was the manager of Communications Artificial Intelligence Systems Division of Verizon, the largest mobile communications operator in the US and Verizon Fellow. In November 2022, Dr. OUYANG Ye was elected as an IEEE Fellow for his leadership in network intelligence and self-organising cellular networks. Dr. OUYANG Ye is also one of the youngest IEEE Fellows in the intersection of network intelligence, communication and artificial intelligence.

Dr. OUYANG Ye has won a number of honours and awards in industry and academia. Recent awards include the 2017 Asian American Engineer of the Year, 2023 Forbes Top 100 Most Influential Chinese Selection Award, the 2019 TMForum Future Digital Leader Award in Telecommunications Award, the 2021 US National Diversified Technology Leadership Award, the First Prize of 2022 Technology Progress Award of China Computer Federation (CCF), First Prize of CCA Excellence Awards 2023, the Second Prize of 2023

Technology Progress Award of China Computer Federation (CCF), the 2021 Wu Wenjun Science and Technology Progress Award, the Second Prize of 2023 Beijing Science Technology Progress, the 2020 China Artificial Intelligence Business Leadership Award, the 2017 IEEE International Big Data Conference Best Paper Award, 2017 US Telecom Industry Innovation Award and Best OSS/BSS Product Award, 2017 Best North American Operator Big Data System Award, 2016 US Telecom Industry Innovation Award, 2015 IEEE Wireless Communication Annual Conference "Wireless Communication Interdisciplinary Contribution Award", Office of Science and Technology Policy Research Fund. Dr. OUYANG Ye has served as the chairman in many international standards organisations and academic organisations, including IEEE, ETSI and other working groups and conferences, chairman of Artificial Intelligence Committee for the Beijing Software Association, director of Tsinghua University AsiaInfo 6G Network and Intelligence Joint Research Center, outstanding visiting professor of Tsinghua University, and member of the school affairs committee at Stevens Institute of Technology in the US, etc.

Dr. OUYANG Ye authored over 60 academic papers, over 160 patents, over 180 international standards, and 13 books. Dr. OUYANG Ye obtained a Bachelor degree from the Southeast University in China, a Master's Degree in Columbia University and a Master's Degree from Tufts University in the US and a Ph.D. from the Stevens Institute of Technology.

The Board is pleased to present its report together with the audited consolidated financial statements of the Group for the Reporting Period.

PRINCIPAL ACTIVITY

The principal activity of the Group is the provision of software products, solutions, consulting and related services.

MAJOR SUBSIDIARIES

A list of our major subsidiaries together with the particulars of the place of incorporation/establishment, as well as their issued share capital/registered capital and their principal activities are set out in note 36 to the consolidated financial statements

RESULTS

The results of the Group for the Reporting Period are set out in the consolidated statement of profit or loss and other comprehensive income of this annual report.

DIVIDEND POLICY

The Company may declare and pay dividends by way of cash or by other means that we consider appropriate in the future. The distribution of dividends will be determined by the Board at its discretion. Whether the Company would declare or pay any dividends in the future and the amount of such dividends is subject to a number of factors, including the Group's results of operations, cash flows, financial condition, amount of cash dividends paid to the Company by our subsidiaries, requirements under the relevant accounting standards, future development needs and other factors that the Directors may consider relevant.

By taking into consideration of the aforesaid factors properly, we determine a dividend payout ratio of not less than 40% of our distributable net profits in each financial year, in accordance with the non-binding and general dividend policy adopted by the Company. In addition, our dividend policy will also be subject to the Articles of Association, Business Companies Act of the British Virgin Islands, and any other applicable laws and regulations.

The Company's annual dividend payout ratio for each year since 2019 has not been less than 40% of the distributable net profits in each financial year.

FINAL AND SPECIAL DIVIDENDS

The Board resolved to declare the proposed final dividend of HK\$0.252 (equivalent to RMB0.233) per Share and special dividend of HK\$0.160 (equivalent to RMB0.148) per Share, amounting to a total of HK\$0.412 per Share for the Reporting Period (2023: HK\$0.412 (equivalent to RMB0.373) per Share).

On 4 December 2023, a special dividend of HK\$0.600 (equivalent to RMB0.545 per Share) was declared.

BUSINESS REVIEW

An analysis on the business performance review of the Group during the Reporting Period and the future business development of the Group is set out in the section headed "Management Discussion and Analysis" and "Chairman's Statement" of this annual report, respectively. The major risks faced by the Group is set out in the section headed "Corporate Governance Report" of this annual report. The analysis of the Group using the key financial performance indicators for the Reporting Period is set out in the section headed "Management Discussion and Analysis" of this annual report.



FINANCIAL SUMMARY

A summary of the results and assets and liabilities of the Group for the past five financial years is set out on pages 196 to 197 of this annual report. The summary does not form part of the audited consolidated financial statements.

MAJOR CUSTOMERS AND SUPPLIERS

Major customers

For the Reporting Period, the transaction amount with the Group's top five customers accounted for approximately 30.9% (2023: approximately 32.7%) of the Group's total revenue, while the transaction amount with the Group's single largest customer accounted for approximately 14.2% (2023: approximately 14.5%) of the Group's total revenue.

Major suppliers

For the Reporting Period, the transaction amount with the Group's top five suppliers accounted for approximately 17.9% (2023: approximately 14.3%) of the Group's total cost, while the transaction amount with the Group's single largest supplier accounted for approximately 4.6% (2023: approximately 4.3%) of the Group's total cost.

During the Reporting Period, save for four out of the top five major customers are associates of the China Mobile Group (a substantial Shareholder), none of the Directors, any of their close associates (as defined in the Listing Rules) or any Shareholders (who, as far as the Directors are aware, own more than 5% of the number of issued Shares) of the Group had any interests in the Group's top five customers or suppliers.

During the Reporting Period, the Company maintained good relationships with its customers and suppliers.

ENVIRONMENTAL PROTECTION

The environmental policies and performance of the Company are set out in the section headed "ESG Report" of this annual report.

The Group has complied with the applicable environmental laws and regulations where its business operations are located. The Company will review its environmental protection practices from time to time, and will consider implementing other environmental protection measures and practices in the business operations of the Group to enhance sustainability.

PROPERTY, PLANT AND EQUIPMENT

Details of the changes in the property, plant and equipment of the Group during the Reporting Period are set out in note 12 to the consolidated financial statements.

SHARE CAPITAL

Details of the movement in the share capital of the Company during the Reporting Period are set out in note 28 to the consolidated financial statements.

RESERVES AND DISTRIBUTABLE RESERVES

Details of the changes in the reserves of the Company for the Reporting Period are set out in note 37 to the audited consolidated financial statements, respectively, of which, the reserves available for distribution to Shareholders amounted to approximately RMB633 million (2023: approximately RMB1,128 million).

DIRECTORS

During the Reporting Period and up to the date of this annual report, the Directors are as follows:

Executive Directors

Dr. TIAN Suning (Chairman)

Mr. GAO Nianshu (Chief Executive Officer)

Mr. KWOK Bernard Chuen Wah (appointed as an executive Director on 8 November 2024)

Mr. XIN Yuesheng (resigned as an executive Director on 8 November 2024)

Non-executive Directors

Mr. DING Jian

Mr. HE Zheng (appointed as a non-executive Director on 8 November 2024)

Mr. YANG Lin Ms. LIU Hong

Mr. ZHANG Yichen (resigned as a non-executive Director on 29 September 2024)

Mr. CHENG Xike (resigned as a non-executive Director on 8 November 2024)

Mr. JIANG Jian (appointed as a non-executive Director on 8 November 2024 and resigned on 10 March 2025)

Mr. E Lixin (appointed as a non-executive Director on 10 March 2025)

Independent non-executive Directors

Dr. ZHANG Ya-Qin

Mr. GE Ming

Ms. TAO Ping

Dr. WANG Lei (appointed as an independent non-executive Director on 8 November 2024)

Dr. GAO Jack Qunyao (resigned as an independent non-executive Director on 8 November 2024)

Pursuant to article 14.18 of the Articles of Association, one-third of the Directors for the time being (or if their number is not three or a multiple of three, then the number nearest to, but not less than one-third) will retire from office by rotation and will be eligible for re-election and re-appointment at every annual general meeting, provided that every Director shall be subject to retirement by rotation at least once every three years. Accordingly, Mr. GAO Nianshu, Mr. DING Jian, Mr. GE Ming and Ms. TAO Ping will retire and, being eligible, have offered themselves for re-election as Directors at the AGM.

Pursuant to article 14.2 of the Articles of Association, the Board shall have the authority to appoint any person as a Director from time to time and at any time, either to fill a casual vacancy on the Board or as an addition to the existing Board. Any Director so as to be appointed to fill a casual vacancy on the Board or as an addition to the existing Board shall hold office only until the first annual general meeting of the Company after the appointment and shall then be eligible for re-election at that meeting. Accordingly, at the AGM, Mr. KWOK Bernard Chuen Wah, Mr. HE Zheng, Mr. E Lixin and Dr. WANG Lei will retire from office and being eligible, have offer themselves for re-election.

Details of the Directors being re-elected at the AGM are set out in the circular published together with this annual report. The biographical details of the Directors and senior management are set out in the section headed "Profiles of Directors and Senior Management" of this annual report.



Mr. KWOK Bernard Chuen Wah, Mr. HE Zheng, Mr. JIANG Jian and Dr. WANG Lei were all appointed to the Board on 8 November 2024 and have obtained the necessary legal advice pursuant to Rule 3.09D of the Listing Rules on 20 September 2024, 20 September 2024, 20 September 2024 and 23 September 2024, respectively. Mr. E Lixin was appointed to the Board on 10 March 2025 and has obtained the necessary legal advice pursuant to 3.09D of the Listing Rules on 17 February 2025. All of them confirmed that they understand their responsibilities as Directors.

INDEPENDENCE OF INDEPENDENT NON-EXECUTIVE DIRECTORS

Each of the independent non-executive Directors has confirmed his/her independence for the Reporting Period in accordance with Rule 3.13 of the Listing Rules. The Company is of the view that all independent non-executive Directors are independent in accordance with Rule 3.13 of the Listing Rules.

DIRECTORS' INTERESTS IN SIGNIFICANT TRANSACTIONS, ARRANGEMENTS OR CONTRACTS

For the Reporting Period and up to the date of this annual report, save as disclosed herein, none of the Directors or any entity connected with any Director had a direct or an indirect material interest in any transaction, arrangement or contract, to which the Company, any of its subsidiaries or its fellow subsidiaries is a party and is significant to the business of the Group.

MANAGEMENT CONTRACT

No contract, other than employment contracts, concerning the management and administration of all or any significant part of the Company's business, was entered into or existed during 2024.

REMUNERATION OF DIRECTORS AND SENIOR MANAGEMENT

EMPLOYEES AND REMUNERATION POLICY

During the Reporting Period, the Group had a total of 12,868 (31 December 2023: 13,577) full-time employees. The Group strives to align the remuneration level of its employees with the market, so as to maintain competitiveness. The remuneration of employees is subject to the remuneration and bonus policy of the Group, and determined in accordance with the performance of each staff. The Group also provides comprehensive benefit packages and career development opportunities to its employees, including insurance benefits, etc. Internal and external training programs are provided according to changes in the industry, technological updates and the needs of employees.

According to the Group's remuneration policy, in evaluating the amount of remuneration payable to Directors and senior management, the factors to be considered by the Remuneration Committee include the salaries paid by similar companies, tenure, commitment, responsibilities and individual performance of Directors and senior management (as the case may be), etc.

The remuneration received by Directors and senior management includes salaries, bonuses, contributions to pension schemes, long-term rewards (including share-based incentives), housing and other allowances, and benefits in kind in compliance with applicable laws, rules and regulations.

RETIREMENT AND EMPLOYEE BENEFIT SCHEMES

As required under the rules and regulations in the PRC, the Group participates in various defined contribution retirement benefit plans which are available to all relevant employees. These plans are generally funded through payments to schemes established by governments or trustee-administered funds. In addition to the contributions required to be made to the retirement plans on a certain percentage of the basic salaries of its employees, the Group has no further obligation for the actual payment of any pre-retirement or post-retirement benefits. The relevant state-managed retirement plans are responsible for the entire present obligation to retired employees.

The Group's contributions to the defined contribution plans are expensed as incurred and not reduced by contributions forfeited by those employees who leave the plans prior to vesting fully in the contributions.

In accordance with the relevant MPF laws and regulations in Hong Kong, the Company operates a MPF Scheme for all qualifying employees in Hong Kong. The assets of the MPF Scheme are held separately from those of the Company and are under the control of an independent MPF service provider. Under the rules of the MPF Scheme, each of the employer and its employees make monthly contributions to the scheme at 5% of the employees' earnings as defined under the Mandatory Provident Fund Schemes Ordinance (Chapter 485 of the Laws of Hong Kong). The monthly contributions of each of the employer and its employees are subject to a cap of HK\$1,500 and thereafter contributions are voluntary. The only obligation of the Company in respect of the MPF Scheme is to make the required contributions under the MPF Scheme and contributions to the MPF Scheme vest immediately.

During the Reporting Period, no forfeited contributions were used by the Group to reduce the existing level of contributions. Details of the retirement and employee benefit plans of the Company are set out in note 33 to the consolidated financial statements.

DIRECTORS' SERVICE CONTRACTS

No Director has entered into any service contract with the Company which is not determinable within one year without payment of compensation (other than statutory compensation). For further details of the terms of appointment of non-executive Directors, please refer to the section headed "Appointment and Re-election of Directors and Directors' Term of Office" in the Corporate Governance Report in this annual report.



DIRECTOR'S INTEREST IN COMPETING BUSINESS

Apart from the businesses of the Group, the following Director has direct or indirect interests in the following businesses, which compete or are likely to compete, directly or indirectly, with the Group's businesses:

Dr. TIAN Suning

>>>		
Name of Entity Engaging in Such Business	Equity Interest	Summary of Business
AsiaInfo Security	Directly or indirectly held approximately 51.38%	Operation of software products and services related to the network security
Nanjing AsiaInfo Rongxin Enterprise Management Center (Limited Partnership) (南京亞信雲互聯網信息科技有限公司)	Indirectly held approximately 30%	Operation of software R&D, sales, product system (platform + cooperation) and other related businesses
Beijing Youyou Tianyu System Technology Co., Ltd. (北京友友天宇系統技術有限公司)	Indirectly held approximately 26.12%	Operation of software technology development, data processing and other related businesses
Beijing Tianyun Rongchuang Software Technology Co., Ltd. (北京天雲融創軟件技術有限公司)	Indirectly held approximately 22.28%	Operation of software technology development business
Tianyun Rongchuang Data Technology (Beijing) Co., Ltd. (天雲融創數據科技 (北京) 有限公司)	Indirectly held approximately 6.06%	Operation of technology development, application software services and other related businesses

Save as disclosed above, the Directors confirm that they did not have any interest in a business, apart from the business of the Group, which competes or is likely to compete, directly or indirectly, with our business, which would require disclosure under Rule 8.10 of the Listing Rules.

INTERESTS AND SHORT POSITIONS OF THE DIRECTORS AND THE CHIEF EXECUTIVE IN THE SHARES, UNDERLYING SHARES AND DEBENTURES

As at 31 December 2024, the interests and short positions of Directors and chief executives of the Company in the shares, underlying shares and debentures of the Company or its associated corporations (within the meaning of Part XV of the SFO) which will be required to be notified to the Company and the Stock Exchange pursuant to Divisions 7 and 8 of Part XV of the SFO (including interests or short positions which they were taken or deemed to have under such provisions of the SFO) or which will be required under Section 352 of the SFO to be entered in the register referred to in that section, or which will be required under the Model Code to be notified to us and the Stock Exchange, are as follows:

>> >			Approximate percentage of shareholding
Name of Director/			interest in the
chief executive	Nature of interest	Number of Shares	Company
	(Note A)		(Note B)
Dr. TIAN Suning ¹	Beneficial owner (L)	49,244,764	5.26%
	Interest in controlled corporation (L)	1,151,111	0.12%
	Interest in controlled corporation (L)	190,016,976	20.32%
	Interest in controlled corporation (L)	39,442,000	4.22%
	Total:	279,854,851	29.92%
Mr. GAO Nianshu²	Beneficial owner (L)	20,742,257	2.22%
	Beneficiary of a trust (L)	1,600,000	0.17%
	Others (L)	3,798,656	0.41%
	Total:	26,140,913	2.80%
Dr. ZHANG Ya-Qin³	Beneficial owner (L)	112,000	0.01%
Mr. GE Ming ³	Beneficial owner (L)	112,000	0.01%
Ms. TAO Ping³	Beneficial owner (L)	112,000	0.01%



Notes:

- A. (L) Long position; (S) Short position
- B. As at 31 December 2024, a total of 935,304,312 Shares had been issued by the Company.
- (i) Dr. TIAN is the sole shareholder of Info Addition Limited which in turn is a general partner of Info Addition Capital Limited Partnership. As such, Dr. TIAN is deemed to be interested in the 1,151,111 Shares in which Info Addition Capital Limited Partnership is interested.
 - (ii) Dr. TIAN ultimately controls and beneficially owns approximately 51.38% of the equity interest in AsiaInfo Security, thus Dr. TIAN is deemed to be interested in the 190,016,976 Shares held by AsiaInfo Investment Limited, which is ultimately controlled and beneficially owned by AsiaInfo Security. For details of AsiaInfo Security's shareholding in the Company, please refer to note 4 in the section headed "Substantial Shareholders' Interests and Short Positions in Shares and Underlying Shares".
 - (iii) PacificInfo Limited is wholly owned by Dr. TIAN and therefore Dr. TIAN is deemed to be interested in the 39,442,000 Shares in which PacificInfo Limited is interested.
- These interests comprise (i) 20,742,257 Shares; (ii) 3,798,656 underlying Shares in respect of the outstanding share options granted to Mr. GAO under the Pre-IPO Share Option Scheme held by the custodian, Noble (Nominees) Limited; and (iii) 1,600,000 Shares granted to Mr. GAO under the 2020 Share Award Scheme held by AsiaInfo SAS Management Trust.
- The Company granted 112,000 share options to the independent non-executive Directors, namely, Dr. ZHANG, Mr. GE and Ms. TAO, under the 2019 Share Option Scheme, respectively, details of which are set out in the announcements of the Company dated 16 June 2020 and 25 March 2021 and the section headed "2019 Share Option Scheme" under the "Share Schemes" section of this annual report, respectively.

Save as disclosed above, none of the Directors nor chief executives of the Company had any interests or short positions in the shares, underlying shares or debentures of the Company or its associated corporations (within the meaning of Part XV of the SFO) which would be required to be notified to the Company and the Stock Exchange; or which would be required to be registered in the register to be kept pursuant to Section 352 of the SFO, or otherwise notified to the Company and the Stock Exchange pursuant to the Model Code.

DIRECTORS' RIGHTS TO ACQUIRE SHARES OR DEBENTURES

Save as disclosed in this annual report, for the Reporting Period, at no time did the Company or any of its subsidiaries enter into any arrangement that would enable the Directors to acquire benefits by means of acquisition of shares in, or debentures of, the Company or any other body corporate, and none of the Directors or any of their respective spouses or children under the age of 18 were granted any right to subscribe for the shares in, or debentures of, the Company or any other body corporate or had exercised any such right.

SUBSTANTIAL SHAREHOLDERS' INTERESTS AND SHORT POSITIONS IN SHARES AND UNDERLYING SHARES

As at 31 December 2024, to the best of the Directors' knowledge, the following persons have interests or short positions in the Shares or underlying Shares which would fall under the provisions of Divisions 2 and 3 of Part XV of the SFO to be disclosed to the Company, or which were recorded in the register required to be kept by the Company under Section 336 of the SFO:

>>>			
Name of Shareholders	Nature of interest (Note A)	Number of Shares	Approximate percentage of shareholding interest in the Company (Note B)
AsiaInfo Security ⁴	Beneficial owner (L)	279,854,851	29.92%
Nanjing AsiaInfo Information Security Technology Co., Ltd. ⁴	Interest in controlled corporation (L)	279,854,851	29.92%
AsiaInfo Technologies (Chengdu), Inc.4	Interest in controlled corporation (L)	279,854,851	29.92%
Tianjin AsiaInfo Jin'an Technologies Co., Ltd. ⁴	Interest in controlled corporation (L)	279,854,851	29.92%
Tianjin AsiaInfo Jinxin Consulting Partnership (Limited Partnership) ⁴	Interest in controlled corporation (L)	279,854,851	29.92%
Tianjin Kehai Investment Development Co., Ltd. ⁴	Interest in controlled corporation (L)	279,854,851	29.92%
Tianjin Jinnan Urban Construction Investment Co., Ltd. ⁴	Interest in controlled corporation (L)	279,854,851	29.92%
Tianjin Jinnan State-owned Capital Investment and Operation Group Co., Ltd. ⁴	Interest in controlled corporation (L)	279,854,851	29.92%
Tianjin AsiaInfo Xinning Technology Co., Ltd. ⁴	Interest in controlled corporation (L)	279,854,851	29.92%
AsiaInfo Investment Limited ⁴	Interest in controlled corporation (L)	279,854,851	29.92%

Notes:

- A. (L) Long position; (S) Short position
- B. As at 31 December 2024, a total of 935,304,312 Shares had been issued by the Company.
- Asiainfo Security (as the sole shareholder of Nanjing AsiaInfo Information Security Technology Co., Ltd.), Nanjing Yaxin Information Security Technology Co., Ltd. (as the sole shareholder of AsiaInfo Technology (Chengdu) Co., Inc.), AsiaInfo Technology (Chengdu) Co., Inc. (as a sole shareholder of Tianjin AsiaInfo Jin'an Technologies Co., Ltd.), Tianjin AsiaInfo Jin'an Technologies Co., Ltd. (as the general partner of Tianjin AsiaInfo Jin'xin Consulting Partnership (Limited Partnership)), Tianjin Kehai Investment Development Co., Ltd. (as the general partner of Tianjin AsiaInfo Jin'xin Consulting Partnership (Limited Partnership), Tianjin AsiaInfo Jin'xin Consulting Partnership (Limited Partnership) (the controlling shareholder of Tianjin AsiaInfo Xinning Technology Co., Ltd.) and Tianjin AsiaInfo Xinning Technology Co., Ltd. (as the sole shareholder of AsiaInfo Investment Limited) is respectively deemed or taken to be interested in all the Shares which are beneficially owned by AsiaInfo Investment Limited for the purpose of Part XV of the SFO.

Tianjin Kehai Investment Development Co., Ltd. is wholly owned by Tianjin Jinnan Urban Construction Investment Co., Ltd. which in turn is owned as to 90.08% by Tianjin Jinnan State-owned Capital Investment and Operation Group Co., Ltd.

Pursuant to the Voting Rights Entrustment Agreement entered into between Dr. TIAN, Info Addition Capital Limited Partnership, PacificInfo Limited and CBC Partners II L.P. (collectively the "Voting Rights Entrusting Shareholders") and AsiaInfo Security on 16 January 2024, the Voting Rights Entrusting Shareholders have agreed to entrust the voting rights enjoyed as shareholders of all the shares held by them to AsiaInfo Security, and AsiaInfo Security may assign all or any part of the benefit of, or its rights or benefits and transfer its obligations under the Voting Rights Entrustment Agreement to the AsiaInfo Security's successor in title. Therefore, Dr. TIAN and his controlled entities will hold and be entitled to exercise the voting rights of an aggregate of 279,854,851 Shares.



DIRECTORS' REPORT

Name of Shareholders	Nature of interest (Note A)	Number of Shares	Approximate percentage of shareholding interest in the Company (Note B)
	5 (1)		40.400/
China Mobile International Holdings Limited ⁵	Beneficial owner (L)	182,259,893	19.49%
China Mobile Limited ⁵	Interest in controlled corporation (L)	182,259,893	19.49%
China Mobile Hong Kong (BVI) Limited⁵	Interest in controlled corporation (L)	182,259,893	19.49%
China Mobile (Hong Kong) Group Limited ⁵	Interest in controlled corporation (L)	182,259,893	19.49%
China Mobile Communications Group Co., Ltd. ⁵	Interest in controlled corporation (L)	182,259,893	19.49%
Ocean Voice Investment Holding Limited ⁶	Beneficial owner (L)	60,129,928	6.43%
Sino Venture Capital 1B ⁶	Interest in controlled corporation (L)	60,129,928	6.43%
Sino Venture Capital 1 VCC ⁶	Interest in controlled corporation (L)	60,129,928	6.43%
Sino Capital Management Company Ltd. ⁶	Interest in controlled corporation (L)	60,129,928	6.43%
Mr. LIAO Hsueh-Hsuan ⁶	Interest in controlled corporation (L)	60,129,928	6.43%
Sino Suisse Financial Holding Limited ⁶	Interest in controlled corporation (L)	60,129,928	6.43%
A.M.Y. (Sinosuisse) Ltd. ⁶	Interest in controlled corporation (L)	60,129,928	6.43%
Mr. LIU Chung Hsing ⁶	Interest in controlled corporation (L)	60,129,928	6.43%
Noble (Nominees) Limited ⁷	Custodian (L)	47,395,170	5.07%
The Core Trust Company Limited ⁷	Trustee (L)	47,395,170	5.07%

- China Mobile International Holdings Limited is wholly owned by China Mobile Limited, which is owned as to 72.72% by China Mobile Hong Kong (BVI) Limited. China Mobile Hong Kong (BVI) Limited is wholly owned by China Mobile (Hong Kong) Group Limited, which is wholly owned by China Mobile Communications Group Co., Ltd. Hence, each of China Mobile (Hong Kong) Group Limited, China Mobile Communications Group Co., Ltd., China Mobile Hong Kong (BVI) Limited and China Mobile Limited is deemed or taken to be interested in the Shares which are owned beneficially by the China Mobile International Holdings Limited for the purpose of Part XV of the SFO.
- The above shareholding information is based on the information received by the Company pursuant to an investigation conducted under Section 329 of the SFO, the specified date of which is 21 November 2024. Sino Venture Capital 1B (as the sole shareholder of Ocean Voice Investment Holding Limited), Sino Venture Capital 1 VCC (as the sole shareholder of Sino Venture Capital 1B), Sino Capital Management Company Limited (as the management shareholder of Sino Venture Capital 1 VCC) and Mr. LIAO Hsueh-Hsuan (holding 99% equity interest of Sino Capital Management Company Limited) are deemed or taken to be interested in all the Shares beneficially owned by Ocean Voice Investment Holding Limited for the purpose of Part XV of the SFO. In addition, Sino Suisse Financial Holding Limited (as the sole shareholder of Sino Suisee Capital Pte. Ltd. (as the sole member of the manager of Sino Venture Capital 1 VCC), A.M.Y. (Sinosuisse) Ltd. (holding 80% equity interest of Sino Suisse Financial Holding Limited) and Mr. LIU Chung Hsing (as the sole shareholder of A.M.Y. (Sinosuisse) Ltd.) are deemed or taken to be interested in all the Shares beneficially owned by Ocean Voice Investment Holding Limited.
- Noble (Nominees) Limited is wholly owned by The Core Trust Company Limited. The Core Trust Company Limited is the trustee, and Noble (Nominees) Limited is the custodian to administer the 2020 Share Award Scheme. Noble (Nominees) Limited holds the award shares granted by the Company for the benefit of eligible participants pursuant to the 2020 Share Award Scheme. Each of Noble (Nominees) Limited and The Core Trust Company Limited is deemed or taken to be interested in the Shares for the purpose of Part XV of the SFO.

SHARE SCHEMES

SHARE OPTION SCHEMES

The (i) Pre-IPO Share Option Scheme and (ii) 2019 Share Option Scheme were approved and adopted by the Shareholders on 26 June 2018 and 25 November 2019, respectively, in order to grant eligible Directors, management and employees such related share-based compensation. The Remuneration Committee will, from time to time, determine the eligibility of participants to be granted any option as an incentive pursuant to, including but not limited to, the current and expected contribution of such participant, general financial position of the Group, general business targets and future plans of the Group. The Pre-IPO Share Option Scheme and the 2019 Share Option Scheme are aimed to approve and reward eligible participants who have contributed to the Group's growth and development.

PRE-IPO SHARE OPTION SCHEME

Eligible participants under the Pre-IPO Share Option Scheme include (i) any member of the Group or executive, non-executive or independent non-executive directors of any entity of the Group who are holding an interest; (ii) any full-time or part-time employee or affiliate of any member of the Group; (iii) any member of the Group or consultants, advisors and independent contractors of any entity of the Group who are holding an interest; or (iv) a qualified former grantee.

The exercise price per Share for share options granted under the Pre-IPO Share Option Scheme is determined by the Remuneration Committee and set out in the grant letter. The exercise price must not be lower than the nominal value of the Shares involved in the relevant share options. There is no consideration to be paid by eligible participants to accept the share options. The grantee may exercise all share options on or after the vesting date of the share options (rather than before) by giving the Exercise Notice to the Company. The Exercise Notice must specify that the share options are being exercised accordingly and the number of Shares involved in the exercise of such share options. If requested by the grantee in writing, the Remuneration Committee may in its absolute discretion accept "non-cash exercise" share options. The Remuneration Committee may also direct the grantee to exercise the share options through "non-cash exercise" if considers it appropriate. Otherwise, any Exercise Notice announced must be accompanied by a full remittance of the exercise price of the Shares. Any Exercise Notice issued without the relevant remittance or confirmation is an invalid notice. Within 30 days after receiving the Exercise Notice with the full remittance of the relevant exercise price and (if applicable) the certificate of the independent financial adviser (excluding any book closure period of the Company), the Company must allot and issue the relevant number of Shares to the grantee, and issues the relevant Shares certificate to the grantee. Unless otherwise stated, vested share options may be exercised by the grantee at any time during the applicable exercise period.

The Pre-IPO Share Option Scheme has expired after 11:59 p.m. on the business day before the listing date. The Company will no longer grant share options under the Pre-IPO Share Option Scheme. The provisions of the Pre-IPO Share Option Scheme shall remain in full force and effect to the extent necessary for the grant of any share options before the expiration of validity or other circumstances that may be required under the provisions of the scheme. The total number of Shares available for issue involved in the share options granted but not yet exercised under the Pre-IPO Share Option Scheme is 71,457,288 Shares, accounting for approximately 7.6% of the total number of issued Shares as at the Latest Practicable Date.



Please refer to the Prospectus for further information of the Pre-IPO Share Option Scheme. No share options had been cancelled during the Reporting Period. Details of movements in the share options granted under the Pre-IPO Share Option Scheme during the Reporting Period are as follows:

Grantees	Date of Grant ¹	Outstanding as at 1 January 2024	Exercised during the Rep	Lapsed porting Period	Outstanding as at 31 December 2024	Exercise Price (US\$)
Director	44 0040					
Mr. GAO Nianshu	11 July 2018	800,000	_	_	800,000	1.9225
	1 August 2018	2,998,656			2,998,656	1.2725
Sub-total		3,798,656	_	_	3,798,656	
Employees in aggregate	1 August 2018	11,721,824	_	400,728	11,321,096	1.2725
	11 July 2018	22,857,688	_	729,968	22,127,720	1.9225
	1 August 2018	39,234,360	_	2,341,216	36,893,144	1.9225
Sub-total		73,813,872	_	3,471,912	70,341,960	
Total		77,612,528	_	3,471,912	74,140,616	

Note:

2019 Share Option Scheme

The purpose of the 2019 Share Option Scheme is to provide eligible participants an opportunity to acquire proprietary interests in the Company with the view to achieving the following principal objectives: (a) to motivate eligible participants to optimise their performance and efficiency for the benefit of the Group; and (b) to attract and retain eligible participants whose contributions are, will or expected to be beneficial to the Group. The 2019 Share Option Scheme shall be valid and effective for a period of 10 years from 25 November 2019.

The eligible participants of the 2019 Share Option Scheme include any director(s), employee(s) or consultant(s) of the Group (whether on an employment or contractual or honorary basis or otherwise and whether paid or unpaid) who the Remuneration Committee considers, in its sole discretion, has/have contributed or will contribute to the Group. The consultants of the Group may include: (a) any person or entity that provides research, development or other technical support to any member of the Group, i.e. senior professionals who provide consulting services for the Group with cutting-edge technical support such as 5G, big data, Al and the Internet of Things; and (b) any adviser or consultant to any area of business or business development of any member of the Group, i.e. senior professionals who provide strategic advisory or consulting services for the Group's new business, new customers and new model of business development.

¹ The validity period of all the share options is 10 years from the date of grant. As at the Latest Practicable Date, the share options were fully vested.

Pursuant to and subject to the terms of the 2019 Share Option Scheme, the Remuneration Committee shall be entitled (but shall not be bound) at any time, to grant share options to any eligible participant as the Remuneration Committee may in its absolute discretion select. Such grant shall be made to an eligible participant in such written form of a grant letter as the Remuneration Committee may from time to time determine and shall remain open for acceptance by the eligible participant concerned for a period of not less than 7 business days from the date of grant. A grant shall be deemed to have been accepted when the Company receives the duly signed grant letter from the grantee with the number of Shares in respect of which the offer is accepted and clearly stated therein together with a remittance of HK\$1.00 (or such other nominal sum in any currency as the Remuneration Committee may determine) in favour of the Company as the consideration for the grant thereof. Such remittance shall in no circumstances be refundable and shall not be deemed to be a part payment of the exercise price. Once accepted, the share option is deemed to be granted as from the date on which it was offered to the relevant eligible participant.

The maximum number of Shares which may be issued in respect of which share options may be granted under the 2019 Share Option Scheme together with the number of Shares which may be issued in respect of any options to be granted under any other share option scheme(s) shall not in aggregate exceed 10% (being 92,058,886 Shares, accounting for approximately 9.8% of the total number of issued Shares as at the Latest Practicable Date) of the total number of Shares (being 920,588,862 Shares) in issue on the date of approval of the refreshment of the 2019 Share Option Scheme Mandate Limit at the annual general meeting of the Company dated 28 May 2021 by the Shareholders. The number of Shares available for issue under the 2019 Share Option Scheme is 96,975,286 (representing approximately 10.4% of the total number of issued Shares as at the Latest Practicable Date), which includes 64,955,095 outstanding share options and 32,020,191 share options to be further granted by the Company.

As of 31 December 2024, the Company can further grant 31,398,251 share options under the 2019 Share Option Scheme (as of 31 December 2023: 46,811,821).

Each share option shall be exercisable at such times and subject to terms and conditions set out in the 2019 Share Option Scheme (in particular, the provisions relating to early termination) and such other terms and conditions as the Remuneration Committee determines, provided that the exercise period of any share option shall not exceed 10 years from the date of grant of the share option. The terms of the 2019 Share Option Scheme do not specify a minimum vesting period for which a share option must be held before the share option can be exercised, but specify that the Remuneration Committee has the power to specify the requirement as to the said minimum vesting period.

The exercise price of each share option shall be a price determined by the Remuneration Committee in its absolute discretion at the time of grant but not be less than the higher of: (i) the nominal value of a Share; (ii) the closing price of a Share as stated on the Stock Exchange's daily quotations sheet on the date of grant of such share option; and (iii) the average closing price of a Share as stated on the Stock Exchange's daily quotations sheets for the 5 business days immediately preceding the date of grant of such share option. In determining the exercise price, the Remuneration Committee will take into account, among other things, the performance of the relevant eligible participants and/or their contributions (past or future) to the Group, the then prevailing market price of the Share at the date of grant, any minimum holding period, any vesting conditions, etc.



Unless otherwise terminated by the Board or the Shareholders in a general meeting in accordance with the terms of the 2019 Share Option Scheme, the 2019 Share Option Scheme shall be valid and effective for a period of 10 years from the adoption date (being 25 November 2019), and the remaining life of the 2019 Share Option Scheme is about 4 years and 8 months. For further details of the 2019 Share Option Scheme, please refer to the circulars of the Company dated 4 November 2019 and 7 May 2021.

During the Reporting Period, the Company took into the consideration of the past performance of the eligible participants and their future possible contribution to the development of the Company when granting the share option. Details of the movements in the outstanding share options granted under the 2019 Share Option Scheme during the Reporting Period are as follows:

()>>>							
		Outstanding as at	Granted ²	Exercised	Lapsed	Outstanding as at 31 December	Exercise Price
Grantees	Date of Grant ¹	1 January 2024	duri	ing the Reporting P	eriod	2024	(HK\$)
Directors							
Dr. ZHANG Ya-Qin	16 June 2020	112,000	_	_	_	112,000	9.56
Mr. GE Ming	16 June 2020	112,000	_	_	_	112,000	9.56
Ms. TAO Ping	25 March 2021	112,000	_	_	_	112,000	12.46
Others							
Former director⁵							
Dr. GAO Jack							
Qunyao	16 June 2020	112,000	_	_	_	112,000	9.56
Employees	16 June 2020	7,812,360	_	_	1,055,600	6,756,760	9.56
	9 June 2021	11,007,888	_	_	752,976	10,254,912	12.54
	11 March 2022	13,287,900	_	_	994,872	12,293,028	13.24
	10 May 2022	3,254,477	_	_	558,582	2,695,895	13.32
	14 June 2023	16,640,000	_	_	680,000	15,960,000	11.72
	16 August 2024		18,400,000	_	_	18,400,000	5.20
Sub-total		52,002,625	18,400,000	_	4,042,030	66,360,595	-
Total		52,450,625	18,400,000	_	4,042,030	66,808,595	

Notes:

- The closing price was HK\$9.18, HK\$11.38, HK\$12.54, HK\$13.24, HK\$13.32, HK\$11.66 and HK\$5.20 per Share immediately before the
 respective dates of grant being 16 June 2020, 25 March 2021, 9 June 2021, 11 March 2022, 10 May 2022, 14 June 2023 and 16
 August 2024.
- 2. The validity period of share options is ten (10) years commencing from the date of grant, for the share options granted on 16 June 2020 and 25 March 2021, 50%, 20% and 30% of the share options granted shall be vested on the date falling on the first, second and third anniversary from the date of grant, respectively, which are exercisable upon vesting within the validity period; and for the share options granted on 9 June 2021, 11 March 2022, 10 May 2022 and 14 June 2023, 40%, 30% and 30% of the share options granted shall be vested on the date falling on the first, second and third anniversary from the date of grant, respectively, which are exercisable upon vesting within the validity period; and options granted on 16 August 2024, 20%, 20%, 30% and 30% of the share options granted will vest on the first, second, third and fourth anniversary from the date of grant, respectively, and will be exercisable during the validity period after vesting. The Company has used the Binomial Model to determine the fair value of the share options as at the date of grant, which is to be recorded in profit or loss over the vesting period.

>>>							
	Granted on 16 June 2020	Granted on 25 March 2021	Granted on 9 June 2021	Granted on 11 March 2022	Granted on 10 May 2022	Granted on 14 June 2023	Granted on 16 August 2024
Closing price as at the date							
of grant	HK\$9.05	HK\$12.46	HK\$12.54	HK\$13.24	HK\$13.20	HK\$11.72	HK\$5.20
Expected volatility	49%	49%	50%	51%	51%	52%	51%*
Risk free interest rate	0.53%	0.53%	1.12%	1.74%	1.74%	3.33%	2.63%*
Expected dividend yield	2.50%	2.50%	2.80%	3.42%	3.42%	3.40%	3.10%*
Weighted average fair value of the share options at the							
date of grant	HK\$3.51	HK\$3.51	HK\$4.86	HK\$4.97	HK\$4.97	HK\$3.91	HK\$1.85

* The expected volatility is based on the historical share price movement of comparable companies for the period of time close to the expected time to exercise. The risk free rate is based on the market yield rates of Hong Kong Sovereign bond with maturity date close to the life of options as of the valuation date. Expected dividends are based on the historical dividend distribution and dividend distribution policy of the Company. Changes in the subjective input assumptions could materially affect the fair value estimate.

In accordance with the Company's accounting policies, the fair value of share options granted is recognised as an expense during the exercise period. The accounting policy is subject to adjustment pursuant to the review of the number of options expected to be exercised. No expense is recognised for options forfeited prior to the expiration date.

Further details of determining the fair value of the share options are set out in note 32 to the consolidated financial statements.

- 3. No share options had been cancelled during the Reporting Period.
- 4. The vesting of the share options granted on 16 August 2024 pursuant to the 2019 Share Option Scheme is subject to the grantees meeting their respective performance target as determined by the Company. The Group has established a standard performance appraisal system for grantees to evaluate their performance and contribution to the Group based on factors such as its performance results. The Company will determine whether the grantee has achieved individual performance targets based on the performance assessment results of the grantee in the relevant year.
- 5. Dr. GAO Jack Qunyao was an independent non-executive Director prior to 8 November 2024.



SHARE AWARD SCHEME

2020 Share Award Scheme

On 7 January 2020, the Board adopted the 2020 Share Award Scheme, which may be funded by issuing and allotting new Shares to the trustee or by purchasing existing Shares by the trustee. However, as of the date of this annual report, all award shares granted under the 2020 Share Award Scheme relate to existing Shares only. The purposes of the 2020 Share Award Scheme are to (i) recognise the contributions and fully motivate the potential and vitality of talents of the eligible persons (being those core management personnel of the Group); and (ii) encourage the eligible persons to continue contributing to the long-term growth and development of the Group. Subject to the criteria and conditions as set out in the 2020 Share Award Scheme, any core management personnel whom the Board or the Remuneration Committee or their respective delegate(s) considers, in its sole discretion, to have contributed or will contribute to the Group is eligible to receive an award.

The maximum number of Shares underlying all grants to be made pursuant to the 2020 Share Award Scheme (excluding the award shares which have been forfeited in accordance with the 2020 Share Award Scheme) had been refreshed on 20 April 2021 and shall not exceed 46,013,946 Shares, representing 5.0% of the total number of issued Shares as at the date of refreshment (accounting for approximately 4.9% of the total number of issued Shares as at the Latest Practicable Date).

As of 31 December 2024, the Company can further grant 3,258,300 award shares under the 2020 Share Award Scheme (as of 31 December 2023: 2,360,400). As the award shares granted under the 2020 Share Award Scheme involved only the existing Shares, no new Shares will be issued by the Company as a result of the grant of the above award shares. The number of Shares available for issue in the 2020 Share Award Scheme is 3,258,300 (approximately 0.4% of the total number of issued Shares as at the Latest Practicable Date), including only 3,258,300 award shares which are still available to be further granted by the Company. The terms of the 2020 Share Award Scheme do not specify the maximum entitlement for an individual participant.

The terms of the 2020 Share Award Scheme do not specify any period for an award to be vested, but specify that the Trust Management Committee may from time to time determine such vesting criteria and conditions or periods for the award to be vested.

The terms of the 2020 Share Award Scheme do not specify any amount required to be paid on acceptance of an award nor the payment period, and also do not provide for any basis of determining the purchase price of shares awarded.

According to the 2020 Share Award Scheme, the Company may transfer to the trustee the necessary funds and instruct the trustee to acquire Shares through market transactions at the prevailing market price or through the over-the-counter markets at the price determined by the Company, so as to satisfy the awards. During the Reporting Period, the trustee has not purchased any Shares on the Stock Exchange.

Neither the selected participant nor the trustee may exercise any voting rights in respect of any unvested Shares held under the trust, and that the exercise of any voting rights of vested Shares held under the trust shall be in accordance with the voting mechanism as set out below:

- in respect of each general meeting of the Company, the Company will send a voting instruction form to each of the selected participants whose award shares are vested to solicit votes from such selected participants. The voting instruction form will be very similar to the proxy form for the relevant general meeting and will set out a general description of the resolutions proposed at the general meeting and will allow the selected participants to select whether to vote for or against each of the resolutions. The relevant corporate communication concerning matters to be proposed at such general meeting (such as Shareholders' circular and annual report) will also be made available to each of the selected participants so that the selected participants will have all relevant information for considering the relevant resolutions as if they were Shareholders. Each selected participant shall be entitled to one vote for each of the vested award share. The selected participants will be required to return the signed and completed voting instruction forms to the Trust Management Committee by the deadline stated in the voting instruction form, which deadline shall be no less than 7 days before the time for holding the relevant general meeting and the selected participants will be given at least 7 days to consider how they would like to cast their votes. In so far as the duly signed and completed voting instruction forms from the selected participants have been received by the Trust Management Committee prior to the proposed deadline, the Trust Management Committee will calculate the total of votes for and against each proposed resolution and will instruct the Trustee accordingly, and the trustee shall vote only in accordance with the instructions of the Trust Management Committee which reflect the instructions of the selected participants;
- (ii) for those selected participants who fail to return a duly signed and completed voting instruction form to the Trust Management Committee prior to the proposed deadline as set out in the voting instruction form, the Trust Management Committee will not give any instruction to the trustee so that no votes will be cast for such award shares and the trustee shall abstain from voting with respect to such award shares; and
- (iii) for the avoidance of doubt, for other Shares held by the trustee which (i) have not been granted to any selected participants or (ii) are unvested, the Trust Management Committee will not give any instruction to the trustee so that the trustee will not cast votes for those ungranted or unvested Shares and the trustee shall also abstain from voting with respect to such Shares.



The 2020 Share Award Scheme should be valid and effective for a period of 10 years from the date of adoption (being 7 January 2020) unless the Board may decide to terminate in advance. The remaining effective period for the 2020 Share Award Scheme was approximately 4 years and 10 months. Please refer to the announcements of the Company dated 8 January 2020 and 27 February 2020, respectively, for further details of the 2020 Share Award Scheme.

On 30 December 2020, 26 May 2021, 11 March 2022 and 29 June 2023, the Company respectively granted a total of 21,270,897 award shares, 15,260,449 award shares, 1,000,000 award shares and 7,400,000 award shares to eligible persons. For further details, please refer to the Company's announcements dated 30 December 2020, 26 May 2021 and 11 March 2022. The closing prices of the Share immediately before the dates of grant (i.e. 30 December 2020, 26 May 2021, 11 March 2022 and 29 June 2023) are HK\$10.78, HK\$13.12, HK\$13.24 and HK\$10.8, respectively. During the Reporting Period, no award shares were granted by the Company.

Details of the movements in the outstanding award shares granted under the 2020 Share Award Scheme during the Reporting Period are as follows:

>>>						
		Number of				Number of
		award shares				award shares
		not yet				not yet
		vested as at				vested as at
		1 January	Granted	Vested ^{2, 3}	Lapsed	31 December
Grantees	Date of Grant	2024 ¹	durin	g the Reporting	Period	2024
Director						
Mr. GAO Nianshu	26 May 2021	1,452,089	_	1,452,089	_	_
Employees	26 May 2021	2,927,145	_	2,226,045	377,100	324,000
	11 March 2022	600,000	_	300,000	_	300,000
	29 June 2023	7,400,000	_	2,338,400	520,800	4,540,800
Total		12,379,234	_	6,316,534	897,900	5,164,800

Notes:

- 1) The vesting period shall commence on the date which is one year from the date of grant (i.e. 30 December 2020, 26 May 2021, 11 March 2022 and 29 June 2023, respectively) and end on the date which is three years from the date of grant. For further details, please refer to the announcements of the Company dated 30 December 2020, 26 May 2021, 11 March 2022 and the 2023 interim report of the Company.
- 2) The weighted average closing price of the Shares immediately before the vesting date of the award shares held by Mr. GAO Nianshu and employees are approximately HK\$7.04 and HK\$7.03, respectively.
- 3) No consideration is required to be paid upon the vesting of award shares.
- 4) No award shares were cancelled during the Reporting Period.

2023 Share Award Scheme

On 4 December 2023, the Board adopted the 2023 Share Award Scheme, which is a scheme involving existing Shares and treasury Shares, but not involve the issue of new Shares. As at the date of this report, all award shares granted under the scheme relate to existing Shares only. The purposes of the 2023 Share Award Scheme are (i) to recognise the contributions and fully motivate the potential and vitality of talents of the eligible persons, being those core management personnel of the Group; and (ii) to encourage the eligible persons to continue contributing to the strategic transformation, business growth and long-term development of the Group. Subject to the criteria and conditions as set out in the 2023 Share Award Scheme, any core management personnel whom the Board or the Remuneration Committee or their respective delegate(s) considers, in its sole discretion, to have contributed or will contribute to the Group is eligible to receive an award.

If the Company uses treasury Shares as award shares, it will be treated as an issue of new Shares. The Company will obtain Shareholders' approval in general meeting to authorise the Directors to transfer the treasury Shares to the trustee in respect of the award shares granted under the 2023 Share Award Scheme, in accordance with the requirements of the Listing Rules. At the same time, the Company will apply to the Stock Exchange for the listing of, and permission to deal in, the treasury Shares to be transferred to the trustee for the award shares granted under the 2023 Share Award Scheme.

The maximum number of Shares underlying all grants to be made pursuant to the 2023 Share Award Scheme (excluding award shares which have been forfeited in accordance with the 2023 Share Award Scheme) shall not exceed 46,765,215 Shares, representing 5.0% of the total number of issued Shares as at the date of the adoption of the 2023 Share Award Scheme (accounting for approximately 5.0% of the total number of issued Shares as at the Latest Practicable Date).

As of 31 December 2024, the Company can further grant 23,085,215 award shares under the 2023 Share Award Scheme (as of 31 December 2023: 46,765,215).

The terms of the 2023 Share Award Scheme do not specify the maximum entitlement for an individual participant.

The terms of the 2023 Share Award Scheme do not specify any period for an award to be vested, but specify that the Trust Management Committee may from time to time determine such vesting criteria and conditions or periods for the award to be vested.

The terms of the 2023 Share Award Scheme do not specify any amount required to be paid on acceptance of an award nor the payment period; and also do not provide for any basis of determining the purchase price of shares awarded.

According to the 2023 Share Award Scheme, the Company may transfer to the trustee the necessary funds for the purchase of the Shares through on-market transactions at the prevailing market price or off-market purchase at the price determined by the Company; or transfer treasury Shares to the trust; or instruct the trustee to accept Shares transferred, gifted, assigned, or conveyed to the trust from any Shareholder or any party designated by the Company from time to time in such number as such Shareholder or such party designated by the Company may at their sole and absolute discretion determine, for the operation of the 2023 Share Award Scheme.



For the vested award shares held under the trust, neither the selected participant nor the trustee is permitted to exercise any voting rights for such vested award shares, unless the trustee follows the voting mechanism as set out below:

- in respect of each general meeting of the Company, the Company will send a voting instruction form to each of the (i) selected participants to solicit votes from such selected participants. The voting instruction form will be very similar to the proxy form for the relevant general meeting and will set out a general description of the resolutions proposed at the general meeting and will allow the selected participants to select whether to vote for or against each of the resolutions. The relevant corporate communication concerning matters to be proposed at such general meeting (such as Shareholders' circular and annual report) will also be made available to each of the selected participants so that the selected participants will have all relevant information for considering the relevant resolutions as if they were Shareholders. Each selected participant shall be entitled to one vote for each of the vested award shares. The selected participants will be required to return the signed and completed voting instruction forms to the Trust Management Committee by the deadline stated in the voting instruction form, which deadline shall be no less than 7 days before the time for holding the relevant general meeting and the selected participants will be given at least 7 days to consider how they would like to cast their votes. In so far as the duly signed and completed voting instruction forms from the selected participants have been received by the Trust Management Committee prior to the proposed deadline, the Trust Management Committee will calculate the total of votes for and against each proposed resolution and will instruct the trustee accordingly, and the trustee shall vote only in accordance with the instructions of the Trust Management Committee which reflect the instructions of the selected participants; and
- (ii) for those selected participants who fail to return a duly signed and completed voting instruction form to the Trust Management Committee prior to the proposed deadline as set out in the voting instruction form, the Trust Management Committee will not give any instruction to the trustee so that no votes will be cast for such award shares and the trustee shall abstain from voting with respect to such award shares.

The 2023 Share Award Scheme should be valid and effective for a period of 10 years from the date of adoption (being 4 December 2023) unless the Board may decide to terminate in advance. The remaining effective period for the 2023 Share Award Scheme was approximately 8 years and 9 months. Please refer to the announcement of the Company dated 4 December 2023 for further details of the 2023 Share Award Scheme.

The Company granted a total of 21,680,000 award shares and 2,000,000 award shares to eligible persons on 15 October 2024 and 24 October 2024, respectively. The closing prices of the Shares immediately before the dates of grant were HK\$5.05 and HK\$5.22, respectively. During the Reporting Period, the Company granted the award shares after considering the past performance of the eligible persons and their potential contribution to the development of the Company in the future.

The Company has determined the vesting conditions of these award shares granted in 2024 based on the Group and individual performance of the eligible persons with reference to a mixture of key performance indicators components (including without limitation, the regular performance review of Group and/or departments' or individuals' business performance and financial performance). There were no award shares cancelled during the Reporting Period.

Details of the movements in the outstanding award shares granted under the 2023 Share Award Scheme during the Reporting Period are as follows:

>>>		Number of				Number of
		award shares not yet vested				award shares not yet vested
		as at 1 January	Granted ¹	Vested ²	Lapsed	as at 31 December
Grantees	Date of Grant	2024	durii	ng the Reporting Peri	iod	2024
Director						
Mr. GAO Nianshu	24 October 2024	_	2,000,000	400,000	_	1,600,000
Employees	15 October 2024		21,680,000	3,600,000	_	18,080,000
Total		_	23,680,000	4,000,000	_	19,680,000

Notes:

- The vesting period shall commence on the date of grant (i.e. 15 October 2024 and 24 October 2024, respectively) and end on the date which is four years from the date of grant. Performance targets for such grant include the Company's financial performance indicators and the individual performance indicators of the grantees. The Company has determined the fair value of the award shares on the date of grant under the basis of market price, taking into account the characteristics of the award, including expected dividends and charged the same to profit or loss during the vesting period. The fair value of the award shares granted by the Company on 15 October 2024 and 24 October 2024 is approximately HK\$4.88 and HK\$5.17 per Share. Details of the fair value of the award shares at the time of grant and the accounting policies adopted are set out in note 32 to the consolidated financial statements.
- The weighted average closing price of the Shares immediately before the vesting date of the award shares held by Mr. GAO Nianshu and employees are approximately HK\$5.22 and HK\$5.05, respectively.
- 3) No consideration is required to be paid upon the vesting of award shares.



GENERAL

As the award shares granted under the 2020 Share Award Scheme and 2023 Share Award Scheme involved only existing Shares, no new Shares were issued by the Company as a result of the grant of the above award shares. The number of Shares that may be issued in respect of 18,400,000 share options granted under all the share schemes of the Company during the Reporting Period divided by the weighted average number of shares of the relevant classes in issue (excluding treasury Shares) during the Reporting Period is approximately 1.97%.

Since 1 January 2024, unless separately approved by the Shareholders in general meeting (with the relevant eligible participant and such eligible participant's close associates (with the meaning ascribed thereto under the Listing Rules) (or such eligible participant's associates if such eligible participant is a connected person of the Company) abstaining from voting), no eligible participant shall be granted an award if such award will result in the total number of Shares issued and to be issued in respect of all share options and awards granted (excluding any lapsed share options and awards) to such eligible participant in the 12-month period up to and including the date of such grant would in aggregate exceed 1% of the total number of Shares in issue (excluding treasury Shares).

EQUITY-LINKED AGREEMENT

Save as disclosed in this annual report, no equity-linked agreement was entered into or renewed by the Company during the Reporting Period or subsisting as at 31 December 2024.

PURCHASE, SALE OR REDEMPTION OF LISTED SECURITIES

During the Reporting Period, save for the purchase of a total of 34,339,200 Shares by the trustee on the Stock Exchange pursuant to the 2023 Share Award Scheme, neither the Company nor any of its subsidiaries had purchased, sold or redeemed any of the Company's listed securities.

ARRANGEMENTS ON PRE-EMPTIVE RIGHTS AND SHARE OPTIONS

For the Reporting Period, there were no provisions relating to pre-emptive rights, which required the Company to offer new Shares on a pro-rata basis to existing Shareholders, or any share option arrangement under the relevant laws of the British Virgin Islands and the Articles of Association.

MODEL CODE FOR SECURITIES TRANSACTIONS

The Company has adopted the Model Code as its own code of conduct regarding Directors' securities transactions. Having made specific enquiries of all Directors, each of the Directors has confirmed that he/she has complied with the required standards as set out in the Model Code for the Reporting Period.

For the Reporting Period, the Company has also adopted its own code of conduct regarding employees' securities transactions on terms no less exacting than the standard as set out in the Model Code for the compliance by its relevant employees who are likely to be in possession of unpublished inside information of the Company in respect of their dealings in the Company's securities.

CONTINUING CONNECTED TRANSACTIONS

Below are the continuing connected transactions conducted or entered into by the Group during 2024 which were subject to reporting, annual review, announcement and/or independent Shareholders approval requirements pursuant to Chapter 14A of the Listing Rules. China Mobile Group in this section represents China Mobile Limited and its associates (as defined in Chapter 14A of the Listing Rules).

Non-exempted continuing connected transactions

1 The provision of software products and services by the Group to China Mobile Group

The Company entered into the New Software Products and Services Framework Agreement with CMC on 28 October 2022, pursuant to which, the Company agreed to provide software products and services to the members of China Mobile Group, including but not limited to, the provision of software products and related deployment services, ongoing operation and maintenance services, data-driven operation services, business consulting services, system integration services (including but not limited to CRM, billing and big data, IoT and 5G network intelligence products), corporate trainings and procurement and sale of third-party hardware and software. The validity period of the New Software Products and Services Framework Agreement is from 1 January 2023 to 31 December 2025 (both days inclusive). CMC is a wholly owned subsidiary of China Mobile Limited, which wholly owns China Mobile International Holdings Limited (a substantial Shareholder) and therefore a connected person of the Company under Chapter 14A of the Listing Rules.

Pricing policy: The prices to be charged by the Group for products and/or services to be provided to China Mobile Group under any separate definitive agreements pursuant to the New Software Products and Services Framework Agreement shall be determined based on arm's length negotiation between the parties and on order-by-order basis with reference to the prevailing market price, being the price offered to or charged by Independent Third Parties in contemporaneous transactions in respect of similar types of products or services in the ordinary course of business in the same or nearby service area and subject to normal commercial terms and in accordance with the principle of fairness and reasonableness.

The annual caps for 2023, 2024 and 2025 shall be RMB6,200,000,000, RMB6,900,000,000 and RMB7,600,000,000, respectively. The actual transaction amount for the Reporting Period was approximately RMB4,152,302,000 (2023: approximately RMB4,926,372,000).

Partially exempted continuing connected transactions

1 Technological services provided to the Group by AsiaInfo Security

AsiaInfo Security, a substantial Shareholder and a company ultimately controlled and beneficially owned by Dr. TIAN Suning (the chairman and executive Director), is a connected person of the Group pursuant to the Listing Rules.

On 10 December 2024, Asialnfo Security entered into the Technological Security Framework Agreement with the Company, pursuant to which Asialnfo Security agreed to (i) provide technical staff to support the projects undertaken by the Group; and (ii) provide certain network security services and products. The validity period of the Technological Security Framework Agreement is from 1 January 2024 to 31 December 2024.

Pricing policy: The service fees payable by the Group to AsiaInfo Security under any separate technological service agreement pursuant to the Technological Security Framework Agreement will be determined based on arm's length negotiation between the parties with reference to (i) the staff costs (including salaries and staff expenses) and/or (ii) market rate of similar products and services. In any event, such service fees shall not be higher than the price charged by AsiaInfo Security to its independent customers for similar services and products.

The annual cap for 2024 under the New Security Technological Security Framework Agreement shall be RMB15,850,000. The actual transaction amount for the Reporting Period was approximately RMB6,008,000 (2023: approximately RMB158,000).



2 China Mobile Group leases workspace stations to the Group

On 28 October 2022, the Group entered into the New Lease Framework Agreement with CMC, pursuant to which China Mobile Group has agreed to lease and use its reasonable endeavours and good faith to procure other members of China Mobile Group to lease workspace stations to any members of the Group to facilitate the Group's provision of software services to members of China Mobile Group. The validity period of the New Lease Framework Agreement is from 1 January 2023 to 31 December 2025 (both days inclusive).

Pricing policy: The pricing terms of the New Lease Framework Agreement and each definitive agreement shall be consistent with the following guidelines: (i) the terms of the lease shall be negotiated and agreed by the parties on an arm's length basis and shall be fair and reasonable; (ii) the rents shall represent the prevailing market rents of similar premises in neighbouring areas based on available property rental market comparables and, actual gross floor area of each of the leased premises; (iii) annual increments in rents shall be determined by reference to the potential increase in the value of the premises; and (iv) where property rental market comparables are not available, the pricing terms shall be determined on a fair and reasonable basis which is equivalent or comparable to those offered to or quoted by Independent Third Parties to the Group for similar premises in proximity.

The annual caps for 2023, 2024 and 2025 under the New Lease Framework Agreement shall be RMB12,000,000, RMB13,000,000 and RMB15,000,000, respectively. The actual transaction amount for the Reporting Period was approximately RMB4,515,000 (2023: approximately RMB6,219,000).

3 Provision of information and telecommunications technology services and products by China Mobile Group to the Group

On 28 October 2022, the Group and CMC entered into the New Master Procurement Agreement regarding the provision of information and telecommunications technology services and products, including but not limited to voice services, information services (such as SMS, MMS, hotline, prepaid cards, wireless/wired broadband services), mobile cloud business related services and products, advertising and sales, consultation customised application technology, application and other services, smart end and communication product, etc., by China Mobile Group to the members of the Group, for a term commencing from 1 January 2023 to 31 December 2025 (both days inclusive).

Pricing policy: The prices to be charged by China Mobile Group for the services and products to be provided to the Group under any separate definitive agreements pursuant to the New Master Procurement Agreement shall be determined based on arm's length negotiation between the parties and subject to normal commercial terms and in accordance with the principles of fairness and reasonableness. Such prices shall be determined with reference to the prevailing market price, being the price offered to or charged by Independent Third Parties in contemporaneous transactions in respect of similar types of products or services in the ordinary course of business in nearby service areas.

The annual caps for 2023, 2024 and 2025 shall be RMB170,000,000, RMB230,000,000 and RMB290,000,000, respectively. The actual transaction amount for the Reporting Period was approximately RMB15,145,000 (2023: approximately RMB29,569,000).

For the Reporting Period, the independent non-executive Directors have reviewed the above continuing connected transactions and have confirmed that such transactions:

- (1) are entered into during the ordinary and usual course of business of the Group;
- (2) are on normal commercial terms or better terms; and
- (3) are in accordance with the agreements related to such transactions, the terms of which are fair and reasonable and in the interests of the Shareholders as a whole.

The Company's independent auditor was engaged to report on the Group's continuing connected transactions in accordance with Hong Kong Standard on Assurance Engagements 3000 (Revised) "Assurance Engagements Other Than Audits or Reviews of Historical Financial Information" and with reference to Practice Note 740 (Revised) "Auditor's Letter on Continuing Connected Transactions under the Hong Kong Listing Rules" issued by the Hong Kong Institute of Certified Public Accountants. The independent auditor has issued an unqualified letter containing his findings and conclusions in respect of the continuing connected transactions in accordance with Rule 14A.56 of the Listing Rules.

The independent auditors' letter has confirmed that nothing has come to their attention that cause them to believe that the continuing connected transactions:

- (A) have not been approved by the Board;
- (B) were not, in all material respects, in accordance with the pricing policies of the Group;
- (C) were not entered into, in all material respects, in accordance with the relevant agreements governing the continuing connected transactions; and
- (D) have exceeded their respective annual caps for the Reporting Period set out in the previous announcements of the Company.

Save as disclosed above, the related party transactions referred in note 34 to the consolidated financial statements do not constitute any non-exempted nor partially exempted connected transactions or continuing connected transactions as defined in Chapter 14A of the Listing Rules.

Save as disclosed in this annual report, and except continuing connected transactions (if any) that were fully exempt from the requirements under Chapter 14A of the Listing Rules by the Stock Exchange, there were no connected transactions or continuing connected transactions which are required to be disclosed by the Company during the Reporting Period under Chapter 14A of the Listing Rules.



COMPLIANCE WITH DEED OF NON-COMPETITION

In order to ensure that we do not have direct competition between our activities and those of our substantial Shareholders, Skipper Investment Limited entered into a deed of non-competition in favor of the Company on 5 July 2018, pursuant to which Skipper Investment Limited has undertaken to the Company (for itself and for the interest of its subsidiaries) that it would not, and would use its best efforts to procure that its associates (except any members of the Group) shall not, whether directly or indirectly (including through any physical entities, partnership, joint venture or other contractual arrangement) or as a principal or agent, and whether on their own account or with each other or in conjunction with or on behalf of any person, firm or company or through any entities (except in or through any member of the Group) to carry on, engage, participate or hold any right or interest in or render any services to or otherwise be involved in any business which is in competition, directly or indirectly, with the business of any member of the Group. If any investment or other business opportunities relating to our business are identified by Skipper Investment Limited (the "Business Opportunities"), it shall refer such Business Opportunities to the Company and shall not seek such Business Opportunities unless the Directors or Board Committees decline the Business Opportunities. For details of the deed of non-competition, please refer to the Prospectus.

Skipper Investment Limited has disposed of all its Shares in the Company on 8 November 2024 and was no longer a substantial Shareholder.

Skipper Investment Limited has provided the Company with the confirmation in writing of compliance of the deed of non-competition for the period from 1 January 2024 to 8 November 2024. The independent non-executive Directors have also reviewed the compliance of the deed of non-competition (in particular, the right of first refusal relating to any Business Opportunities) by Skipper Investment Limited, and considered that the deed of non-competition has been complied with for the Reporting Period.

CONTRACT OF SIGNIFICANCE

At no time during the Reporting Period had the Company or any of its subsidiaries entered into any contract of significance with the controlling Shareholder or any of its subsidiaries, nor had any contract of significance been entered into for the services provided by the controlling Shareholder or any of its subsidiaries to the Company or any of its subsidiaries.

PERMITTED INDEMNITY PROVISIONS

In accordance with the Articles of Association and subject to any applicable laws and regulations, each Director (who is being appointed from time to time) shall be entitled to be indemnified out of the assets of the Company against all losses or liabilities incurred or sustained by him/her as a Director in defending any proceedings, whether civil or criminal, in which judgement is given in his/her favour, or in which he/she is acquitted. The Company has arranged appropriate insurance cover in respect of legal action against the Directors.

DONATIONS

During the Reporting Period, charitable and other donations made by the Group were approximately RMB801,000 (2023: approximately RMB646,200).

COMPLIANCE WITH CORPORATE GOVERNANCE CODE

For details, please refer to the Corporate Governance Report in this annual report.

SUFFICIENT PUBLIC FLOAT

Based on the information that is publicly available to the Company and within the knowledge of the Directors, the Directors confirmed that for anytime for the Reporting Period and up to the Latest Practicable Date prior to the issue of this annual report, at least 25% of the total issued share capital (the minimum public float percentage required by the Stock Exchange and the Listing Rules) of the Company was held by the public.

TAX RELIEF AND EXEMPTION

The Directors are not aware of any tax relief and exemption available to the Shareholders by reason of their holding of the Company's securities.

MATERIAL LEGAL PROCEEDINGS AND COMPLIANCE

For the Reporting Period and up to the date of this annual report, to the knowledge of Directors, the Company has complied with applicable laws and regulations in all material respects, and there are no material legal proceedings or claims which are pending or threatened against the Company.

AUDIT COMMITTEE

The Audit Committee had, together with the management and external auditor of the Company, reviewed the accounting standards and practices adopted by the Group and the audited financial results of the Group for the Reporting Period.

AUDITORS

Approved by the annual general meeting of the Company held on 28 June 2024, KPMG was re-appointed as the auditor of the Company to audit the consolidated financial statements prepared in accordance with Hong Kong Financial Reporting Standards for the year ended 31 December 2024, and hold office until the conclusion of the next AGM of the Company. KPMG shall retire and, being eligible, have offered themselves for re-appointment as the auditor of the Company at the AGM. KPMG has audited the accompanying consolidated financial statements prepared based on the Hong Kong Financial Reporting Standards for the Reporting Period.

A resolution will be proposed at the AGM for the approval of Shareholders to re-appoint KPMG as the auditor of the Company for the year ending 31 December 2025.

EVENTS AFTER THE REPORTING PERIOD

Save as disclosed above, since the end of the Reporting Period and up to the date of this annual report, there has been no significant event after the Reporting Period that affects the Group.

By order of the Board

Dr. TIAN Suning

Chairman and Executive Director



CORPORATE GOVERNANCE REPORT

The Board is pleased to present the corporate governance report set out in this annual report for the Reporting Period.

CORPORATE PURPOSE, VALUES AND CULTURE

Since its establishment in 1993, the Group has adhered to the values of "Customer-focused, Results-oriented, Openness and Collaboration, Pursuit of Efficiency and Embracing Change". It is committed to promoting the development of the Group with the corporate vision of "becoming the most reliable digital intelligence value creator."

The Directors and employees of the Group work with a responsible and professional attitude, striving to meet the diverse needs of customers with innovative and advanced technologies, and providing end-to-end and full-link digital intelligence services.

The Group has always had the mission of "Renewing customers' value and promoting China's digital development based on digital intelligence full-stack capabilities". As a member of the global authoritative organisation in the telecommunications industry, the Company is able to understand industry trends and provide high-quality services to customers. The Directors closely monitor the profitability and revenue of the Group, determining whether the Group's business can meet customer needs. The Group also actively participates in various exhibitions, forums, and summits to exchange industry data and information with peers and promote the development of China's digital economy.

The Group is committed to promoting corporate culture and regularly conducts training sessions to ensure that the Directors and employees have a proper understanding of the Group's purpose, values and culture. The Directors also receive regular updates on the latest legal and regulatory information to prevent the Company from falling into legal pitfalls in its operations.

The Group understands that its success relies on the continuous efforts of core employees and technical personnel. In recognition of the contributions made by employees to the Company and to encourage them to continue supporting the long-term development of the Company and the Group, the Company adopted a share option scheme and two share award schemes in 2019, 2020 and 2023. The Company has also established an employee incentive mechanism, in the hope of offering and ensuring talents reserve for the Company's sustainable development.

The Group has also established guidelines related to possible improprieties in matters of finance or other matters and anti-corruption policies, encouraging employees and other parties who deal with the Group to report related issues. The Group takes each reported case seriously, conducting thorough examinations and investigations to prevent any further harm to the interests of the Group. Meanwhile, the Group regularly reviews and updates these policies to ensure their effective implementation.

The Board conducts a semi-annual review of the risk management and internal control systems to ensure that those systems assist the Group in promoting its values and culture.

The Group believes that through the aforementioned measures, the Group and its employees can consistently uphold the purpose, values and culture of the Group, facilitating the smooth progress of the Group's future development.

CORPORATE GOVERNANCE PRACTICES

The Company is committed to maintaining high standards of corporate governance to safeguard the interests of the Shareholders and to enhance corporate value and accountability. The Company has adopted the CG Code as its own code of corporate governance. The Company has applied the principles of the CG Code on the Company's corporate governance structure and operation, and had complied with all applicable code provisions of the CG Code for the Reporting Period.

The Company will continue to review and monitor its corporate governance practices to ensure compliance with the CG Code.

RESPONSIBILITY OF THE BOARD

The Board is responsible for the overall leadership of the Group and oversees the strategic decisions and monitors business and performance of the Group. The Board has delegated the authority and responsibility for day-to-day management and operations of the Group to the senior management of the Group. To oversee particular aspects of the Company's affairs, the Board has established four Board Committees, including the Audit Committee, the Nomination Committee, the Remuneration Committee and the Strategy and Investment Committee. The Board has delegated to the Board Committees responsibilities as set out in their respective terms of reference.

All Directors shall ensure that they carry out duties in good faith, in compliance with applicable laws and regulations, and in the interests of the Company and the Shareholders at all times. The Company has maintained appropriate liability insurance for legal proceedings against Directors and will review the coverage of the insurance annually.

COMPOSITION OF THE BOARD

During the Reporting Period and up to the date of this annual report, the Board comprises the following Directors:

>>>		
Name	Gender	Position
TIAN Suning	Male	Executive Director (Chairman)
GAO Nianshu	Male	Executive Director (Chief Executive Officer)
KWOK Bernard Chuen Wah	Male	Executive Director (Appointed on 8 November 2024)
XIN Yuesheng	Male	Executive Director (Resigned on 8 November 2024)
DING Jian	Male	Non-executive Director
HE Zheng	Male	Non-executive Director (Appointed on 8 November 2024)
E Lixin	Male	Non-executive Director (Appointed on 10 March 2025)
YANG Lin	Male	Non-executive Director
LIU Hong	Female	Non-executive Director
ZHANG Yichen	Male	Non-executive Director (Resigned on 29 September 2024)
CHENG Xike	Male	Non-executive Director (Resigned on 8 November 2024)
JIANG Jian	Male	Non-executive Director (Appointed on 8 November 2024 and resigned
		on 10 March 2025)
ZHANG Ya-Qin	Male	Independent non-executive Director
GE Ming	Male	Independent non-executive Director
TAO Ping	Female	Independent non-executive Director
WANG Lei	Male	Independent non-executive Director (Appointed on 8 November 2024)
GAO Jack Qunyao	Male	Independent non-executive Director (Resigned on 8 November 2024)

The biographies of the Directors are set out in the "Profiles of Directors and Senior Management" section in this annual report.



During the Reporting Period and up to the date of this annual report, the Board has complied with the requirements of Rules 3.10(1) and 3.10(2) of the Listing Rules in relation to the appointment of at least three independent non-executive Directors with at least one of them possessing appropriate professional qualifications or accounting or related financial management expertise at any time.

The Company has also complied with the requirement of Rule 3.10A of the Listing Rules in relation to appointing independent non-executive Directors as equivalent to one-third members of the Board. The Company regarded all independent non-executive Directors as independent in accordance with Rule 3.13 of the Listing Rules.

Save as disclosed in biographies of the Directors set out in the section headed "Profiles of Directors and Senior Management" in this annual report, none of the Directors has any relationship (including financial, business, family members or other material/relevant relationship) with any other Directors or chief executives (particularly the chairman and Chief Executive Officer).

We are committed to promoting the culture of diversity in the Company. We have strived to promote diversity to the extent practicable by taking into consideration a number of factors in our corporate governance structure. We have adopted the Board Diversity Policy which sets out the objective and approach to achieve and maintain diversity of the Board in order to enhance the effectiveness of the Board.

We are also committed to promoting diversity of the management (including but not limited to the senior management) of the Company to enhance the effectiveness of our corporate governance as a whole. All Directors, including independent non-executive Directors, have brought a variety of valuable business experience, knowledge and professional skills to the Board for its efficient and effective running. Independent non-executive Directors are invited to serve on the Board Committees like the Audit Committee, the Remuneration Committee and the Nomination Committee.

As regards to the CG Code provision requiring Directors to disclose the number and nature of positions held in listed companies or organisations and other significant commitments as well as their identity and the time involved to the issuer, the Directors have agreed to disclose their commitments to the Company in a timely manner.

INDUCTION AND CONTINUOUS PROFESSIONAL DEVELOPMENT

Each newly appointed Director is provided with necessary induction training and information to ensure that he/she has a proper understanding of the Company's operations and businesses as well as his/her responsibilities under relevant statutes, laws, rules and regulations in accordance with code provision C.1.1 of the CG Code. The Company will also arrange regular seminars to provide Directors with updates on latest developments and changes in the Listing Rules and other relevant legal and regulatory requirements from time to time. The Directors are also provided with regular updates on the Company's performance, position and prospects to enable the Board as a whole and each Director to discharge their duties.

All Directors are encouraged to participate in continuous professional development to develop and refresh their knowledge and skills, ensuring that their contribution to the Board consistently remains well informed and thoroughly relevant. The company secretary of the Company has from time to time updated and provided written training materials relating to the roles, functions and duties of a Director.

All Directors have complied with code provision C.1.4 of the CG Code in relation to the training of Directors. During the Reporting Period, the Company has provided all Directors with training, including on Directors' responsibilities, the Listing Rules and corporate governance matters, and has provided executive Directors and management with internal training in relation to the Company.

A summary of training received by the Directors for the Reporting Period is as follows:

	Nature of Continuous Professional Development
Name of Directors	Training ^{Note}
Executive Directors	
TIAN Suning	A, B
GAO Nianshu	A, B
KWOK Bernard Chuen Wah (Appointed on 8 November 2024)	A, B
XIN Yuesheng (Resigned on 8 November 2024)	А, В
Non-executive Directors	
DING Jian	А, В
HE Zheng (Appointed on 8 November 2024)	A, B
E Lixin (Appointed on 10 March 2025)	-,-
YANG Lin	А, В
LIU Hong	А, В
ZHANG Yichen (Resigned on 29 September 2024)	A, B
CHENG Xike (Resigned on 8 November 2024)	А, В
JIANG Jian (Appointed on 8 November 2024 and resigned on 10 March 2025)	А, В
Independent non-executive Directors	
ZHANG Ya-Qin	А, В
GE Ming	А, В
TAO Ping	A, B
WANG Lei (Appointed on 8 November 2024)	A, B
GAO Jack Qunyao (Resigned on 8 November 2024)	A, B

Notes:

- A: Attending seminars and/or conferences and/or forums and/or briefings, or making speeches on seminars and/or conferences and/or forums, or participating in trainings provided by law firms that are relating to the business of the Company
- B: Reading materials on various topics, including corporate governance matters, Directors' responsibilities, the Listing Rules and other relevant laws and regulations



CHAIRMAN AND CHIEF EXECUTIVE OFFICER

Under code provision C.2.1 of the CG Code, the roles of chairman of the Board and Chief Executive Officer should be separate and performed by different individuals. The positions of chairman of the Board and Chief Executive Officer are separately held by Dr. TIAN Suning and Mr. GAO Nianshu, respectively, with a clear distinction in responsibilities. The chairman of the Board is responsible for providing strategic advice and guidance on the development of the Group, while the Chief Executive Officer is responsible for the day-to-day operations of the Group.

APPOINTMENT AND RE-ELECTION OF DIRECTORS AND DIRECTORS' TERM OF OFFICE

Pursuant to the requirement of the Articles of Association, the Board shall have the power from time to time and at any time to appoint any person as a Director either to fill a casual vacancy or as an addition to the existing Board. Any Director appointed by the Board to fill a casual vacancy or as an addition to the existing Board shall hold office only until the first annual general meeting of the Company upon appointment and shall then be eligible for re-election at the relevant general meeting.

Each of Dr. TIAN Suning and Mr. GAO Nianshu has entered into a service contract with the Company, under which they have agreed to act as executive Directors for an initial term of three years commencing from 30 December 2022. In addition, Mr. KWOK Bernard Chuen Wah, an executive Director, has entered into a service contract with the Company for a term of three years commencing from 8 November 2024. Such contract shall be terminated by not less than three months' notice in writing served by the executive Director or the Company.

Mr. E. Lixin, a non-executive Director, has entered into a letter of appointment with the Company for a term of three years commencing from 10 March 2025. Mr. HE Zheng, a non-executive Director has entered into a letter of appointment with the Company for a term of three years commencing from 8 November 2024. Each of the following non-executive Directors, being Mr. YANG Lin and Ms. LIU Hong, and Ms. TAO Ping, an independent non-executive Director, has entered into a letter of appointment with the Company for a term of one year commencing from 2 September 2024. Mr. DING Jian, a non-executive Director, has entered into a letter of appointment with the Company for a term of three years commencing from 28 December 2023. Dr. WANG Lei, an independent executive Director, has entered into a letter of appointment with the Company for a term of one year commencing from 8 November 2024. In addition, each of the other independent non-executive Directors has entered into a letter of appointment with the Company for a term of one year commencing from 30 December 2024.

The Company may from time to time by resolution of members increase or reduce the number of Directors, provided that the number of Directors shall not be less than 2. Subject to the provisions of the Articles of Association and requirements under the statutes, the Company may by resolution of members elect any person to be a Director either to fill a casual vacancy or as an addition to the existing Directors. Any Director appointed to fill a casual vacancy or as an addition to the existing Board shall hold office only until the first annual general meeting of the Company upon appointment, and in each case such Director shall then be eligible for re-election at the relevant meeting.

No person shall, unless recommended by the Board, be eligible for election to the office of Director at any general meeting unless during the period, which shall be at least 7 days, commencing no earlier than the day after the despatch of the notice of the meeting appointed for such election and ending no later than 7 days prior to the date of such meeting, there has been given to the company secretary notice in writing by a member (not being the person to be proposed), entitled to attend and vote at the meeting for which such notice is given, of his intention to propose such person for election and also notice in writing signed by the person to be proposed of his willingness to be elected.

The procedures and process of appointment, re-election and removal of Directors are set out in the Articles of Association. The Nomination Committee is responsible for reviewing the Board composition and making recommendations to the Board on the appointment and re-election of Directors and succession planning for Directors.

BOARD MEETINGS

The Company adopted the practice of holding Board meetings regularly, at least four times a year as required by code provision C.5.1 of the CG Code, and at approximately quarterly intervals. Notices of not less than 14 days are given for regular Board meetings to provide all Directors with an opportunity to attend the regular meeting and discuss matters in the agenda therein.

For other Board and Board Committee meetings, reasonable notice will be given by the Company. Notices of meetings, which include the agenda and accompanying Board papers are dispatched to the Directors at least 3 days before the Board and Board Committees meetings to ensure that they have sufficient time to review the accompanying documents and are adequately prepared for the meetings. When Directors or Board Committees members are unable to attend a meeting, they will be advised of the matters to be discussed and given an opportunity to make their views known to the chairman prior to the meeting.

Dr. TIAN Suning, the chairman of the Board and the chairman of the Nomination Committee, had attended the annual general meeting in 2024 as required by code provision F.2.2 of the CG Code. The chairman of the Audit Committee, Mr. GE Ming, and the representatives of the independent auditor of the Company were also present at the meeting to answer questions from the Shareholders.

Minutes of the Board meetings and Committee meetings will record in sufficient detail the matters considered by the Board and the Board Committees and the decisions reached, including any concerns raised by the Directors. The company secretary of the Company will keep the minutes of meetings. Draft minutes of each Board meeting and Board Committee meeting are sent/will be sent to the Directors for their consideration, reference and record purposes within a reasonable time after convening the meetings. The minutes of the Board meetings are open for inspection by all Directors.



CORPORATE GOVERNANCE REPORT

The Board held a total of six meetings in 2024. The attendance of each Director at the Board meetings, Board Committees meetings and annual general meeting (whether in person or electronically) is detailed in the table below:

		Atten		eetings, Board C nnual General Mo	ommittees Meetin eeting	gs	
Name of Directors	Board Meeting	Audit Committee		Remuneration Committee	Strategy and Investment Committee	Annual General Meeting	Extraordinary General Meeting
Executive Directors							
Dr. TIAN Suning	6/6	_	2/2	_	_	1/1	1/1
Mr. GAO Nianshu	6/6	_	2/2	_	_	1/1	1/1
Mr. KWOK Bernard Chuen	0,0		2/2			1/1	17
Wah (Appointed on							
8 November 2024)	1/1	_	_	_	_	_	_
Mr. XIN Yuesheng (Resigned	.,.						
on 8 November 2024)	5/5	_	_	_	_	1/1	1/
Non-executive Directors							
Mr. DING Jian	3/6	_	_	_	_	0/1	0/
Mr. HE Zheng (Appointed on							
8 November 2024)	1/1	_	_	_	_	_	-
Mr. YANG Lin	6/6	_	_	_	_	1/1	1/1
Ms. LIU Hong	6/6	_	1/2	_	_	1/1	1/1
Mr. ZHANG Yichen (Resigned							
on 29 September 2024)	4/4	_	_	_	_	1/1	_
Mr. CHENG Xike (Resigned							
on 8 November 2024)	5/5	3/3	_	_	_	1/1	1/1
Mr. JIANG Jian (Appointed on							
8 November 2024 and							
resigned on 10 March							
2025)	1/1	_	_	_	_	_	_
Independent non-executive Directors							
Dr. ZHANG Ya-Qin	5/6	0/3	2/2	1/1	_	1/1	1/1
Mr. GE Ming	6/6	5/5	2/2	_	_	1/1	0/1
Ms. TAO Ping	6/6	5/5	2/2	_	_	1/1	1/1
Dr. WANG Lei (Appointed on							
8 November 2024)	1/1	2/2	_	_	_	_	_
Dr. GAO Jack Qunyao							
(Resigned on							
8 November 2024)	5/5	_	2/2	1/1	_	1/1	1/

An annual meeting between the chairman of the Board and all independent non-executive Directors without the presence of other Directors was arranged, providing an effective platform for the chairman of the Board to listen to their independent views on various issues concerning the Group.

MODEL CODE FOR SECURITIES TRANSACTIONS

The Company has adopted the Model Code as its own code of conduct regarding Directors' securities transactions. Having made specific enquiries of all Directors, each of the Directors has confirmed that he/she had complied with the required standards as set out in the Model Code during the Reporting Period.

For the Reporting Period, the Company also adopted its own code of conduct regarding employees' securities transactions on terms no less exacting than the standard set out in the Model Code for the compliance by its relevant employees who are likely to be in possession of unpublished inside information of the Company in respect of their dealings in the Company's securities.

DELEGATION BY THE BOARD

The Board reserves its decision on all major matters of the Company, including: approval and monitoring of all policy matters, overall strategies and budgets, internal control and risk management systems, material transactions (in particular those that may involve conflicts of interest), financial information, appointment of Directors and other significant financial and operational matters. Directors have recourse to seek independent professional advice in performing their duties at the Company's expense. Directors are encouraged to access and consult with the Company's senior management independently.

The daily management, administration and operation of the Group are delegated to the senior management. The delegated functions and responsibilities are periodically reviewed by the Board. Approval has to be obtained from the Board prior to any significant transactions entered into by the management.

CORPORATE GOVERNANCE FUNCTIONS

The Board recognises that corporate governance should be the collective responsibility of Directors. Their corporate governance duties include:

- (a) to formulate, review and monitor the Company's policies and practices on compliance with legal and regulatory requirements, and make recommendations to the Board;
- (b) to review and monitor the training and continuous professional development of Directors and senior management;
- (c) to develop, review and monitor the code of conduct and compliance manual applicable to employees and Directors;
- to develop and review the Company's policies and practices on corporate governance and to make recommendations and report to the Board;
- (e) to review the Company's compliance with the CG Code and disclosure in the corporate governance report; and
- (f) to review and monitor the Company's compliance with the Company's whistleblowing policy and anti-corruption policy.

The Board had reviewed and performed the above corporate governance functions during the Reporting Period.



BOARD COMMITTEES

Audit Committee

The Audit Committee consists of three members: i.e. three independent non-executive Directors, being Mr. GE Ming (Chairman), Ms. TAO Ping and Dr. WANG Lei with all of them being independent non-executive Directors.

The primary duties of the Audit Committee are as follows:

- 1. to monitor the completeness of the financial statements of the Company and the annual reports and accounts, the interim reports, and review the material accounting judgements stated in the financial statements and reports;
- 2. to review the financial statements and reports and consider any significant or unusual matters raised by the Company's staff responsible for the accounting and financial reporting function, compliance officer or the auditor before submission to the Board;
- 3. to review the adequacy and effectiveness of the Company's internal audit function, financial control and reporting systems; internal control system and risk management system and associated procedures, including the adequacy of the resources, staff qualifications and experience, training programs and budget of the Company's accounting and financial reporting function; and
- 4. to make recommendations to the Board on the appointment, re-appointment and removal of the external auditor, and approve the remuneration and terms of engagement of the external auditor. The written terms of reference of the Audit Committee are available on the websites of the Stock Exchange and the Company.

In the five meetings held in 2024, the Audit Committee had performed various duties, including reviewing the 2023 annual results and the 2024 interim results of the Group as well as the reports prepared by the external auditor relating to accounting matters and other major findings identified during the course of the interim review and annual audit, and reviewing the reports on the responsibilities of the risk management and internal control systems of the Group, the effectiveness of the Company's internal audit function and the fulfillment of other obligations set out in the CG Code. During the Reporting Period, the Board had no disagreement with the Audit Committee's view on the re-appointment of the Company's external auditor.

Nomination Committee

The Nomination Committee consists of seven members: i.e. two executive Directors, being Dr. TIAN Suning (Chairman) and Mr. GAO Nianshu, four independent non-executive Directors, being Dr. ZHANG Ya-Qin, Mr. GE Ming, Ms. TAO Ping and Dr. WANG Lei, and one non-executive Director, being Ms. LIU Hong.

The primary duties of the Nomination Committee are as follows:

- to review the structure, number and composition (including the skills, knowledge and experience) of the Board and make recommendations on any proposed changes to the Board to complement the Company's strategy;
- to identify individuals suitably qualified to become Directors and select or make recommendations to the Board on the selection of individuals nominated for directorships;
- 3. to assess the independence of independent non-executive Directors;
- 4. to make recommendations to the Board on the appointment or re-appointment of Directors and the succession planning for Directors, in particular the chairman and the chief executive officer; and
- 5. to perform tasks allocated by the Board from time to time.

The Nomination Committee assesses the candidate or incumbent on criteria such as integrity, experience, skills and ability to commit time and effort to carry out the duties and responsibilities. The recommendations of the Nomination Committee will then be put to the Board for decision.

The written terms of reference of the Nomination Committee are available on the websites of the Stock Exchange and the Company.

In the two meetings held in 2024, the Nomination Committee had performed various duties, including reviewing the structure, number and composition (including the skills, knowledge and experience) of the Board, assessing the independence of independent non-executive Directors, nomination of director candidates, making recommendations to the Board on matters relating to the succession of Directors and disclosing the policy on the nomination of Directors during the Reporting Period, including the nomination process adopted by the Nomination Committee for director candidates and the selection and recommendation criteria during the Reporting Period.

In 2024, the Nomination Committee nominated Mr. KWOK Bernard Chuen Wah, Mr. HE Zheng, Mr. JIANG Jian, and Dr. WANG Lei to join the Board in view of the changes in substantial Shareholders. The nominations were made in accordance with the Nomination Policy and objective criteria including but not limited to gender, age, cultural and educational background, race, professional experience, skills, knowledge and length of service, with due regard to the benefits of diversity as set out in the Board's Diversity Policy. The Nomination Committee has also considered the background and past experiences of each of Mr. KWOK Bernard Chuen Wah, Mr. HE Zheng, Mr. JIANG Jian and Dr. WANG Lei, in particular Mr. KWOK Bernard Chuen Wah's extensive experience in IT product and global management, Mr. JIANG Jian's extensive experience in capital market investment and financing, Mr. HE Zheng's extensive experience in IT product and senior management, and Dr. WANG Lei's extensive experience in senior management in the telecommunications industry, as well as their respective potential contributions to the Board and their strong commitment to their roles, and are satisfied with their experiences and the independence of Dr. WANG Lei in accordance with the criteria set out in the Listing Rules.



Policy for Nomination of Directors

The Company had adopted its policy for the nomination of Directors on 23 March 2020 and the summary is as follows: the Company values the selection process of the Board members with high transparency. The nomination policy aims to ensure that the Board maintains a balance on the skills, experience and diversity of views to meet the business needs of the Company. The Nomination Committee has been appointed to identify individuals suitably qualified to become Board members and select or make recommendations to the Board on the selection of individuals nominated for directorships. The Board is ultimately responsible for (i) the selection and appointment of new Directors, and (ii) the relevant matters in relation to retirement by rotation and re-election at annual general meetings pursuant to the Articles of Association.

Diversity

The Company had adopted the Board Diversity Policy along with setting the measurable targets for implementing this policy in order to achieve the approach adopted for the diversity of the Board. The Company is convinced that the diversity of the Board is beneficial to improve the quality of its performance. When setting up composition of the Board, the Company considers the diversity of the Board from various measurable aspects, including but not limited to skills, professional experience, knowledge, expertise, culture, independence, race, age and gender. The Directors have a balanced mix of knowledge and skills, including knowledge and experience in the areas of business management, telecommunications, information technology, software solutions, finance, investment, auditing and accounting. They obtained degrees in various majors including business administration, natural resources management, library science, engineering, computer science, telecommunications, economics and accounting. All appointments to the Board are based on the principle of meritocracy, while considering diversity, including gender diversity. The measurable targets for the implementation of this diversity policy include independence, educational background, professional gualifications and years of employment.

Our Board members have a wide range of age, ranging from 43 years old to 74 years old. With respect to the succession of Directors, the Nominating Committee will also engage assistance in identifying potential female Board members as and when necessary. The Board will continue to adjust the proportion of female members in the future if suitable candidates are available. Details of the current members of the Board are set out as follows:

>>>				
Gender			Male	Female
			10	2
Age group	40-49	50-59	60-69	70-79
	1	3	7	1
Length of service		5 years or below	6-10 years	Over 10 years
		7	3	2

As at 31 December 2024, the Group employed 12,868 full-time employees, of which 9,818 were male and 3,050 were female. The gender ratio of all employees (including senior management) is approximately 76.3% (male) and approximately 23.7% (female), respectively.

It is less relevant for the Group to achieve gender diversity across the workforce (including senior management) given the nature of the business of the Group, yet we still have taken, and will continue to take steps to promote gender diversity at all levels of the Company, including but not limited to the Board and the management levels. In particular, one out of five of the existing senior management of the Company are female and our company secretary is female. We will also continue to apply the principle of appointments based on merits with reference to our diversity policy as a whole.

The policy is subject to annual review by the Nomination Committee. The Company will continue to monitor and evaluate the diversity policy from time to time to ensure its continuous effectiveness.

Remuneration Committee

The Remuneration Committee consists of three members: i.e. the independent non-executive Directors, being Dr. ZHANG Ya-Qin (Chairman) and Mr. GE Ming, and the non-executive Director, being Mr. HE Zheng. The primary duties of the Remuneration Committee are as follows:

- 1. to make recommendations to the Board on the Company's overall policy and structure for the remuneration of all Directors and senior management and on the establishment of a formal and transparent procedure for developing remuneration policy;
- to review and approve the management's remuneration proposals with reference to the corporate goals and objectives determined by the Board from time to time;
- 3. to make recommendations to the Board on the remuneration packages of individual Directors and senior management (i.e. the code provision E.1.2(c)(ii) of the CG Code is adopted). These, among other things, include benefits in kind, pension rights and compensation payments (including any compensation payable for loss or termination of their office or appointment);
- 4. to assess performance of the executive Directors and approve the terms of the executive Directors' service contracts;
- to consider salaries paid by comparable companies, time commitment and responsibilities and employment conditions
 of the employees of the Group in other places;
- to review and approve compensation payable to executive Directors and senior management for any loss or termination
 of office or appointment to ensure that it is consistent with such contractual terms and is otherwise fair and not
 excessive;
- 7. to review and approve compensation arrangements relating to dismissal or removal of Directors for misconduct to ensure that they are consistent with contractual terms and are otherwise reasonable and appropriate;
- 8. to review and/or approve matters relating to share schemes described under Chapter 17 of the Listing Rules; and
- to ensure that no Director or any of his/her associates (as defined in the Listing Rules) is involved in deciding his/her own remuneration.

The written terms of reference of the Remuneration Committee (as amended and approved by the Board on 30 December 2022) are available on the websites of the Stock Exchange and the Company.



In 2024, the Remuneration Committee held one meeting and has performed primary duties such as reviewing the Group's policy on remuneration of all the Directors and senior management of the Group, evaluating the performance of the executive Directors, approving the terms of the executive Directors' service contracts, reviewing and approving the grant of options and award shares. The Remuneration Committee, after assessing their performance, had advised the Board on the remuneration packages of all executive Directors and senior management of the Group, and the remuneration of the independent non-executive Directors. The Remuneration Committee was notified that the Board has not resolved to approve

any remuneration or cooperation arrangements with which the Remuneration Committee has disagreed with.

Strategy and Investment Committee

The Strategy and Investment Committee consists of seven members: i.e. four non-executive Directors, being Mr. HE Zheng (Chairman), Mr. YANG Lin, Ms. LIU Hong and Mr. E Lixin, and three executive Directors, being Dr. TIAN Suning, Mr. GAO Nianshu and Mr. KWOK Bernard Chuen Wah.

The primary duties of the Strategy and Investment Committee are as follows:

- to conduct research on the long-term strategic planning, annual operational plans, investment policies and major investment and financing projects of the Company and make recommendations, and to monitor and follow up on major investment and financing projects approved by the Shareholders' meeting and the Board and to notify all Directors in a timely manner;
- 2. with the authorisation of the Board, to approve major discloseable investment and financing projects with a total transaction amount (in a single transaction or transactions under the same project) of more than RMB50 million (including RMB50 million) but not subject to the Board's approval, other than ordinary operating loans, credits, privatisation loans and income-based transactions in the ordinary course of business. Matters related to the approvals above shall also comply with the relevant requirements of the Listing Rules regarding notifiable transactions;
- 3. to conduct research on other major matters that may have impacts on the development of the Company and make recommendations to the Board; and
- 4. other matters stipulated by the terms of reference of the Strategy and Investment Committee and authorised by the Board.

The written terms of reference of the Strategy and Investment Committee are available on the websites of the Stock Exchange and the Company.

DIRECTORS' RESPONSIBILITIES FOR FINANCIAL REPORTING IN RESPECT OF THE CONSOLIDATED FINANCIAL STATEMENTS

The Directors understand and acknowledge their responsibility for preparing for the Company's consolidated financial statements for the Reporting Period which give a true and fair view of the Group's conditions, results and cash flows.

The management has provided to the Board such explanation and information as are necessary to enable the Board to carry out an informed assessment of the Company's financial statements, which are put to the Board for approval. The Company provides all members of the Board with monthly updates on the Company's performance, positions and prospects.

The Directors were not aware of any material uncertainties relating to events or conditions which may cast significant doubt upon the Group's ability to continue as a going concern. The statement by the auditor regarding their reporting responsibilities on the consolidated financial statements of the Company is set out in the section headed "Independent Auditor's Report" of this annual report.

REMUNERATION OF SENIOR MANAGEMENT

Our senior management receive remuneration in the form of salaries, bonuses, contributions to pension schemes, long-term incentives (including share-based incentives), housing and other allowances and benefits in kind subject to applicable laws, rules and regulations.

The remuneration of senior management, including a director of the Company (whose biographies are set out in the section headed "Profiles of Directors and Senior Management" of this annual report) for the Reporting Period falls under the following bands:

>>>	
	Number of
Band of remuneration	individuals
HK\$7,500,001 to HK\$8,000,000	1
HK\$8,500,001 to HK\$9,000,000	1
HK\$9,000,001 to HK\$9,500,000	2
HK\$9,500,001 to HK\$10,000,000	1

REMUNERATION OF AUDITOR

For the Reporting Period, in respect of audit and non-audit services offered to the Company by the auditor of the Company, KPMG, the remuneration paid or payable by the Group are set out as follows:

>>>	
Classification of services	Amount
	RMB'000
Audit and audit-related services	5,830
Non-audit services ⁽ⁱ⁾	163
Total	5,993

Note:

(i) The non-audit services conducted by the auditor mainly include tax advisory services.



RISK MANAGEMENT AND INTERNAL CONTROL

The Board acknowledges that it is the responsibility of the Board for maintaining adequate risk management and internal control systems and internal audit function to safeguard Shareholders' investments and the Company's assets and reviewing the effectiveness of such systems annually. The Board reviews such systems on a semi-annual basis.

The Group's risk management and internal control team plays an important role in monitoring the Group's internal governance. The major duties of the internal control team are to regulate and review the Company's financial condition and internal control and conduct comprehensive audits of all branches and subsidiaries of the Company on a semi-annual basis.

With the requirements of the CG Code, the Company has established a "three-level" risk management framework consisting of functional back office, internal audit and external auditor. Internal audit department has released a risk management system and continuously monitors the completeness, rationality and effectiveness of the system by identifying and assessing major external and internal risks during risk surveys of the headquarters and business units. Effective procedures on internal control deficiencies were implemented to enhance the risk control and prevention ability.

The Company has now established a complete and effective internal control system in which systematic internal control and necessary internal supervision mechanisms have been established from the corporate level to the business operation level. The existing scope of evaluation of the Company comprises internal environment, risk assessment, control activities, information and communication and internal supervision; major businesses within the scope of the evaluation are sales, costs, funding, finance, procurement, investment and related transactions. Meanwhile, the independent evaluation of the design of internal control of the Company and the efficiency and effectiveness of implementation are conducted by way of risk inspection, internal audits, supervisors' inspection, etc. in an effort to ensure legal and compliant operations of the Company, asset safety, and the authenticity and completeness of financial reports and relevant information.

The Company has formulated and issued the Asiainfo Inside Information and Insider Dealing Management System which has clarified the departments responsible for managing inside information, the scope of application, and the requirements for prohibited behaviors. We have implemented a registration and management system for those who are aware of inside information and require them to sign a confidentiality commitment for inside information. It prescribes registration requirements for the insider before the disclosure of inside information and stipulates that insiders should not deal with the securities of the Company or should report his securities transactions in advance. These measures have effectively controlled the risks of inside information disclosure and insider dealing.

The Company's risk management and internal control systems are designed to manage rather than to eliminate the risk of failure to achieve business objectives, and can only provide reasonable but not absolute assurance against material misstatement or loss.

The Board has reviewed risk management and internal control systems and internal audit of the Group for the Reporting Period and believes that such systems are effective and adequate.

RESPONSE TO MAJOR RISKS

In 2024, the Group conducted an annual risk review and assessment of the Company as a whole based on the corporate risk management framework, and formulated coping and monitoring measures for major risks so as to prevent or reduce possible occurrence of major risks in the Company.

The Company saw a rapid development in the results of operations in 2024. We derived a significant portion of our revenue from telecommunications operators in China, which depended on our ability to develop and maintain longstanding business relationships with telecommunications operators in China. Our close relationships with clients might be impaired if we failed to offer software products and services required by telecommunications operators or if telecommunications operators turned to our competitors instead for the purpose of sourcing software products and services. We owed our success of business to the continuing efforts made by our core management and technical personnel, and our business might be affected to a certain extent if we lost their services or they competed against us.

In order to cope with its potential operational risks and ensure its continuous and long-term development, the Company increased its input to business support, 5G intelligent network, data-driven operation, big data and AI products. Additionally, the Company also actively participated in the transformation and upgrading of telecommunications operators by supporting the R&D of various large-scale IT projects, further consolidating our leading position in the telecommunications software and service market. Moreover, we strengthened the management of core management and technical personnel, designed career development channels for talents, and simultaneously improved the incentive mechanism and continued to reinforce staff training, in the hope of offering and ensuring talents reserve for the Company's sustainable development.

WHISTLEBLOWING POLICY

The Group adopted a whistleblowing policy which provides reporting channels and guidance to employees and other parties who deal with the Group (e.g. contractors and suppliers, etc.) to report possible improprieties in matters of finance or other matters. They may raise concerns, in confidence, to the Audit Committee about the possible improprieties in any matters related to the Company. As anonymous whistleblowing can only provide limited information, hence hindering any relevant investigation and follow-up work, we encourage whistleblowers to state their names to enhance investigation efficiency. A member of the Audit Committee has been appointed as the contact person for channeling any possible irregularities reflected by the staff, suppliers and distributors.

ANTI-CORRUPTION POLICY

The Group has established anti-corruption policies to prohibit employees from receiving any advantages offered by customers, suppliers, colleagues, or other parties, while they are performing employee duties, and prohibit any activities involving conflicts of interest, bribery, extortion, fraud, and money laundering. The Group endeavours to maintain high moral standard and integrity, and hence we require our employees and encourage employees, customers, suppliers, or other parties to report incidents relating to any conflicts of interest to ensure that the employees of the Group would comply with the Prevention of Bribery Ordinance of Hong Kong, Chapter 201 of the Laws of Hong Kong (香港《防止賄賂條例》(香港法例第201章)), Criminal Law of the People's Republic of China (《中華人民共和國同大政教法》), the Anti-Unfair Competition Law of the People's Republic of China (《中華人民共和國反不正當競爭法》). A whistle blowing mechanism is in place for employees and external stakeholders to report any kinds of malpractices through our reporting channels. The Group protects the identity of whistle blower and keeps the reported information confidential. Internal investigation will be undergone to verify the reported case(s) and remedial actions will be taken where necessary based on the result findings of the investigation. The Group reviews the policy annually to ensure that it remains appropriate.

MECHANISM TO ENSURE INDEPENDENT VIEWS AND INPUT ARE AVAILABLE TO THE BOARD

The Company has adopted certain mechanisms to ensure independent views and input are available to the Board, details of its key features are as follows:

- the Company shall arrange/purchase appropriate and sufficient resources and insurance coverage in respect of any matter relating to the obtaining of independent opinions by the Board; and
- 2. the Board shall review its structure, size, composition (including the skills, knowledge and experience) and the Board Diversity Policy at least once a year to maintain a balanced composition of executive Directors and non-executive Directors (including independent non-executive Directors).

The Board should review the implementation and effectiveness of the abovementioned mechanisms on an annual basis. The Board had reviewed the same for the Reporting Period and was of the opinion that those are proper, adequate and/or effective.



COMPANY SECRETARY

The Company engages Ms. YU Wing Sze (余詠詩) from an external service provider as the company secretary. Ms. YU is the primary corporate contact person of the external service provider whose primary contact person at the Company is Mr. ZHAO Yan, the senior office director of the Board office.

For the Reporting Period, Ms. YU has undertaken not less than 15 hours of relevant professional training in compliance with Rule 3.29 of the Listing Rules.

SHAREHOLDERS' RIGHTS

To safeguard Shareholders' interests and rights, a separate resolution will be proposed for each issue at general meetings, including the election of individual Directors.

All resolutions put forward at general meetings will be voted on by poll pursuant to the Listing Rules and poll results will be posted on the websites of the Company and the Stock Exchange in a timely manner after each general meeting.

PROCEDURES FOR CONVENING OF EXTRAORDINARY GENERAL MEETINGS AND PUTTING FORWARD PROPOSALS/RESOLUTIONS

Pursuant to Article 10.3 of the Articles of Association, on the requisition of the Shareholders at the date of deposit of the requisition holding not less than one-tenth of the number of issued Shares at the principal place of business of the Company in Hong Kong having the right to vote at general meetings, the Board is obliged to proceed to convene an extraordinary general meeting. The requisitionists must state the purposes of the meeting and sign the requisition letter. If the Board does not within 21 days from the date of deposit of the requisition proceed duly to convene the meeting to be held within a further 21 days, the requisitionist(s) themselves or any of them representing more than one-half of the total voting rights of all of them, may convene the general meeting as a physical meeting at only one location which will be the principal meeting place, provided that any meeting so convened shall not be held after the expiration of 3 months from the date of deposit of the requisition, and all reasonable expenses incurred by the requisitionist(s) as a result of the failure of the Board shall be reimbursed to them by the Company. The Shareholders who wish to put forward proposals and/or resolutions may requisition an extraordinary general meeting and include a proposal and/or resolution at such meeting pursuant to Article 10.3 of the Articles of Association.

Shareholders may send the written request to the Company's principal place of business in Hong Kong at 31/F, Tower Two, Times Square, 1 Matheson Street, Causeway Bay to the attention of the company secretary of the Company.

SHAREHOLDERS' ENQUIRIES TO THE BOARD

Shareholders may send their enquiries in writing with contact details (including registered name, address, telephone number and email address) to the Company's principal place of business in Hong Kong at 31/F, Tower Two, Times Square, 1 Matheson Street, Causeway Bay to the attention of the company secretary of the Company.

The Company welcomes the views of and enquiries from the Shareholders. Enquiries to the Board or senior management of the Company will be dealt with in an informative and timely manner.

COMMUNICATION POLICY WITH SHAREHOLDERS AND INVESTOR RELATIONS

The Company considers that effective communication with Shareholders is essential for enhancing investor relations and understanding of the Group's business, performance and strategies. The Company also recognises the importance of timely and non-selective disclosure of its information, which will enable Shareholders and investors to make informed investment decisions. The Company establishes an investor relations department and liaison mailbox (asiainfo@iprogilvy.com), which is responsible for providing Shareholders and investors with the necessary information and services. It maintains proactive communications with Shareholders, investors and other capital market participants, which enable Shareholders and investors to fully understand the Company's operation and development, by various means such as participating in domestic and foreign investor exchanges, performance conferences, press conferences, telephone conferences and investment analysts meetings. In addition, the Investor Relations Department of the Company consistently monitors the dynamics of the capital market; provides timely feedback, investor perspectives and opinions to the management on the capital market situation through regular reports and other forms of communication and facilitates two-way communication between the Company and its investors.

In 2024, the Company participated in a total of 15 investor conferences organised by domestic and international investment banks, the number of attendances exceeded the scale before the pandemic. The Company hosted both online and offline annual and mid-term results investor briefings and press conferences in Hong Kong. It also conducted post-results centres roadshows. Additionally, the Company organised several non-deal roadshows in major financial centers such as Singapore, Hong Kong, Shanghai, and Shenzhen, facilitating direct interactions with local investors. The Company also invited investors and analysts to visit its exhibition area at the Mobile World Congress in Shanghai, fostering communication and interaction between analysts, investors, media, and the Company's management.

The annual general meeting of the Company provides an opportunity for Shareholders to communicate directly with the Directors. The chairman of the Company and the chairman of each of the Board Committees or their authorised representative will attend the annual general meetings to answer Shareholders' questions. The auditor will also attend the annual general meetings to answer questions about the conduct of the audit, the preparation and content of the auditor's report, the accounting policies and auditor independence. Any email from our Shareholders to the aforesaid liaison mailbox to make enquiry to the Board are also welcome.

To promote effective communication, the Company adopts a Shareholders' communication policy which aims at establishing a two-way relationship and communication between the Company and the Shareholders and maintains a website at www.asiainfo.com, where up-to-date information on the Company's business operations and developments, financial information, corporate governance practices and other information are available for public access. In 2024, the Company continues to enrich and update the content on the Investor Relations website, such as upgrading visual financial data, providing an Investor Calendar, independently showcasing ESG reports, and Investor Relations Overview functions.

During the Reporting Period, the Company has reviewed the implementation and effectiveness of the Shareholders' communication policy. After evaluating and considering the actual communication circumstances between the Company and Shareholders during the Reporting Period, the Company is of the opinion that (i) the Company has implemented the policy properly; and (ii) the policy can effectively facilitate the communication between the Company and Shareholders.

AMENDMENT TO CONSTITUTIONAL DOCUMENT

During the Reporting Period, the Company did not make any amendments to the Articles of Association. The Articles of Association is available on the websites of the Stock Exchange and the Company.



INDEPENDENT AUDITOR'S REPORT



TO THE SHAREHOLDERS OF ASIAINFO TECHNOLOGIES LIMITED

(Incorporated in the British Virgin Islands with limited liability)

OPINION

We have audited the consolidated financial statements of AsiaInfo Technologies Limited (the "Company") and its subsidiaries (collectively referred to as the "Group") set out on pages 100 to 195, which comprise the consolidated statement of financial position as at 31 December 2024, the consolidated statement of profit or loss and other comprehensive income, the consolidated statement of changes in equity and the consolidated statement of cash flows for the year then ended and notes, comprising material accounting policy information and other explanatory information.

In our opinion, the consolidated financial statements give a true and fair view of the consolidated financial position of the Group as at 31 December 2024, and of its consolidated financial performance and its consolidated cash flows for the year then ended in accordance with Hong Kong Financial Reporting Standards ("HKFRSs") issued by the Hong Kong Institute of Certified Public Accountants ("HKICPA") and have been properly prepared in compliance with the disclosure requirements of the Hong Kong Companies Ordinance.

BASIS FOR OPINION

We conducted our audit in accordance with Hong Kong Standards on Auditing ("HKSAs") issued by the HKICPA. Our responsibilities under those standards are further described in the Auditor's Responsibilities for the Audit of the Consolidated Financial Statements section of our report. We are independent of the Group in accordance with the HKICPA's Code of Ethics for Professional Accountants ("the Code") together with any ethical requirements that are relevant to our audit of the consolidated financial statements in the British Virgin Islands, and we have fulfilled our other ethical responsibilities in accordance with these requirements and the Code. We believe that the audit evidence we have obtained is sufficient and appropriate to provide a basis for our opinion.

KEY AUDIT MATTERS

Key audit matters are those matters that, in our professional judgement, were of most significance in our audit of the consolidated financial statements of the current period. These matters were addressed in the context of our audit of the consolidated financial statements as a whole, and in forming our opinion thereon, and we do not provide a separate opinion on these matters.

KEY AUDIT MATTERS (Continued)

Revenue: Recognition of revenue from software products and related deployment services

Refer to Note 3 to the consolidated financial statements and the accounting policies in Note 1(v).

The key audit matter

A significant portion of the Group's revenue comes from the provision of software products and related services, which is recognised over time based on the stage of completion of a contract by reference to the proportion of costs incurred relative to the estimated total costs to completion.

We identified revenue recognition of software products and related deployment services as a key audit matter due to the involvement of significant management judgement in estimating total contract costs of each contract.

How the matter was addressed in our audit

Our audit procedures on revenue recognised over time based on the stage of completion of contracts included the following:

- Assessing the design, implementation and operating effectiveness of the Group's key internal controls over revenue recognition of software products and related deployment services, with the assistance of our internal information technology specialist;
- Agreeing the costs incurred to date to the relevant supporting source documents, agreeing the total sales contract sum to the signed contracts, and tracing the estimated total costs to the approved project budgets on a sample basis;
- Assessing the mathematical accuracy of management's calculation of the percentage of completion and the relevant revenue recognised;
- Inspecting, on a sample basis, the completion reports or other evidence for projects completed in the current year; and
- Comparing, on a sample basis, the actual costs incurred for completed contracts to the estimation of total costs, identifying any significant variance and inquiring with management for the reason.



INDEPENDENT AUDITOR'S REPORT

KEY AUDIT MATTERS (Continued)

Goodwill: Impairment assessment of goodwill

Refer to Note 15 to the consolidated financial statements and the accounting policies in Note 1(f).

The key audit matter

As at 31 December 2024, the carrying value of goodwill amounted to RMB1,932,246,000.

Impairment of goodwill is assessed annually by the management by comparing the recoverable amount and carrying amount of the relevant cash-generating unit at the end of the reporting period. The recoverable amount is determined by the management based on the higher of the fair value less costs of disposal and value in use. The management engaged an external valuer to determine the recoverable amount of the relevant cash-generating unit, which involved assumptions such as discount rate and the forecasts of future revenue growth rates and gross margins used in the estimated future cash flow.

We identified impairment of goodwill as a key audit matter because of the magnitude of the carrying amount of goodwill and the impairment assessments prepared by the management contain certain judgements which could be subject to the management bias in their selection.

How the matter was addressed in our audit

Our audit procedures to the management's impairment assessment of goodwill included the following:

- Assessing the design, implementation and operating effectiveness of the Group's key control over the management's impairment assessment on goodwill;
- Evaluating the competence, capability and objectivity of the external valuer engaged by the management to perform the calculation of the recoverable amount;
- Checking the mathematical accuracy of the calculation of the recoverable amount included in the valuation report prepared by the external valuer;
- With the assistance of our internal valuation specialist, assessing the appropriateness of the methodology adopted in determining the recoverable amount and evaluating the discount rate used in the discounted cash flow model by comparing with the industry practice:
- Evaluating the key assumptions used in the estimated future cash flow, including forecasts of future revenue growth rates and gross margins, by comparing with historical performance, forecast approved by the management and where appropriate, referencing to benchmarking companies, where appropriate;
- Evaluating the sensitivity analyses, where appropriate, for key assumptions adopted in the discounted cashflow forecasts and whether there was any indication of the management bias;
- Comparing significant assumptions included in the discounted cash flow forecasts prepared in the prior year with the current year's performance to assess how accurate the prior year's cash flow forecasts were and making enquiries of the management as to the reasons for any significant variations identified and whether there was any indication of the management bias; and
- Assessing the disclosures in the consolidated financial statements in respect of the impairment assessments of goodwill with reference to the requirements of the prevailing accounting standards.

INFORMATION OTHER THAN THE CONSOLIDATED FINANCIAL STATEMENTS AND AUDITOR'S REPORT THEREON

The directors are responsible for the other information. The other information comprises all the information included in the annual report, other than the consolidated financial statements and our auditor's report thereon.

Our opinion on the consolidated financial statements does not cover the other information and we do not express any form of assurance conclusion thereon.

In connection with our audit of the consolidated financial statements, our responsibility is to read the other information and, in doing so, consider whether the other information is materially inconsistent with the consolidated financial statements or our knowledge obtained in the audit or otherwise appears to be materially misstated.

If, based on the work we have performed, we conclude that there is a material misstatement of this other information, we are required to report that fact. We have nothing to report in this regard.

RESPONSIBILITIES OF DIRECTORS FOR THE CONSOLIDATED FINANCIAL STATEMENTS

The directors are responsible for the preparation of the consolidated financial statements that give a true and fair view in accordance with HKFRSs issued by the HKICPA and the disclosure requirements of the Hong Kong Companies Ordinance, and for such internal control as the directors determine is necessary to enable the preparation of consolidated financial statements that are free from material misstatement, whether due to fraud or error.

In preparing the consolidated financial statements, the directors are responsible for assessing the Group's ability to continue as a going concern, disclosing, as applicable, matters related to going concern and using the going concern basis of accounting unless the directors either intend to liquidate the Group or to cease operations, or have no realistic alternative but to do so

The directors are assisted by the Audit Committee in discharging their responsibilities for overseeing the Group's financial reporting process.

AUDITOR'S RESPONSIBILITIES FOR THE AUDIT OF THE CONSOLIDATED FINANCIAL STATEMENTS

Our objectives are to obtain reasonable assurance about whether the consolidated financial statements as a whole are free from material misstatement, whether due to fraud or error, and to issue an auditor's report that includes our opinion. This report is made solely to you, as a body, and for no other purpose. We do not assume responsibility towards or accept liability to any other person for the contents of this report.

Reasonable assurance is a high level of assurance but is not a guarantee that an audit conducted in accordance with HKSAs will always detect a material misstatement when it exists. Misstatements can arise from fraud or error and are considered material if, individually or in the aggregate, they could reasonably be expected to influence the economic decisions of users taken on the basis of these consolidated financial statements.



AUDITOR'S RESPONSIBILITIES FOR THE AUDIT OF THE CONSOLIDATED FINANCIAL STATEMENTS (Continued)

As part of an audit in accordance with HKSAs, we exercise professional judgement and maintain professional scepticism throughout the audit. We also:

- Identify and assess the risks of material misstatement of the consolidated financial statements, whether due to fraud
 or error, design and perform audit procedures responsive to those risks, and obtain audit evidence that is sufficient
 and appropriate to provide a basis for our opinion. The risk of not detecting a material misstatement resulting from
 fraud is higher than for one resulting from error, as fraud may involve collusion, forgery, intentional omissions,
 misrepresentations, or the override of internal control.
- Obtain an understanding of internal control relevant to the audit in order to design audit procedures that are appropriate
 in the circumstances, but not for the purpose of expressing an opinion on the effectiveness of the Group's internal
 control.
- Evaluate the appropriateness of accounting policies used and the reasonableness of accounting estimates and related disclosures made by the directors.
- Conclude on the appropriateness of the directors' use of the going concern basis of accounting and, based on the audit evidence obtained, whether a material uncertainty exists related to events or conditions that may cast significant doubt on the Group's ability to continue as a going concern. If we conclude that a material uncertainty exists, we are required to draw attention in our auditor's report to the related disclosures in the consolidated financial statements or, if such disclosures are inadequate, to modify our opinion. Our conclusions are based on the audit evidence obtained up to the date of our auditor's report. However, future events or conditions may cause the Group to cease to continue as a going concern.
- Evaluate the overall presentation, structure and content of the consolidated financial statements, including the disclosures, and whether the consolidated financial statements represent the underlying transactions and events in a manner that achieves fair presentation.
- Plan and perform the group audit to obtain sufficient appropriate audit evidence regarding the financial information of
 the entities or business units within the Group as a basis for forming an opinion on the group financial statements.
 We are responsible for the direction, supervision and review of the audit work performed for purposes of the group
 audit. We remain solely responsible for our audit opinion.

We communicate with the Audit Committee regarding, among other matters, the planned scope and timing of the audit and significant audit findings, including any significant deficiencies in internal control that we identify during our audit.

We also provide the Audit Committee with a statement that we have complied with relevant ethical requirements regarding independence and communicate with them all relationships and other matters that may reasonably be thought to bear on our independence and, where applicable, actions taken to eliminate threats or safeguards applied.

AUDITOR'S RESPONSIBILITIES FOR THE AUDIT OF THE CONSOLIDATED FINANCIAL STATEMENTS (Continued)

From the matters communicated with the Audit Committee, we determine those matters that were of most significance in the audit of the consolidated financial statements of the current period and are therefore the key audit matters. We describe these matters in our auditor's report unless law or regulation precludes public disclosure about the matter or when, in extremely rare circumstances, we determine that a matter should not be communicated in our report because the adverse consequences of doing so would reasonably be expected to outweigh the public interest benefits of such communication.

The engagement partner on the audit resulting in this independent auditor's report is Yu Wai Sum.

KPMG

Certified Public Accountants

8th Floor, Prince's Building 10 Chater Road Central, Hong Kong

10 March 2025



CONSOLIDATED STATEMENT OF PROFIT OR LOSS AND OTHER COMPREHENSIVE INCOME

For the year ended 31 December 2024 (Expressed in thousands of Renminbi, unless otherwise stated)

] >>>		2024	2023
	Note	RMB'000	RMB'000
Revenue	3	6,645,689	7,890,620
Cost of sales	3	(4,161,779)	(4,915,384)
Gross profit		2,483,910	2,975,236
Other income	4	67,162	124,980
mpairment losses under expected credit loss model,		(470.700)	(445.707)
net of reversal Other gains and losses	5	(172,768) (32,903)	(115,797) (271,624)
Selling and marketing expenses	Ü	(526,225)	(624,273)
Administrative expenses		(333,843)	(326,286)
Research and development (" R&D ") expenses		(905,248)	(1,094,914)
Share of results of associates		19,834	(13,718)
Finance costs	6	(14,148)	(14,841)
Profit before tax		585,771	638,763
Income tax expenses	7	(70,081)	(126,451)
		()// /	, . ,
Profit for the year	8	515,690	512,312
Item that will not be reclassified to profit or loss: Changes in the fair value of financial assets measured at fair value through other comprehensive income ("FVOCI")		(13,023)	8,018
Item that may be reclassified subsequently to profit or loss: Exchange differences arising on translation of foreign operations		(526)	(4,686)
Other comprehensive income for the year		(13,549)	3,332
Total comprehensive income for the year		502,141	515,644
Profit for the year attributable to:			
Equity holders of the Company Non-controlling interests		544,917 (29,227)	533,008
Non-controlling interests		(25,227)	(20,696)
Total comprehensive income for the year attributable to:			
Equity holders of the Company		531,368	535,867
Non-controlling interests		(29,227)	(20,223)
Earnings per share — Basic (RMB)	10	0.60	0.58
— Diluted (RMB)	10	0.59	0.58

The notes on pages 106 to 195 form part of these financial statements. Details of dividends payable to equity holders of the Company attributable to the profit for the year are set out in Note 9.

CONSOLIDATED STATEMENT OF FINANCIAL POSITION

As at 31 December 2024 (Expressed in thousands of Renminbi)

		2024	202
	Note	RMB'000	RMB'00
on-current assets			
Property, plant and equipment	12	200 200	275,50
	13	290,290 232,614	255,77
Right-of-use assets	13		
Intangible assets		78,035	70,90
Goodwill	15	1,932,246	1,932,24
Investments in associates	16	45,989	72,11
Financial assets measured at fair value through profit or loss			0= 44
("FVTPL")	21	70,751	25,11
Financial assets measured at FVOCI	21	41,577	58,61
Deferred tax assets	26	131,381	155,78
Restricted bank deposits	23	430	10
Other non-current assets		38,078	39,74
		2,861,391	2,885,90
urrent assets			
Inventories	20	274,752	101,53
Trade and notes receivables	17	2,065,075	1,513,03
Prepayments, deposits and other receivables	18	318,974	265,11
Contract assets	19	2,931,980	3,105,93
Financial assets measured at FVTPL	21		
	34	179,217	363,00 18,17
Amounts due from related parties		21,949	
Restricted bank deposits	23	200,747	172,84
Term deposits Cash and cash equivalents	23 23	27,781 1,618,100	246,21 2,612,71
		7,638,575	8,398,63
urrent liabilities			
Trade and notes payables	24	1,103,714	993,61
Contract liabilities	19	294,475	212,91
Deposits received, accrued expenses and other payables	25	1,640,373	2,655,54
Amounts due to related parties	34	11,935	3,64
Income tax payable		339,616	360,51
Lease liabilities	13	71,502	63,58
		3,461,615	4,289,82
let current assets		4,176,960	4,108,80



CONSOLIDATED STATEMENT OF FINANCIAL POSITION

As at 31 December 2024 (Expressed in thousands of Renminbi)

>>> >			
		2024	2023
	Note	RMB'000	RMB'000
Total assets less current liabilities		7,038,351	6,994,708
Non-current liabilities			
Deferred tax liabilities	26	309,985	280,500
Lease liabilities	13	87,167	113,809
		397,152	394,309
NET ASSETS		6,641,199	6,600,399
Capital and reserves			
Share capital	28	_	_
Reserves		6,682,425	6,615,739
Equity attributable to equity holders of the Company		6,682,425	6,615,739
Non-controlling interests		(41,226)	(15,340)
TOTAL EQUITY		6,641,199	6,600,399

The consolidated financial statements on pages 100 to 195 were approved and authorised for issue by the Board of Directors on 10 March 2025 and are signed on its behalf by:

Dr. Tian Suning

Director

Mr. Gao Nianshu

Director

The notes on pages 106 to 195 form part of these financial statements.

CONSOLIDATED STATEMENT OF CHANGES IN EQUITY

For the year ended 31 December 2024 (Expressed in thousands of Renminbi)

>>>	Attributable to equity holders of the Company										
	Share capital RMB'000	Share premium RMB'000		Translation reserve RMB'000	Statutory surplus reserve ⁽ⁱ⁾ RMB'000	Fair value reserve RMB'000	Other reserves RMB'000	Retained profits RMB'000	Sub-total RMB'000	Non- controlling interests RMB'000	Total equity RMB'000
At 1 January 2024	-	2,367,119	263,344	(26,357)	196,038	3,464	1,659,172	2,152,959	6,615,739	(15,340)	6,600,399
Profit for the year Other comprehensive income	_	_	- -	(526)	_	(13,023)		544,917 —	544,917 (13,549)	(29,227)	515,690 (13,549)
Total comprehensive income Capital injections Pageonation of anythin patient has a based payments			_	(526) —	_	(13,023) —		544,917 —	531,368 —	(29,227) 659	502,141 659
Recognition of equity-settled share-based payments (Note 32) Lapse of share options and restricted stock units		_	_	_	_	_	92,677 (51,381)	_ 51,381	92,677 —	_	92,677 —
Dividends approved in respect of the previous year (Note 9) Acquisition of additional equity interests in a subsidiary Purchase of shares for share award scheme (Note 29)	- - -	- (193,495)	(2,682)		-	- - -	_ _ _	(361,182)	(361,182) (2,682) (193,495)	2,682 —	(361,182) — (193,495)
Vesting of restricted stock units (Note 32) Transfer to statutory surplus reserve		89,006	_	_ _	_ 500	_ _	(89,006) —	_ (500)	-	_ _	-
Other changes in equity for the year	_	(104,489)	(2,682)	_	500	-	(47,710)	(310,301)	(464,682)	3,341	(461,341)
At 31 December 2024	_	2,262,630	260,662	(26,883)	196,538	(9,559)	1,611,462	2,387,575	6,682,425	(41,226)	6,641,199

>>>											
		Attributable to equity holders of the Company									
	Share capital RMB'000	Share premium RMB'000	Merger reserve RMB'000	Translation reserve RMB'000	Statutory surplus reserve ⁽¹⁾ RMB'000	Fair value reserve RMB'000	Other reserves RMB'000	Retained profits RMB'000	Sub-total RMB'000	Non- controlling interests RMB'000	Total equity RMB'000
At 1 January 2023		2,236,362	285,200	(21,661)	191,189	(4,091)	1,641,480	2,467,104	6,795,583	10,056	6,805,639
Profit for the year Other comprehensive income		_	_	(4,696)	_	— 7,555	_	533,008	533,008 2,859	(20,696) 473	512,312 3,332
Total comprehensive income Recognition of equity-settled share-based payments	_	-	-	(4,696)	-	7,555	-	533,008	535,867	(20,223)	515,644
(Note 32) Lapse of share options and restricted stock units	_	_	_	_	_	_	101,648 (5,594)	5,594	101,648 —	_	101,648
Dividends approved in respect of the previous year and the special dividends declared in current year (Note 9)	_	_	- (04.050)	_	_	_	_	(847,898)	(847,898)		(847,898)
Acquisition of additional equity interests in subsidiaries Purchase of shares for share award scheme (Note 29)	_	(9,648)	(21,856)	_	_	_	(50,500)	_	(21,856) (9,648)	(5,173)	(27,029) (9,648)
Vesting of restricted stock units (Note 32) Exercise of share options (Note 32) Transfer to statutory surplus reserve	_	58,598 81,807 —	_	_	- 4,849	_	(58,598) (19,764)	(4,849)	62,043	_	62,043
Other changes in equity for the year		130,757	(21,856)		4,849		17,692	(847,153)	(715,711)	(5,173)	(720,884)
At 31 December 2023		2,367,119	263,344	(26,357)	196,038	3,464	1,659,172	2,152,959	6,615,739	(15,340)	6,600,399

Note:

(i) In accordance with the articles of association of all subsidiaries established in the People's Republic of China (the "PRC"), the PRC subsidiaries are required to set aside 10% of their profit after tax as per statutory financial statements determined under the PRC laws and regulations for the statutory surplus reserve fund until the reserve reaches 50% of their registered capital. Transfer to this reserve must be made before distributing dividends to equity owners of the subsidiaries. The statutory surplus reserve can be used to make up previous years' losses, expand the existing operations or convert into additional capital of the respective subsidiaries.

The notes on pages 106 to 195 form part of these financial statements.



CONSOLIDATED STATEMENT OF CASH FLOWS

For the year ended 31 December 2024 (Expressed in thousands of Renminbi)

		_
J ***	2024	2023
	RMB'000	RMB'000
	THIE GOO	111011111111111111111111111111111111111
Operating activities		
Profit before tax	585,771	638,763
Adjustments for:		
Depreciation of property, plant and equipment	40,583	46,717
Depreciation of right-of-use assets	90,073	95,066
Amortisation of intangible assets	9,554	27,296
Impairment losses on goodwill and intangible assets	43,467	287,534
Net losses on disposal of property, plant and equipment and intangible assets	527	269
Finance costs	14,148	14,841
Net foreign exchange gain	(1,728)	(6,731
	(1,720)	(0,731
Interest income on cash and cash equivalents, restricted bank deposits and term deposits	(24.972)	(42.202
·	(24,873)	(42,282
Net gains on disposal of financial assets measured at FVTPL	(6,438)	(12,002
Changes in fair value of financial assets measured at FVTPL	(2,042)	(5,740
Interest income from related parties	(40.024)	(3,424
Share of results of associates	(19,834)	13,718
Write-down of inventories	40,449	115 703
Impairment losses under expected credit loss model, net of reversal	172,768	115,797
Share-based payment expenses	92,677	101,648
Others	_	783
Changes in working capital:	(400,000)	(00.000
Increase in inventories	(169,220)	(38,838
Increase in trade and notes receivables	(607,293)	(290,555
Increase in prepayments, deposits and other receivables	(99,364)	(61,872
Decrease/(increase) in contract assets	114,687	(584,933
(Increase)/decrease in amounts due from related parties	(3,770)	81,870
Decrease/(increase) in other non-current assets	1,667	(3,044
Increase/(decrease) in amounts due to related parties	8,290	(13,549
Increase in trade and notes payables	109,931	293,528
Increase/(decrease) in contract liabilities	80,107	(99,250
Increase in restricted bank deposits	(24,803)	(9
(Decrease)/increase in deposits received, accrued expenses and	(= - =)	
other payables	(515,813)	44,636
ash (used in)/generated from operating activities	(70,479)	600,237
ncome taxes paid	(33,066)	(18,735
let cash (used in)/generated from operating activities	(103,545)	581,502

CONSOLIDATED STATEMENT OF CASH FLOWS

For the year ended 31 December 2024 (Expressed in thousands of Renminbi)

) >>>		
	2024	2023
	RMB'000	RMB'000
Investing activities		
Investing activities	(400, 402)	(07.007)
Purchases of property, plant and equipment and intangible assets	(100,482)	(97,887)
Acquisition of investment in associates	(245)	(1,750)
Purchases of financial assets measured at FVTPL	(996,394)	(2,035,488)
Proceeds on disposal of property, plant and equipment	74	150
Proceeds on disposal of financial assets measured at FVTPL	1,186,901	2,377,184
Placement of term deposits	(163,267)	(126,530)
Withdrawal of term deposits	383,127	311,051
Loans provided to related parties	_	(7,100)
Interest received on hold of bank balance and deposits	5,574	36,670
Other cash flows arising from investing activities	495	(5,328)
Net cash generated from investing activities	315,783	450,972
Financing activities		
Capital element of lease rentals paid	(84,738)	(91,009)
Interest element of lease rentals paid	(10,250)	(11,799)
Proceeds from issue of shares under share option schemes	_	67,918
Proceeds from discounted bills payable	_	29,808
Payment for discounted bills payable	(30,000)	20,000
Payment for repurchase of shares	(193,495)	(9,648)
Dividends paid	(874,723)	(338,938)
•		(336,936)
Acquisition of additional interests in a subsidiary	(24,538)	_
Other cash flows arising from financial activities	10,046	
Net cash used in financing activities	(1,207,698)	(353,668)
Net (decrease)/increase in cash and cash equivalents	(995,460)	678,806
•		
Cash and cash equivalents at 1 January Effect of exchange rate changes	2,612,771 789	1,933,250 715
Effect of exchange rate changes	769	/15
Cash and cash equivalents at 31 December	1,618,100	2,612,771

The notes on pages 106 to 195 form part of these financial statements.



NOTES TO THE CONSOLIDATED FINANCIAL STATEMENTS

For the year ended 31 December 2024 (Expressed in thousands of Renminbi, unless otherwise stated)

1 MATERIAL ACCOUNTING POLICIES

(a) Statement of compliance

These financial statements have been prepared in accordance with all applicable Hong Kong Financial Reporting Standards (HKFRSs), which collective term includes all applicable individual Hong Kong Financial Reporting Standards, Hong Kong Accounting Standards (HKASs) and Interpretations issued by the Hong Kong Institute of Certified Public Accountants (HKICPA), and the disclosure requirements of the Hong Kong Companies Ordinance. These financial statements also comply with the applicable disclosure provisions of the Rules Governing the Listing of Securities on The Stock Exchange of Hong Kong Limited. Material accounting policies adopted by the Group are disclosed below.

The HKICPA has issued certain amendments to HKFRSs that are first effective or available for early adoption for the current accounting period of the Group. Note 1(c) provides information on any changes in accounting policies resulting from initial application of these developments to the extent that they are relevant to the Group for the current accounting period reflected in these financial statements.

(b) Basis of preparation of the financial statements

The consolidated financial statements for the year ended 31 December 2024 comprise the Company and its subsidiaries (together referred to as the "**Group**") and the Group's interest in associates. The measurement basis used in the preparation of the financial statements is the historical cost basis except that the following assets and liabilities are stated at their fair value as explained in the accounting policies set out below.

The preparation of financial statements in conformity with HKFRSs requires the management to make judgements, estimates and assumptions that affect the application of policies and reported amounts of assets, liabilities, income and expenses. The estimates and associated assumptions are based on historical experience and various other factors that are believed to be reasonable under the circumstances, the results of which form the basis of making the judgements about carrying values of assets and liabilities that are not readily apparent from other sources. Actual results may differ from these estimates.

The estimates and underlying assumptions are reviewed on an ongoing basis. Revisions to accounting estimates are recognised in the period in which the estimate is revised if the revision affects only that period, or in the period of the revision and future periods if the revision affects both current and future periods.

Judgements made by the management in the application of HKFRSs that have significant effect on the financial statements and major sources of estimation uncertainty are discussed in note 2.

FINANCIAL STATEMENTS

For the year ended 31 December 2024 (Expressed in thousands of Renminbi, unless otherwise stated)

1 MATERIAL ACCOUNTING POLICIES (Continued)

(c) Changes in accounting policies

(i) Changes in new accounting policies effective during the year

The HKICPA have issued the following amendments to HKFRSs and HKASs that are first effective for the current accounting period of the Group:

- Amendments to HKAS 1, Presentation of financial statements Classification of liabilities as current or non-current ("2020 amendments") and amendments to HKAS 1, Presentation of financial statements Non-current liabilities with covenants ("2022 amendments")
- Amendments to HKFRS 16, Leases Lease liability in a sale and leaseback
- Amendments to HKAS 7, Statement of cash flows and HKFRS 7, Financial instruments: Disclosures
 Supplier finance arrangements

None of these developments have had a material effect on how the Group's results and financial position for the current period have been prepared or presented. The Group has not applied any new standard or interpretation that is not yet effective for the current accounting period.

(ii) Possible impact of new and amended standards issued but not yet effective for the year ended 31 December 2024

Up to the date of issue of these financial statements, the HKICPA has issued a number of new or amended standards, which are not yet effective for the year ended 31 December 2024 and which have not been adopted in these financial statements. These developments include the following which may be relevant to the Group.

Effective for accounting periods beginning on or after

Amendments to HKAS 21, The effects of changes in foreign exchange rates — Lack of exchangeability	1 January 2025
Amendments to HKFRS 9, Financial instruments and HKFRS 7, Financial	1 January 2026
instruments: disclosures — Amendments to the classification and	1 January 2020
measurement of financial instruments	
	1 January 2026
Annual improvements to HKFRS Accounting Standards — Volume 11	1 January 2026
HKFRS 18, Presentation and disclosure in financial statements	1 January 2027
HKFRS 19, Subsidiaries without public accountability: disclosures	1 January 2027

The Group is in the process of making an assessment of what the impact of these developments is expected to be in the period of initial application. So far it has concluded that the adoption of them is unlikely to have a significant impact on the consolidated financial statements.



NOTES TO THE CONSOLIDATED FINANCIAL STATEMENTS

For the year ended 31 December 2024 (Expressed in thousands of Renminbi, unless otherwise stated)

1 MATERIAL ACCOUNTING POLICIES (Continued)

(d) Subsidiaries and non-controlling interests

(i) Subsidiaries

Subsidiaries are entities controlled by the Group. The Group controls an entity when it is exposed to, or has rights to, variable returns from its involvement with the entity and has the ability to affect those returns through its power over the entity. The financial statements of subsidiaries are included in the consolidated financial statements from the date on which control commences until the date on which control ceases.

Intra-group balances and transactions, and any unrealised income and expenses (except for foreign currency transaction gains or losses) arising from intra-group transactions, are eliminated. Unrealised losses resulting from intra-group transactions are eliminated in the same way as unrealised gains, but only to the extent that there is no evidence of impairment.

For each business combination, the Group can elect to measure any non-controlling interests ("NCI") either at fair value or at the NCI's proportionate share of the subsidiary's net identifiable assets. NCI are presented in the consolidated statement of financial position within equity, separately from equity attributable to the equity shareholders of the Company. NCI in the results of the Group are presented on the face of the consolidated statement of profit or loss and other comprehensive income as an allocation of the total profit or loss and total comprehensive income for the year between NCI and the equity shareholders of the Company.

Changes in the Group's interests in a subsidiary that do not result in a loss of control are accounted for as equity transactions.

When the Group loses control of a subsidiary, it derecognises the assets and liabilities of the subsidiary, and any related NCI and other components of equity. Any resulting gain or loss is recognised in profit or loss. Any interest retained in that former subsidiary is measured at fair value when control is lost.

In the Company's statement of financial position, an investment in a subsidiary is stated at cost less impairment losses (see note 1(I)), unless it is classified as held for sale (or included in a disposal group classified as held for sale).

FINANCIAL STATEMENTS

For the year ended 31 December 2024 (Expressed in thousands of Renminbi, unless otherwise stated)

1 MATERIAL ACCOUNTING POLICIES (Continued)

(d) Subsidiaries and non-controlling interests (Continued)

(ii) Business combination other than under common control

The Group accounts for business combinations using the acquisition method when the acquired set of activities and assets meets the definition of a business and control is transferred to the Group. In determining whether a particular set of activities and assets is a business, the Group assesses whether the set of assets and activities acquired includes, at a minimum, an input and substantive process and whether the acquired set has the ability to produce outputs.

The consideration transferred for the acquisition of a subsidiary includes the fair values of the assets transferred, the liabilities incurred to the former owners of the acquiree, the equity interests issued by the Group and the fair value of any asset or liability resulting from a contingent consideration arrangement. Identifiable assets acquired and liabilities and contingent liabilities assumed in a business combination are measured initially at their fair values at the acquisition date. Acquisition-related costs are expensed as incurred.

(e) Associates

An associate is an entity in which the Group or the Company has significant influence, but not control or joint control, over the financial and operating policies.

An investment in an associate is accounted for using the equity method, unless it is classified as held for sale (or included in a disposal group classified as held for sale). They are initially recognised at cost, which includes transaction costs.

Subsequently, the consolidated financial statements include the Group's share of the profit or loss and other comprehensive income ("OCI") of those investees, until the date on which significant influence or joint control ceases.



NOTES TO THE CONSOLIDATED FINANCIAL STATEMENTS

For the year ended 31 December 2024 (Expressed in thousands of Renminbi, unless otherwise stated)

1 MATERIAL ACCOUNTING POLICIES (Continued)

(e) Associates (Continued)

When the Group's share of losses exceeds its interest in the associate, the Group's interest is reduced to nil and recognition of further losses is discontinued except to the extent that the Group has incurred legal or constructive obligations or made payments on behalf of the investee. For this purpose, the Group's interest is the carrying amount of the investment under the equity method, together with any other long-term interests that in substance form part of the Group's net investment in the associate, after applying the expected credit loss ("**ECL(s)**") model to such other long-term interests where applicable.

Unrealised gains arising from transactions with equity-accounted investees are eliminated against the investment to the extent of the Group's interest in the investee. Unrealised losses are eliminated in the same way as unrealised gains, but only to the extent there is no evidence of impairment.

In the Company's statement of financial position, an investment in an associate is stated at cost less impairment losses (see note 1(I)), unless it is classified as held for sale (or included in a disposal group classified as held for sale).

(f) Goodwill

Goodwill arising on acquisition of businesses is measured at cost less accumulated impairment losses and is tested annually for impairment (see note 1(I)).

Impairment losses are recognised in profit or loss. They are allocated first to reduce the carrying amount of any goodwill allocated to the cash-generating units ("CGU"), and then to reduce the carrying amounts of the other assets in the CGU on a pro rata basis. An impairment loss in respect of goodwill is not reversed. For other assets, an impairment loss is reversed only to the extent that the resulting carrying amount does not exceed the carrying amount that would have been determined, net of depreciation or amortisation, if no impairment loss had been recognised.

(g) Other investments in securities

The Group's policies for investments in securities, other than investments in subsidiaries, associates and joint ventures, are set out below.

Investments in securities are recognised/derecognised on the date the Group commits to purchase/sell the investment. The investments are initially stated at fair value plus directly attributable transaction costs, except for those investments measured at fair value through profit or loss (FVTPL) for which transaction costs are recognised directly in profit or loss. For an explanation of how the Group determines fair value of financial instruments, see Note 31. These investments are subsequently accounted for as follows, depending on their classification.

FINANCIAL STATEMENTS

For the year ended 31 December 2024 (Expressed in thousands of Renminbi, unless otherwise stated)

1 MATERIAL ACCOUNTING POLICIES (Continued)

(g) Other investments in securities (Continued)

(i) Non-equity investments

Non-equity investments are classified into one of the following measurement categories:

- amortised cost, if the investment is held for the collection of contractual cash flows which represent solely payments of principal and interest. Expected credit losses, interest income calculated using the effective interest method, foreign exchange gains and losses are recognised in profit or loss.
 Any gain or loss on derecognition is recognised in profit or loss.
- fair value through other comprehensive income (FVOCI) recycling, if the contractual cash flows of the investment comprise solely payments of principal and interest and the investment is held within a business model whose objective is achieved by both the collection of contractual cash flows and sale. Expected credit losses, interest income (calculated using the effective interest method) and foreign exchange gains and losses are recognised in profit or loss and computed in the same manner as if the financial asset was measured at amortised cost. The difference between the fair value and the amortised cost is recognised in OCI. When the investment is derecognised, the amount accumulated in OCI is recycled from equity to profit or loss.
- fair value through profit or loss (FVTPL) if the investment does not meet the criteria for being measured at amortised cost or FVOCI (recycling). Changes in the fair value of the investment (including interest) are recognised in profit or loss.

(ii) Equity investments

An investment in equity securities is classified as FVTPL, unless the investment is not held for trading purposes and on initial recognition the Group makes an irrevocable election to designate the investment at FVOCI (non-recycling) such that subsequent changes in fair value are recognised in OCI. Such elections are made on an instrument-by-instrument basis, but may only be made if the investment meets the definition of equity from the issuer's perspective. If such election is made for a particular investment, at the time of disposal, the amount accumulated in the fair value reserve (non-recycling) is transferred to retained earnings and not recycled through profit or loss. Dividends from an investment in equity securities, irrespective of whether classified as measured at FVTPL or FVOCI, are recognised in profit or loss as other income.

(h) Derivative financial instruments

The Group holds derivative financial instruments to manage its foreign currency and interest rate risk exposures. Embedded derivatives are separated from the host contract and accounted for separately if the host contract is not a financial asset and certain criteria are met.

Derivatives are initially measured at fair value. Subsequently, they are measured at fair value with changes therein recognised in profit or loss, except where the derivatives qualify for cash flow hedge accounting or hedges of net investment in a foreign operation.



NOTES TO THE CONSOLIDATED FINANCIAL STATEMENTS

For the year ended 31 December 2024 (Expressed in thousands of Renminbi, unless otherwise stated)

1 MATERIAL ACCOUNTING POLICIES (Continued)

(i) Property, plant and equipment

Property, plant and equipment are stated at cost less accumulated depreciation and impairment losses (see note 1(I)).

Gains or losses arising from the retirement or disposal of an item of property, plant and equipment are determined as the difference between the net disposal proceeds and the carrying amount of the item and are recognised in profit or loss on the date of retirement or disposal.

Depreciation is calculated to write off the cost, less their estimated residual value, if any, using the straight-line method over their estimated useful lives as disclosed in Note 12.

(j) Intangible assets (other than goodwill)

Expenditure on research activities is recognised in profit or loss as incurred. Development expenditure is capitalised only if the expenditure can be measured reliably, the product or process is technically and commercially feasible, future economic benefits are probable and the Group intends to and has sufficient resources to complete development and to use or sell the resulting asset. Otherwise, it is recognised in profit or loss as incurred. Capitalised development expenditure is subsequently measured at cost less accumulated amortisation and any accumulated impairment losses.

Intangible assets that are acquired by the Group are stated at cost less accumulated amortisation (where the estimated useful life is finite) and impairment losses (see note 1(I)). Expenditure on internally generated goodwill and brands is recognised as an expense in the period in which it is incurred.

Amortisation of intangible assets with finite useful lives is charged to profit or loss on a straight-line basis over the assets' estimated useful lives. Intangible assets with finite useful lives are amortised from the date they are available for use and their estimated useful lives as disclosed in Note 14.

(k) Leased assets

At inception of a contract, the Group assesses whether the contract is, or contains, a lease. This is the case if the contract conveys the right to control the use of an identified asset for a period of time in exchange for consideration. Control is conveyed where the customer has both the right to direct the use of the identified asset and to obtain substantially all of the economic benefits from that use.

(i) As a lessee

Where the contract contains lease component and non-lease component, the Group has elected to separate non-lease components and accounts for each lease component as a single lease component for all leases.

At the lease commencement date, the Group recognises a right-of-use asset and a lease liability, except for leases that have a short lease term of 12 months or less, and leases of low-value items such as laptops and office furniture. When the Group enters into a lease in respect of a low-value item, the Group decides whether to capitalise the lease on a lease-by-lease basis. If not capitalised, the associated lease payments are recognised in profit or loss on a systematic basis over the lease term.

FINANCIAL STATEMENTS

For the year ended 31 December 2024 (Expressed in thousands of Renminbi, unless otherwise stated)

1 MATERIAL ACCOUNTING POLICIES (Continued)

(k) Leased assets (Continued)

(i) As a lessee (Continued)

Where the lease is capitalised, the lease liability is initially recognised at the present value of the lease payments payable over the lease term, discounted using the interest rate implicit in the lease or, if that rate cannot be readily determined, using a relevant incremental borrowing rate. After initial recognition, the lease liability is measured at amortised cost and interest expense is recognised using the effective interest method. Variable lease payments that do not depend on an index or rate are not included in the measurement of the lease liability and are charged to profit or loss as incurred.

The right-of-use asset recognised when a lease is capitalised is initially measured at cost, which comprises the initial amount of the lease liability adjusted for any lease payments made at or before the commencement date, plus any initial direct costs incurred and an estimate of costs to dismantle and remove the underlying asset or to restore the underlying asset or the site on which it is located, less any lease incentives received.

The lease liability is remeasured when there is a change in future lease payments arising from a change in an index or rate, or there is a change in the Group's estimate of the amount expected to be payable under a residual value guarantee, or if the Group changes its assessment of whether it will exercise a purchase, extension or termination option. When the lease liability is remeasured in this way, a corresponding adjustment is made to the carrying amount of the right-of-use asset, or is recorded in profit or loss if the carrying amount of the right-of-use asset has been reduced to zero.

The lease liability is also remeasured when there is a lease modification, which means a change in the scope of a lease or the consideration for a lease that is not originally provided for in the lease contract ("lease modification"), if such modification is not accounted for as a separate lease. In this case the lease liability is remeasured based on the revised lease payments and lease term using a revised discount rate at the effective date of the modification.

In the consolidated statement of financial position, the current portion of long-term lease liabilities is determined as the present value of contractual payments that are due to be settled within twelve months after the reporting period.

(ii) As a lessor

The Group determines at lease inception whether each lease is a finance lease or an operating lease. A lease is classified as a finance lease if it transfers substantially all the risks and rewards incidental to the ownership of an underlying assets to the lessee. Otherwise, the lease is classified as an operating lease.



For the year ended 31 December 2024 (Expressed in thousands of Renminbi, unless otherwise stated)

1 MATERIAL ACCOUNTING POLICIES (Continued)

- (I) Credit losses and impairment of assets
 - (i) Credit losses from financial instruments, contract assets and lease receivables

The Group recognises a loss allowance for ECLs on:

- financial assets measured at amortised cost (including cash and cash equivalents, trade receivables and other receivables;
- contract assets (see note 1(n));
- lease receivables.

Measurement of ECLs

ECLs are a probability-weighted estimate of credit losses. Generally, credit losses are measured as the present value of all expected cash shortfalls between the contractual and expected amounts.

The maximum period considered when estimating ECLs is the maximum contractual period over which the Group is exposed to credit risk.

ECLs are measured on either of the following bases:

- 12-month ECLs: these are the portion of ECLs that result from default events that are possible
 within the 12 months after the reporting date (or a shorter period if the expected life of the
 instrument is less than 12 months); and
- lifetime ECLs: these are the ECLs that result from all possible default events over the expected lives of the items to which the ECL model applies.

The Group measures loss allowances at an amount equal to lifetime ECLs, except for the following, which are measured at 12-months ECLs:

- financial instruments that are determined to have low credit risk at the reporting date; and
- other financial instruments (including loan commitments issued) for which credit risk (i.e. the risk
 of default occurring over the expected life of the financial instrument) has not increased
 significantly since initial recognition.

Loss allowances for trade receivables and contract assets are always measured at an amount equal to lifetime ECLs.

FINANCIAL STATEMENTS
For the year ended 31 December 2024

(Expressed in thousands of Renminbi, unless otherwise stated)

1 MATERIAL ACCOUNTING POLICIES (Continued)

- (I) Credit losses and impairment of assets (Continued)
 - (i) Credit losses from financial instruments, contract assets and lease receivables (Continued)

Significant increases in credit risk

When determining whether the credit risk of a financial instrument (including a loan commitment) has increased significantly since initial recognition and when measuring ECLs, the Group considers reasonable and supportable information that is relevant and available without undue cost or effort. This includes both quantitative and qualitative information and analysis, based on the Group's historical experience and informed credit assessment, that includes forward-looking information.

The Group assumes that the credit risk on a financial asset has increased significantly if it is more than 30 days past due.

For loan commitments, the date of initial recognition for the purpose of assessing ECLs is considered to be the date that the Group becomes a party to the irrevocable commitment. In assessing whether there has been a significant increase in credit risk since initial recognition of a loan commitment, the Group considers changes in the risk of default occurring on the loan to which the loan commitment relates.

The Group considers a financial asset to be in default when the debtor is unlikely to pay its credit obligations to the Group in full, without recourse by the Group to actions such as realising security (if any is held).

ECLs are remeasured at each reporting date to reflect changes in the financial instrument's credit risk since initial recognition. Any change in the ECL amount is recognised as an impairment gain or loss in profit or loss. The Group recognises an impairment gain or loss for all financial instruments with a corresponding adjustment to their carrying amount through a loss allowance account.



For the year ended 31 December 2024 (Expressed in thousands of Renminbi, unless otherwise stated)

1 MATERIAL ACCOUNTING POLICIES (Continued)

(I) Credit losses and impairment of assets (Continued)

i) Credit losses from financial instruments, contract assets and lease receivables (Continued)

Credit-impaired financial assets

At each reporting date, the Group assesses whether a financial asset is credit-impaired. A financial asset is credit-impaired when one or more events that have a detrimental impact on the estimated future cash flows of the financial asset have occurred.

Evidence that a financial asset is credit-impaired includes the following observable events:

- significant financial difficulties of the debtor;
- a breach of contract, such as a default or being more than 90 days past due;
- the restructuring of a loan or advance by the Group on terms that the Group would not consider otherwise;
- it is probable that the debtor will enter bankruptcy or other financial reorganisation; or
- the disappearance of an active market for a security because of financial difficulties of the issuer.

Write-off policy

The gross carrying amount of a financial asset, contract asset is written off to the extent that there is no realistic prospect of recovery. This is generally the case when the Group determines that the debtor does not have assets or sources of income that could generate sufficient cash flows to repay the amounts subject to the write-off.

Subsequent recoveries of an asset that was previously written off are recognised as a reversal of impairment in profit or loss in the period in which the recovery occurs.

(ii) Impairment of other non-current assets

At each reporting date, the Group reviews the carrying amounts of its non-financial assets (other than property carried at revalued amounts, investment property, inventories, contract assets and deferred tax assets) to determine whether there is any indication of impairment. If any such indication exists, then the asset's recoverable amount is estimated. Goodwill is tested annually for impairment.

For impairment testing, assets are grouped together into the smallest group of assets that generates cash inflows from continuing use that are largely independent of the cash inflows of other assets or cash-generating units ("CGU"s). Goodwill arising from a business combination is allocated to CGUs or groups of CGUs that are expected to benefit from the synergies of the combination.

For the year ended 31 December 2024 (Expressed in thousands of Renminbi, unless otherwise stated)

1 MATERIAL ACCOUNTING POLICIES (Continued)

(I) Credit losses and impairment of assets (Continued)

(ii) Impairment of other non-current assets (Continued)

The recoverable amount of an asset or CGU is the greater of its value in use and its fair value less costs of disposal. Value in use is based on the estimated future cash flows, discounted to their present value using a pre-tax discount rate that reflects current market assessments of the time value of money and the risks specific to the asset or CGU.

An impairment loss is recognised if the carrying amount of an asset or CGU exceeds its recoverable amount.

(m) Inventories

Inventories are stated at the lower of cost and net realisable value. Cost of inventories are determined by using specific identification of their individual costs. Net realisable value represents the estimated selling price for inventories less all estimated costs of completion and costs necessary to make the sale.

Other contract costs is the costs to fulfil a contract with a customer which are not capitalised as inventory, property, plant and equipment or intangible assets.

Costs to fulfil a contract are capitalised if the costs relate directly to an existing contract or to a specifically identifiable anticipated contract; generate or enhance resources that will be used to provide goods or services in the future; and are expected to be recovered. Otherwise, costs of fulfilling a contract, which are not capitalised as inventory, property, plant and equipment or intangible assets, are expensed as incurred.

Capitalised contract costs are stated at cost less impairment losses. Capitalised contract costs is recognised in profit or loss when the revenue to which the asset relates is recognised.

(n) Contract assets and contract liabilities

A contract asset is recognised when the Group recognises revenue (see note 1(v)) before being unconditionally entitled to the consideration under the terms in the contract. Contract assets are assessed for ECLs (see note 1(I)(i)) and are reclassified to receivables when the right to the consideration becomes unconditional (see note 1(o)).

A contract liability is recognised when the customer pays non-refundable consideration before the Group recognises the related revenue (see note 1(v)). A contract liability is also recognised if the Group has an unconditional right to receive non-refundable consideration before the Group recognises the related revenue. In such latter cases, a corresponding receivable is also recognised (see note 1(o)).

When the contract includes a significant financing component, the contract balance includes interest accrued under the effective interest method (see note 1(v)).



For the year ended 31 December 2024 (Expressed in thousands of Renminbi, unless otherwise stated)

1 MATERIAL ACCOUNTING POLICIES (Continued)

(o) Trade and other receivables

A receivable is recognised when the Group has an unconditional right to receive consideration and only the passage of time is required before payment of that consideration is due.

Trade receivables that do not contain a significant financing component are initially measured at their transaction price. Trade receivables that contain a significant financing component and other receivables are initially measured at fair value plus transaction costs. All receivables are subsequently stated at amortised cost (see note 1(I)(i)).

(p) Cash and cash equivalents

Cash and cash equivalents comprise cash at bank and on hand, demand deposits with banks and other financial institutions, and short-term, highly liquid investments that are readily convertible into known amounts of cash and which are subject to an insignificant risk of changes in value, having been within three months of maturity at acquisition. Bank overdrafts that are repayable on demand and form an integral part of the Group's cash management are also included as a component of cash and cash equivalents for the purpose of the consolidated cash flow statement. Cash and cash equivalents are assessed for ECL (see note 1(l)(i)).

(q) Trade and other payables

Trade and other payables are initially recognised at fair value. Subsequent to initial recognition, trade and other payables are stated at amortised cost unless the effect of discounting would be immaterial, in which case they are stated at invoice amounts.

(r) Interest-bearing borrowings

Interest-bearing borrowings are measured initially at fair value less transaction costs. Subsequently, these borrowings are stated at amortised cost using the effective interest method.

(s) Employee benefits

(i) Short-term employee benefits

Short-term employee benefits are expensed as the related service is provided. A liability is recognised for the amount expected to be paid if the Group has a present legal or constructive obligation to pay this amount as a result of past service provided by the employee and the obligation can be estimated reliably.

Obligations for contributions to defined contribution retirement plans are expensed as the related service is provided.

For the year ended 31 December 2024 (Expressed in thousands of Renminbi, unless otherwise stated)

1 MATERIAL ACCOUNTING POLICIES (Continued)

(s) Employee benefits (Continued)

(ii) Retirement benefits scheme

In accordance with the rules and regulations in the PRC, the PRC based employees of the Group participate in various defined contribution retirement benefit plans organised by the relevant municipal and provincial governments in the PRC under which the Group and the PRC based employees are required to make monthly contributions to these plans calculated as a percentage of the employees' salaries.

The municipal and provincial governments undertake to assume the retirement benefit obligations of all existing and future retired PRC based employees' payable under the plans described above. Other than the monthly contributions, the Group has no further obligation for the payment of retirement and other post-retirement benefits of its employees. The assets of these plans are held separately from those of the Group in independently administrated funds managed by the PRC government.

The Group's contributions to the defined contribution retirement schemes are expensed as incurred contributions to schemes vested immediately, there is no forfeited contributions that may be used by the Group to reduce the existing level of contribution.

(iii) Share-based payments

The grant-date fair value of equity-settled share-based payments granted to employees is measured using the binomial lattice model. The amount is generally recognised as an expense, with a corresponding increase in equity, over the vesting period of the awards. The amount recognised as an expense is adjusted to reflect the number of awards for which the related service conditions are expected to be met, such that the amount ultimately recognised is based on the number of awards that meet the related service conditions at the vesting date. The equity amount is recognised in the capital reserve until either the option is exercised (when it is included in the amount recognised in share capital for the shares issued) or the option expires (when it is released directly to retained profits).

Treasury shares which are held by the Company for 2020 Share Award Scheme and 2023 Share Award Scheme are recognised directly in equity at cost. The amount will be transferred to the share premium account when the related awarded shares are vested on first-in-first-out basis.

(iv) Termination benefits

Termination benefits are expensed at the earlier of when the Group can no longer withdraw the offer of those benefits and when the Group recognises costs for a restructuring.



For the year ended 31 December 2024 (Expressed in thousands of Renminbi, unless otherwise stated)

1 MATERIAL ACCOUNTING POLICIES (Continued)

t) Income tax

Income tax expense comprises current tax and deferred tax. It is recognised in profit or loss except to the extent that it relates to a business combination, or items recognised directly in equity or in OCI.

Current tax comprises the estimated tax payable or receivable on the taxable income or loss for the year and any adjustments to the tax payable or receivable in respect of previous years. The amount of current tax payable or receivable is the best estimate of the tax amount expected to be paid or received that reflects any uncertainty related to income taxes. It is measured using tax rates enacted or substantively enacted at the reporting date. Current tax also includes any tax arising from dividends.

Current tax assets and liabilities are offset only if certain criteria are met.

Deferred tax is recognised in respect of temporary differences between the carrying amounts of assets and liabilities for financial reporting purposes and the amounts used for taxation purposes. Deferred tax is not recognised for:

- temporary differences on the initial recognition of assets or liabilities in a transaction that is not a business combination and that affects neither accounting nor taxable profit or loss and does not give rise to equal taxable and deductible temporary differences;
- temporary differences related to investment in subsidiaries, associates and joint venture to the extent that
 the Group is able to control the timing of the reversal of the temporary differences and it is probable
 that they will not reverse in the foreseeable future;
- taxable temporary differences arising on the initial recognition of goodwill; and
- those related to the income taxes arising from tax laws enacted or substantively enacted to implement the Pillar Two model rules published by the Organisation for Economic Co-operation and Development.

The Group recognised deferred tax assets and deferred tax liabilities separately in relation to its lease liabilities and right-of-use assets.

Deferred tax assets are recognised for unused tax losses, unused tax credits and deductible temporary differences to the extent that it is probable that future taxable profits will be available against which they can be used. Future taxable profits are determined based on the reversal of relevant taxable temporary differences. If the amount of taxable temporary differences is insufficient to recognise a deferred tax asset in full, then future taxable profits, adjusted for reversals of existing temporary differences, are considered, based on the business plans for individual subsidiaries in the Group. Deferred tax assets are reviewed at each reporting date and are reduced to the extent that it is no longer probable that the related tax benefit will be realised; such reductions are reversed when the probability of future taxable profits improves.

Deferred tax assets and liabilities are offset only if certain criteria are met.

For the year ended 31 December 2024 (Expressed in thousands of Renminbi, unless otherwise stated)

1 MATERIAL ACCOUNTING POLICIES (Continued)

(u) Provisions and contingent liabilities

Generally provisions are determined by discounting the expected future cash flows at a pre-tax rate that reflects current market assessment of the time value of money and the risks specific to the liability.

A provision for warranties is recognised when the underlying products or services are sold, based on historical warranty data and a weighting of possible outcomes against their associated probabilities.

A provision for onerous contracts is measured at the present value of the lower of the expected cost of terminating the contract and the expected net cost of continuing with the contract, which is determined based on the incremental costs of fulfilling the obligation under that contract and an allocation of other costs directly related to fulfilling that contract. Before a provision is established, the Group recognises any impairment loss on the assets associated with that contract.

Where it is not probable that an outflow of economic benefits will be required, or the amount cannot be estimated reliably, the obligation is disclosed as a contingent liability, unless the probability of outflow of economic benefits is remote. Possible obligations, whose existence will only be confirmed by the occurrence or non-occurrence of one or more future events are also disclosed as contingent liabilities unless the probability of outflow of economic benefits is remote.

(v) Revenue and other income

Income is classified by the Group as revenue when it arises from the sale of goods, the provision of services or the use by others of the Group's assets under leases in the ordinary course of the Group's business.

Revenue is recognised when control over a product or service is transferred to the customer, or the lessee has the right to use the asset, at the amount of promised consideration to which the Group is expected to be entitled, excluding those amounts collected on behalf of third parties. Revenue excludes value added tax or other sales taxes and is after deduction of any trade discounts.

Control is transferred over time and revenue is recognised over time by reference to the progress towards complete satisfaction of the relevant performance obligation if one of the following criteria is met:

- the customer simultaneously received and consumes the benefits provided by the Group's performance as the Group performs;
- the Group's performance creates or enhances an asset that the customer controls as the Group performs;
 or
- the Group's performance does not create an asset with an alternative use to the Group and the Group has an enforceable right to payment for performance completed to date.

Otherwise, revenue is recognised at a point in time when the customer obtains control of the distinct good or service.



For the year ended 31 December 2024 (Expressed in thousands of Renminbi, unless otherwise stated)

1 MATERIAL ACCOUNTING POLICIES (Continued)

(v) Revenue and other income (Continued)

Where the contract contains a financing component which provides a significant financing benefit to the customer for more than 12 months, revenue is measured at the present value of the amount receivable, discounted using the discount rate that would be reflected in a separate financing transaction with the customer, and interest income is accrued separately under the effective interest method. Where the contract contains a financing component which provides a significant financing benefit to the Group, revenue recognised under that contract includes the interest expense accreted on the contract liability under the effective interest method. The Group takes advantage of the practical expedient in paragraph 63 of HKFRS 15 and does not adjust the consideration for any effects of a significant financing component if the period of financing is 12 months or less.

(i) Revenue from contracts with customer

Variable consideration

For contracts that contain variable consideration, the Group estimates the amount of consideration to which it will be entitled using the most likely amount, depending on which method better predicts the amount of consideration to which the Group will be entitled.

The estimated amount of variable consideration is included in the transaction price only to the extent that it is highly probable that such an inclusion will not result in a significant revenue reversal in the future when the uncertainty associated with the variable consideration is subsequently resolved.

At the end of the reporting period, the Group updates the estimated transaction price (including updating its assessment of whether an estimate of variable consideration is constrained) to represent faithfully the circumstances present at the end of the reporting period and the changes in circumstances during the reporting period.

For the year ended 31 December 2024 (Expressed in thousands of Renminbi, unless otherwise stated)

1 MATERIAL ACCOUNTING POLICIES (Continued)

- (v) Revenue and other income (Continued)
 - (i) Revenue from contracts with customer (Continued)

Over time revenue recognition: measurement of progress towards complete satisfaction of a performance obligation

Input method

The progress towards complete satisfaction of a performance obligation is measured based on input method, which is to recognise revenue on the basis of the Group's efforts or inputs to the satisfaction of a performance obligation relative to the total expected inputs to the satisfaction of that performance obligation, that best depict the Group's performance in transferring control of goods or services.

Revenue is measured based on the consideration specified in a contract with customer and excluded amounts collected on behalf of third parties. The Group principally earns revenue from provision of services and sales of goods.

Specifically, revenue is recognised in profit or loss as follows:

Provision of services

The Group primarily is engaged in:

software development, operation and related service

- i software products and related deployment service;
- ii ongoing operation and maintenance services ("O&M services");
- iii data-driven operation services;
- iv industry research and consulting services; and

other services

software development, operation and related service

i. Software products and related deployment services

The software products and related deployment services generally include a comprehensive set of professional services, from demand analysis, project design and planning, software development and sourcing, system installation and launch to trial operation and acceptance, which are highly interrelated to and significantly affected by other goods and services in the contract. The directors of the Company have assessed that the Group's performance creates and enhances an asset that the customers control as the Group performs. Therefore, the directors of the Company have satisfied that there is only one single performance obligation and the services are satisfied over time



For the year ended 31 December 2024 (Expressed in thousands of Renminbi, unless otherwise stated)

1 MATERIAL ACCOUNTING POLICIES (Continued)

- v) Revenue and other income (Continued)
 - i) Revenue from contracts with customer (Continued)

Provision of services (Continued)

software development, operation and related service (Continued)

i. Software products and related deployment services (Continued)

Revenue from software products and related deployment services, which are generally under project based development contracts, is recognised based on the stage of completion of the contract which is determined as the proportion of the costs incurred for the works (i.e. subcontracting costs, material costs, rental expenses and direct staff costs incurred) performed to date relative to the estimated total costs to complete the satisfaction of these services and the margin of each project, to the extent that the amount can be measured reliably and its recovery is considered probable.

ii. Ongoing O&M services

Upon the launch of a system from the software products and related deployment services the Group provided, customers typically engage the Group to provide ongoing O&M services to ensure the stable functioning of the system.

Pursuant to the contracts of rendering related O&M services, the transaction price is the amount of consideration to which the Group expects to be entitled in exchange for transferring O&M services to customers. Additionally, the O&M services typically meet the criterion where customers simultaneously receive and consume the benefits of the Group's performance as the Group performs. The fact that another entity would not need to re-perform maintenance services for the service that the Group has provided to date also demonstrates that customers simultaneously receive and consume the benefits of the Group's performance as the Group performs. Therefore, the directors of the Company have satisfied that the performance obligation of rendering O&M services are satisfied over time which is recognised over the service period.

iii. Data-driven operation services

The Group provides data-driven operation services directly to telecom operators and/or in collaboration with telecom operators to the government and enterprise customers in relation to the rendering of comprehensive data operational analytics services to analyse customer behaviour.

The directors of the Company have assessed that the data-driven operation service is one single performance obligation and the customers simultaneously receive and consume the benefits provided by the Group's performance as the Group performs. Therefore, the directors of the Company have satisfied that the services are satisfied over time.

For the year ended 31 December 2024 (Expressed in thousands of Renminbi, unless otherwise stated)

1 MATERIAL ACCOUNTING POLICIES (Continued)

- (v) Revenue and other income (Continued)
 - i) Revenue from contracts with customer (Continued)

Provision of services (Continued)

software development, operation and related service (Continued)

iv. Industry research and consulting services

The Group provides professional services such as industry research, user research, strategy, digital consulting planning, etc. to customers in various industries including science and technology, media, communications, new economy and consumption. The service is provided to the customer in accordance with the agreed-upon specifications in the contract. The directors of the Company have satisfied that there is only one single performance obligation, and the revenue is recognised at a point in time when the Group receives the customer's acceptance.

Other services

The Group generates other revenues from system integration service and corporate trainings.

The Group enters into system integration service agreements with telecom operators and large enterprises, the term of which generally ranges with a fixed contract price.

The performance obligation of provision of such services is satisfied over time. Revenue from rendering corporate trainings is recognised based on the services provided as the customers simultaneously receive and consume the service provided by the Group over the period. Revenue from rendering system integration services is recognised over time based on the stage of completion of the contract which is determined as the proportion of the cost incurred for the work performed to date relative to the estimated total costs to complete the satisfaction of these services and the margin of each project as the Group's performance creates and enhances an asset that the customers control as the Group performs.

Sales of goods

The Group generates other revenues from sales of third-party hardware and software.

Revenue is recognised at a point in time when the customer obtains control of the third-party hardware and software.

(ii) Rental income from operating leases

Rental income receivable under operating leases is recognised in profit or loss in equal instalments over the periods covered by the lease term, except where an alternative basis is more representative of the pattern of benefits to be derived from the use of the leased asset. Variable lease payments that do not depend on an index or a rate are recognised as income in the accounting period in which they are earned.



For the year ended 31 December 2024 (Expressed in thousands of Renminbi, unless otherwise stated)

1 MATERIAL ACCOUNTING POLICIES (Continued)

(v) Revenue and other income (Continued)

(iii) Interest income

Interest income is recognised as it accrues under the effective interest method using the rate that exactly discounts estimated future cash receipts through the expected life of the financial asset to the gross carrying amount of the financial asset. For financial assets measured at amortised cost that are not credit-impaired, the effective interest rate is applied to the gross carrying amount of the asset. For credit-impaired financial assets, the effective interest rate is applied to the amortised cost (i.e. gross carrying amount net of loss allowance) of the asset (see note 1(I)(i)).

(iv) Government grants

Government grants are recognised in the statement of financial position initially when there is reasonable assurance that they will be received and that the Group will comply with the conditions attaching to them. Grants that compensate the Group for expenses incurred are recognised as income in profit or loss on a systematic basis in the same periods in which the expenses are incurred.

(w) Research and development costs

Expenditure on research activities is recognised as an expense in the period in which it is incurred.

An internally-generated intangible asset arising from development activities (or from the development phase of an internal project) is recognised if, and only if, all of the following have been demonstrated:

- the technical feasibility of completing the intangible asset so that it will be available for use or sale;
- the intention to complete the intangible asset and use or sell it;
- the ability to use or sell the intangible asset;
- how the intangible asset will generate probable future economic benefits;
- the availability of adequate technical, financial and other resources to complete the development and to use or sell the intangible asset; and
- the ability to measure reliably the expenditure attributable to the intangible asset during its development.

The amount initially recognised for internally-generated intangible asset is the sum of the expenditure incurred from the date when the intangible asset first meets the recognition criteria listed above. When no internally-generated intangible asset can be recognised, development expenditure is recognised in profit or loss in the period in which it is incurred.

For the year ended 31 December 2024 (Expressed in thousands of Renminbi, unless otherwise stated)

1 MATERIAL ACCOUNTING POLICIES (Continued)

(x) Financial guarantee

Financial guarantees are contracts that require the issuer (i.e. the guarantor) to make specified payments to reimburse the beneficiary of the guarantee (the "holder") for a loss the holder incurs because a specified debtor fails to make payment when due in accordance with the terms of a debt instrument.

Financial guarantees issued are initially recognised at fair value, which is determined by reference to fees charged in an arm's length transaction for similar services, when such information is obtainable, or to interest rate differentials, by comparing the actual rates charged by lenders when the guarantee is made available with the estimated rates that lenders would have charged, had the guarantees not been available, where reliable estimates of such information can be made. Where consideration is received or receivable for the issuance of the guarantee, the consideration is recognised in accordance with the Group's policies applicable to that category of asset. Where no such consideration is received or receivable, an immediate expense is recognised in profit or loss.

The amount initially recognised as deferred income is subsequently amortised in profit or loss over the term of the guarantee as income.

The Group monitors the risk that the specified debtor will default on the contract and remeasures the above liability at a higher amount when ECLs on the financial guarantees are determined to be higher than the carrying amount in respect of the guarantees.

A 12-month ECL is measured unless the risk that the specified debtor will default has increased significantly since the guarantee is issued, in which case a lifetime ECL is measured. The same definition of default and the same assessment of significant increase in credit risk as described in note 1(I)(i) apply.

As the Group is required to make payments only in the event of a default by the specified debtor in accordance with the terms of the instrument that is guaranteed, an ECL is estimated based on the expected payments to reimburse the holder for a credit loss that it incurs less any amount that the Group expects to receive from the holder of the guarantee, the specified debtor or any other party. The amount is then discounted using the current risk-free rate adjusted for risks specific to the cash flows.

(v) Translation of foreign currencies

Transactions in foreign currencies are translated into the respective functional currencies of group companies at the exchange rates at the dates of the transactions.

Monetary assets and liabilities denominated in foreign currencies are translated into the functional currency at the exchange rate at the reporting date. Non-monetary assets and liabilities that are measured at fair value in a foreign currency are translated into the functional currency at the exchange rate when the fair value was determined. Non-monetary assets and liabilities that are measured based on historical cost in a foreign currency are translated at the exchange rate at the date of the transaction. Foreign currency differences are generally recognised in profit or loss.

However, foreign currency differences arising from the translation of the following items are recognised in OCI:

 an investment in equity securities designated as at FVOCI (except on impairment, in which case foreign currency differences that have been recognised in OCI are reclassified to profit or loss);



For the year ended 31 December 2024 (Expressed in thousands of Renminbi, unless otherwise stated)

1 MATERIAL ACCOUNTING POLICIES (Continued)

(v) Translation of foreign currencies (Continued)

The assets and liabilities of foreign operations, including goodwill and fair value adjustments arising on acquisition, are translated into Renminbi at the exchange rates at the reporting date. The income and expenses of foreign operations are translated into Renminbi at the exchange rates at the dates of the transactions.

Foreign currency differences are recognised in OCI and accumulated in the translation reserve, except to the extent that the translation difference is allocated to NCI.

(z) Related parties

- (a) A person, or a close member of that person's family, is related to the Group if that person:
 - (i) has control or joint control over the Group;
 - (ii) has significant influence over the Group; or
 - (iii) is a member of the key management personnel of the Group or the Group's parent.
- (b) An entity is related to the Group if any of the following conditions applies:
 - (i) The entity and the Group are members of the same group (which means that each parent, subsidiary and fellow subsidiary is related to the others).
 - (ii) One entity is an associate or joint venture of the other entity (or an associate or joint venture of a member of a group of which the other entity is a member).
 - (iii) Both entities are joint ventures of the same third party.
 - (iv) One entity is a joint venture of a third entity and the other entity is an associate of the third entity.
 - (v) The entity is a post-employment benefit plan for the benefit of employees of either the Group or an entity related to the Group.
 - (vi) The entity is controlled or jointly controlled by a person identified in (a).
 - (vii) A person identified in (a)(i) has significant influence over the entity or is a member of the key management personnel of the entity (or of a parent of the entity).
 - (viii) The entity, or any member of a group of which it is a part, provides key management personnel services to the Group or to the Group's parent.

Close members of the family of a person are those family members who may be expected to influence, or be influenced by, that person in their dealings with the entity.

For the year ended 31 December 2024 (Expressed in thousands of Renminbi, unless otherwise stated)

2 ACCOUNTING JUDGEMENT AND ESTIMATES

(a) Critical accounting judgements in applying the Group's accounting policies

In the process of applying the Group's accounting policies, management has made the following accounting judgement:

Judgements in determining the timing of satisfaction of performance obligations

Note 1 describes the revenue recognition basis to each of the Group's revenue stream. The recognition of each of the Group's revenue stream requires judgement by the directors of the Company in determining the timing of satisfaction of performance obligations.

In making their judgement, the directors of the Company considered the detailed criteria for recognition of revenue set out in HKFRS 15 and in particular, whether the Group has satisfied all the performance obligations over time or at a point in time with reference to the detailed terms of transactions as stipulated in the contracts entered into with its customers.

For the Group's software products and related deployment services, the directors of the Company have assessed that the Group's performance creates and enhances an asset that the customer controls as the Group performs. Therefore, the directors of the Company have satisfied that the performance obligation is satisfied over time and recognised the revenue over the service period.

For O&M services included in the software business, the directors of the Company have determined that the customer simultaneously receives and consumes the benefits provided by the Group's performance as the Group performs. Therefore, the directors of the Company have satisfied that the performance obligation is satisfied over time and recognised the revenue over the service period.

(b) Sources of estimation uncertainty

The following are the key assumptions concerning the future, and other key sources of estimation uncertainty at the end of the reporting period, that have a significant risk of causing a material adjustment to the carrying amounts of assets and liabilities within the next financial year.

(i) Impairment of goodwill

Determining whether goodwill is impaired requires an estimation of the recoverable amount of the CGU to which goodwill has been allocated. The recoverable amount determination of the CGU as at 31 December 2024 and 31 December 2023 is the higher of the fair value less costs of disposal and value in use. The value in use is based on the present value calculation which requires the Group to estimate the future cash flows expected to arise from the CGU and a suitable discount rate in order to calculate the present value. Where the actual future cash flows are less than expected, or change in facts and circumstances which results in downward revision of future cash flows, an impairment loss may arise. The calculation of the estimated future cash flow requires judgement relating to discount rate and the forecasts of future revenue growth rate and gross margins. The Group uses all readily available information in determining an amount that is a reasonable estimation of the recoverable amount, including estimates based on reasonable and supportable assumptions such as discount rate and the forecasts of future revenue growth rate and gross margins. Details of the recoverable amount calculation are disclosed in Note 15.



For the year ended 31 December 2024 (Expressed in thousands of Renminbi, unless otherwise stated)

2 ACCOUNTING JUDGEMENT AND ESTIMATES (Continued)

(b) Sources of estimation uncertainty (Continued)

(ii) Revenue recognition regarding variable consideration of performance bonus

The Group recognises upfront payments and milestone payments based on specified contract terms, allocated to one performance obligation over the estimated service period based on a pattern that reflects the transfer of the goods and services. As included in certain contracts, the Group earns performance bonus up to a specified certain percentage of the total contact amounts, however, to what extent the Group would recognise performance bonus will depend on the final performance satisfaction reports the Group receives from its customers upon their inspections months after the completion of the project-based development projects.

For contracts with performance bonus that contain variable consideration, the Group estimates the amount of consideration to which it will be entitled using the most likely amount and recognises revenue relating to performance bonus when it is highly probable that such revenue will not reverse.

According to the historical experience, the directors of the Company consider it is reasonable to estimate possible outcomes before receipt of the performance satisfaction reports and therefore, revenue was reasonably recognised by the completion method for the year ended 31 December 2024 with the contracts related to performance satisfaction reports.

(iii) Project-based development contracts

Revenue from project-based development contracts is recognised under the stage of completion method which requires estimation made by the management. The directors of the Company recognised stage of completion of a contract by reference to the proportion of costs incurred relative to the estimated total costs to completion. Due to the nature of the activities, the directors of the Company review and revise the estimated total costs to completion for each contract as the contract progresses. Any revisions to estimated total costs to completion would affect contract revenue recognition. Should estimated total costs exceed contract revenue, a provision for contract loss would be recognised.

(iv) Provision of ECL for trade receivables and contract assets

Trade receivables and contract assets which are credit-impaired are assessed for ECL individually. In addition, the Group uses provision matrix to calculate ECL for the trade receivables and contract assets. The provision matrix is based on the Group's historical default rates taking into consideration forward-looking information that is reasonable and supportable available without undue costs or effort. At every reporting date, the historical observed default rates are reassessed and changes in the forward-looking information are considered.

The provision of ECL is sensitive to changes in estimates. The information about the ECL and the Group's trade receivables and contract assets are disclosed in Note 22.

For the year ended 31 December 2024 (Expressed in thousands of Renminbi, unless otherwise stated)

3 REVENUE AND SEGMENT INFORMATION

The Group's revenue is primarily generated from project-based software development contracts, under which the Group develops software products and provides services at fixed prices and/or variable prices. Revenue is recognised net of sales related taxes.

The performance obligation of rendering software products and related services is mainly derived from the project-based software development contracts and is satisfied over time which usually range from six months to eighteen months.

The rendering of data-driven operation services is mainly derived from performing data analysis services to analyse customer behaviour and operational efficiency. The performance obligation of rendering of data-driven operation services is satisfied over time, mainly ranging from one month to six months or the contract service period.

The performance obligation of sale of third-party hardware and software is satisfied at a point in time when the control of hardware and software is transferred to the customer.

Disaggregation of revenue

>>>				
	Year ended	Year ended 31 December		
	2024	2023		
	RMB'000	RMB'000		
Timing of revenue recognition				
At a point in time	279,234	549,430		
Over time	6,366,455	7,341,190		
	6,645,689	7,890,620		
Types of goods and services				
Provision of services	6,452,326	7,433,350		
Software development, operation and related services ⁽ⁱ⁾	6,264,696	7,293,677		
Other services ⁽ⁱⁱ⁾	187,630	139,673		
Sales of goods	193,363	457,270		
	6,645,689	7,890,620		



For the year ended 31 December 2024 (Expressed in thousands of Renminbi, unless otherwise stated)

3 REVENUE AND SEGMENT INFORMATION (Continued)

Disaggregation of revenue (Continued)

Notes:

(i) The Group records contract liabilities when receiving consideration from customers prior to its provision of services or the amount is due. The transaction price allocated to performance obligations in relation to the non-refundable advance payments received that were unsatisfied amounted to RMB294,475,000 as at 31 December 2024 (31 December 2023: RMB212,913,000), representing the contract liabilities included in Note 19. As at 31 December 2024, the majority of transaction price allocated to the remaining performance obligations under the Group's existing contracts are expected to be recognised as revenue in the next 12 months.

Contract liabilities would be recognised as revenue upon the rendering of services. Almost all of the contract liabilities at the beginning of the financial years 2024 and 2023 have been recognised as revenue during the respective years. The management expects substantially all of the amount allocated to the unsatisfied contracts as at 31 December 2024 will be recognised as revenue during the year ending 31 December 2025.

(ii) Other services represent revenue primarily generated from the provision of system integration services etc.

Segment information

The Group makes resources allocation decisions based on internal management functions and assesses the Group's business performance as one integrated business instead of by separate business lines or geographical regions. Accordingly, the Group has only one operating segment and therefore, no segment information is presented.

Geographical information

The Group's operations are in the PRC. Substantially all revenue of the Group and non-current assets of the Group are generated from and located in the PRC.

Information about the Group's revenue from external customers is presented based on the location of the signing parties of the sales or service contracts. During the years ended 31 December 2024 and 31 December 2023, substantially all the sales and service contracts were with signing parties located in the PRC.

Information about major customers

Revenue from customers of the corresponding years contributing over 10% of the revenue of the Group during the year are as follows:

>>>			
	Year ended 31 December		
	2024		
	RMB'000	RMB'000	
Customer A	4,148,910	4,918,874	
Customer B	897,056	1,079,086	
Customer C	781,276	831,913	

Note: The customers as shown above are at their group level which aggregates the customer's headquarters, provincial, municipal and specialised subsidiaries which enter into contracts with the Group individually.

For the year ended 31 December 2024 (Expressed in thousands of Renminbi, unless otherwise stated)

4 OTHER INCOME

>>>				
	Year ended	Year ended 31 December		
	2024	2023		
	RMB'000	RMB'000		
Government grants ⁽ⁱ⁾	23,491	38,318		
Interest income on bank balances, restricted bank deposits and				
term deposits	24,873	42,282		
Net gains on disposal of financial assets measured at FVTPL(ii)	6,438	12,002		
Changes in fair value of financial assets measured at FVTPL(iii)	2,042	5,740		
Gain from additional input VAT credit(iii)	_	14,011		
Others	10,318	12,627		
	67,162	124,980		

Notes:

- i. For the year ended 31 December 2024, government grants amounted to RMB17,251,000 (2023: RMB33,359,000) are related to high-tech industrial development. Government grants amounted to RMB6,240,000 (2023: RMB4,959,000) are mainly related to human resources related subsidies. The amounts have been recognised as other income, and there was no unfulfilled condition attached to these government grants in the year in which they were recognised.
- The financial assets measured at FVTPL substantially represent the financial products bought from bank, with no principal or return guaranteed.
- During the period from 1 January 2023 to 31 December 2023, the subsidiaries of the Group operating in China were entitled to apply an additional 5% to the deductible input Value-added Tax ("VAT") amount to offset the VAT payable upon meeting the requirements. During the period from 1 January 2024 to 31 December 2024, the subsidiaries of the Group operating in China were no longer entitled to the aforesaid preferential VAT policy since the policy expired on 31 December 2023.

5 OTHER GAINS AND LOSSES

>>>			
	Year ended 31 December		
	2024 20		
	RMB'000	RMB'000	
Net foreign exchange gain	1,728	6,731	
Impairment losses on goodwill and intangible assets	(43,467)	(287,534)	
Net losses on disposal of property, plant and equipment and intangible			
assets	(527)	(269)	
Others	9,363	9,448	
	(32,903)	(271,624)	



For the year ended 31 December 2024 (Expressed in thousands of Renminbi, unless otherwise stated)

6 FINANCE COSTS

>>>			
	Year ended 31 December		
	2024	2023	
	RMB'000	RMB'000	
Interest on lease liabilities	10,050	11,799	
Others	4,098	3,042	
	14,148	14,841	

7 INCOME TAX EXPENSES

>>>			
	Year ended 31 December		
	2024	2023	
	RMB'000	RMB'000	
Tax for current year:			
Current tax	12,171	89,994	
Deferred tax (Note 26)	57,910	36,457	
	70,081	126,451	

Under the Law of the PRC on enterprise income tax (the "**EIT Law**") and implementation regulations of the EIT Law, the tax rate of the PRC subsidiaries is 25% during the year ended 31 December 2024 (2023: 25%). Certain subsidiaries of the Company are entitled to enjoy the preferential tax rate of 10% and 15% (2023: 10%, 12.5% and 15%).

The Group's subsidiaries operating in the PRC were eligible for certain tax credits of 200% deduction rates on certain R&D expenses for the year ended 31 December 2024 (2023: 200%).

According to the relevant tax law in the PRC, dividend distributed to foreign investors out of the profit generated from 1 January 2008 onwards shall be subject to withholding tax at 10% and withheld by the PRC entity, pursuant to Articles 3 and 37 of the EIT Law and Article 91 of its Detailed Rules for the Implementation of the Regulation.

Pursuant to the rules and regulations of the BVI, the Company is not subject to any income tax in the BVI.

For the year ended 31 December 2024 (Expressed in thousands of Renminbi, unless otherwise stated)

7 INCOME TAX EXPENSES (Continued)

The income tax expenses for the years ended 31 December 2024 and 31 December 2023 can be reconciled to the profit before tax per the consolidated statement of profit or loss and other comprehensive income as follows:

>>>		
	Year ended 31 December	
	2024	2023
	RMB'000	RMB'000
Profit before tax	585,771	638,763
Notional tax at applicable income tax rate of 10%	58,577	63,877
Tax effect of different tax rates of subsidiaries not applicable of 10%		
(2023: 10%)	3,850	3,698
Tax effect of share of results of associates	(1,983)	1,450
Tax credits on eligible R&D expenses	(70,746)	(81,198)
Tax effect of expenses and losses not deductible for tax purpose	38,097	69,452
Tax effect of deductible temporary differences and deductible tax losses		
for which no deferred tax asset was recognised, net of utilisation	10,572	1,687
Tax effect of income not taxable for tax purpose	(2,990)	(6,976)
Tax filing differences in prior years	704	(10,513)
Tax effect of withholding tax on profit distribution ⁽ⁱ⁾	34,000	84,974
Income tax expenses for the year	70,081	126,451

Note:

i Since the Group is able to control the timing of the reversal of temporary differences arising from the subsidiaries' undistributed profits, a corresponding deferred tax liability of RMB34,000,000 was recognised in 2024 as per the subsidiaries' profit distribution resolutions (2023: RMB84,974,000).

In 2024, the Hong Kong SAR Government amended the Inland Revenue Ordinance to introduce a domestic minimum top-up tax which will take effect from the year ending 31 December 2025. The adoption of the above amended tax laws does not have a material impact on the Group.

For the year ended 31 December 2024 (Expressed in thousands of Renminbi, unless otherwise stated)

8 PROFIT FOR THE YEAR

>>>			
	Year ended 31 December		
	2024 20		
	RMB'000	RMB'000	
Profit for the year has been arrived at after charging:			
Staff costs, including Directors' and chief executive's remuneration			
set out in Note 11			
Directors' remuneration	10,150	17,622	
Employee benefit expenses			
Other staff costs (salaries, wages, allowance, bonus and others)	3,047,532	3,822,631	
Contribution to retirement benefits scheme	368,424	363,300	
Share-based compensation expenses	87,900	92,257	
Total staff costs	3,514,006	4,295,810	
Cost of inventories recognised as expenses (transferred into			
cost of sales)	169,833	381,506	
Depreciation of property, plant and equipment	40,583	46,717	
Depreciation of right-of-use assets	90,073	95,066	
Amortisation of intangible assets	9,554	27,296	
Expense of short-term and low value lease	54,016	52,990	
Auditor's remuneration ⁽ⁱ⁾	6,567	7,721	

Note:

(i) The amount included audit service fee of RMB5,830,000 (2023: RMB6,550,000) and RMB737,000 (2023: RMB1,171,000) for the Company and the subsidiaries in the Group, respectively.

For the year ended 31 December 2024 (Expressed in thousands of Renminbi, unless otherwise stated)

9 DIVIDENDS

(i) Dividends payable to equity holders of the Company attributable to the year

>>>		
	2024	2023
	RMB'000	RMB'000
Final dividend proposed after the end of the reporting period of		
HK\$0.252 (equivalent to RMB0.233) per share (2023: HK\$0.412 (equivalent to RMB0.373) per share)	218,265	348,617
Special dividend proposed after the end of the reporting period of		
HK\$0.160 (equivalent to RMB0.148) per share (2023: nil)	138,580	_
Special dividend declared on 4 December 2023 of HK\$0.600		
(equivalent to RMB0.545) per share		510,014
	356,845	858,631

The dividends proposed after the end of the reporting period have not been recognised as a liability at the end of the reporting period. For the purpose of this note, the dividends payable were translated at the exchange rate at the end of the reporting period.

The special dividend declared on 4 December 2023 has been recognised as "dividends payable" as at 31 December 2023 and had been paid in January 2024.

(ii) Dividends payable to equity holders of the Company attributable to the previous financial year and paid during the year

>>>		
	2024	2023
	RMB'000	RMB'000
Final dividend in respect of the previous financial year, approved and paid during the year, of HK\$0.412 (equivalent to RMB0.373) per Share (2023: HK\$0.401 (equivalent to RMB0.358) per Share)	351,756	338,938
Special dividend approved in previous financial year and paid during the year of HK\$0.600 (equivalent to RMB0.545) per Share		
(2023: nil)	509,675	_

For the purpose of this note, dividends were translated at the exchange rates at the respective payment dates.



For the year ended 31 December 2024 (Expressed in thousands of Renminbi, unless otherwise stated)

10 EARNINGS PER SHARE

The calculation of the basic and diluted earnings per share attributable to the ordinary equity holders of the Company is based on the following data:

>>>				
	Year ended 31 December			
	2024	2023		
	RMB'000	RMB'000		
Earnings:				
Earnings for the purpose of calculating basic and diluted earnings				
per share	544,917	533,008		
Number of shares:				
Issued shares at 1 January	935,304,312	929,315,321		
Effect of shares repurchased	(26,958,842)	(17,299,177)		
Effect of restricted stock units (" RSUs ") vested and share options	(),,,,,,,,,,,,,,,,,,,,,,,,,,,,,,,,,,,,	, ,, ,		
exercised	4,484,513	7,872,626		
Weighted average number of shares for the purpose of				
calculating basic earnings per share	912,829,983	919,888,770		
calculating sacio carmings per chare	0.12/020/000	0.070007.70		
Effect of diluting national charges				
Effect of dilutive potential shares:	12 420 202	10 700 074		
Share options and RSUs	12,439,302	10,789,874		
Weighted average number of shares for the purpose of				
calculating diluted earnings per share	925,269,285	930,678,644		

The calculations of basic earnings per share for the years ended 31 December 2024 and 31 December 2023 were based on the profit for the year attributable to the equity holders of the Company.

For the year ended 31 December 2024, the calculation of the number of Shares for the purpose of basic earnings per share had taken into account the purchase of Shares in respect of RSUs and the issuance of Shares upon the vesting of RSUs. For the year ended 31 December 2023, the calculation of the number of Shares for the purpose of basic earnings per share had taken into account the purchase of Shares in respect of RSUs and the issuance of Shares upon the exercise and vesting of share options and RSUs.

The computation of diluted earnings per share for the year ended 31 December 2024 did not assume the exercise of the share options under 2014 stock incentive plan ("2014 Plan"), the Pre-IPO share option scheme of the Company ("Pre-IPO Share Option Scheme") and the share option scheme adopted on 25 November 2019 ("2019 Share Option Scheme") since such share options had an anti-dilutive effect.

The computation of diluted earnings per share for the year ended 31 December 2023 did not assume the exercise of the share options under the 2014 Plan, certain share options under the Pre-IPO Share Option Scheme, certain share options under the 2019 Share Option Scheme since such share options had an anti-dilutive effect.

For the year ended 31 December 2024 (Expressed in thousands of Renminbi, unless otherwise stated)

11 DIRECTORS' AND CHIEF EXECUTIVE'S EMOLUMENTS AND EMPLOYEES' EMOLUMENTS

Directors and chief executive

Details of the emoluments paid or payable to the directors and chief executive of the Company by entities comprising the Group during the years ended 31 December 2024 and 31 December 2023 are as follows:

Year ended 31 December 2024

>>>					
		Salaries		Contribution to	
		allowances and	Discretionary	retirement	
	Directors' fees	benefits in kind	bonus	benefit scheme	Total
	RMB'000	RMB'000	RMB'000	RMB'000	RMB'000
Executive directors and chief executive:					
Dr. Tian Suning	_	_	_	_	_
Mr. Gao Nianshu	_	3,570	_	66	3,636
Mr. Kwok Bernard Chuen Wah*	63	_	_	_	63
Mr. Xin Yuesheng**	_	_	_	_	_
•					
Sub-total	63	3570	-	66	3,699
Non-executive directors:					
Mr. Ding Jian	_	_	_	_	_
Mr. He Zheng*	_	_	_	_	_
Mr. Yang Lin	_	_	_	_	_
Ms. Liu Hong	_	_	_	_	_
Mr. Zhang Yichen**	_	_	_	_	_
Mr. Cheng Xike**	_	_	_	_	_
Mr. Jiang Jian*	_	_	_	-	_
Sub-total	_	_	_		_
Independent non-executive directors:	40.4				40.4
Dr. Zhang Ya-Qin	434	_	_	_	434
Mr. Ge Ming	434	_	_	_	434
Ms. Tao Ping	434	_	_	_	434
Dr. Wang Lei*	_	_	_	_	_
Dr. Gao Jack Qunyao**	372				372
Sub-total	1,674	_	_	_	1,674
out total	1,074				1,074
Total	1,737	3,570	_	66	5,373



For the year ended 31 December 2024 (Expressed in thousands of Renminbi, unless otherwise stated)

11 DIRECTORS' AND CHIEF EXECUTIVE'S EMOLUMENTS AND EMPLOYEES' EMOLUMENTS (Continued)

Directors and chief executive (Continued)

Year ended 31 December 2023

		Salaries		Contribution to	
		allowances and	Discretionary	retirement	
	Directors' fees	benefits in kind	bonus	benefit scheme	Total
	RMB'000	RMB'000	RMB'000	RMB'000	RMB'000
	111112 000	111112 000	111111111111111111111111111111111111111	THIVID GOO	111112 000
Executive directors and chief executive:					
Dr. Tian Suning	_	_	_	_	_
Mr. Gao Nianshu	_	3,515	2,957	57	6,529
Mr. Xin Yuesheng**		_	_	_	_
Sub-total	_	3,515	2,957	57	6,529
oub total			2,007		0,020
Non-executive directors:					
Mr. Ding Jian	_	_	_	_	_
Mr. Yang Lin	_	_	_	_	_
Ms. Liu Hong	_	_	_	_	_
Mr. Zhang Yichen**	_	_	_	_	_
Mr. Cheng Xike**			_		_
Sub-total		_	_		_
Independent non-executive directors:					
Dr. Zhang Ya-Qin	426	_	_	_	426
Mr. Ge Ming	426	_	_	_	426
Ms. Tao Ping	424	_	_	_	424
Dr. Gao Jack Qunyao**	426		_		426
Sub-total	1,702	_	_		1,702
Total	1,702	3,515	2,957	57	8,231

For the year ended 31 December 2024 (Expressed in thousands of Renminbi, unless otherwise stated)

11 DIRECTORS' AND CHIEF EXECUTIVE'S EMOLUMENTS AND EMPLOYEES' EMOLUMENTS (Continued)

Directors and chief executive (Continued)

- * Mr. Kwok Bernard Chuen Wah was appointed as an executive director of the Company since 8 November 2024.
 - Mr. He Zheng and Mr. Jiang Jian were appointed as non-executive directors of the Company since 8 November 2024.
 - Dr. Wang Lei was appointed as an independent non-executive director of the Company since 8 November 2024.
- ** Mr. Xin Yuesheng resigned as an executive director of the Company since 8 November 2024.
 - Mr. Zhang Yichen and Mr. Cheng Xike resigned as non-executive directors of the Company since 29 September 2024 and 8 November 2024, respectively.
 - Dr. Gao Jack Qunyao resigned as an independent non-executive director of the Company since 8 November 2024.

The emoluments disclosed above did not contain the amount recognised as expense in relation to share-based payments during the years ended 31 December 2024 and 31 December 2023. For details of directors' share-based compensation, please refer to Note 32.

No emoluments were paid or payable to Dr. Tian Suning, Mr. Xin Yuesheng, Mr. Ding Jian, Mr. He Zheng, Mr. Yang Lin, Ms. Liu Hong, Mr. Zhang Yichen, Mr. Cheng Xike, Mr. Jiang Jian, and Dr. Wang Lei, the directors of the Company during the years ended 31 December 2024 and 31 December 2023.

The emoluments of the directors and chief executive shown above were for their management services rendered to the Group. The emoluments of the non-executive directors and independent non-executive directors were for their services as directors of the Company.

As at 31 December 2024, there were no loans, quasi-loans and other dealing arrangements in favour of the directors, controlled bodies corporate and controlled entities with such directors.



For the year ended 31 December 2024 (Expressed in thousands of Renminbi, unless otherwise stated)

11 DIRECTORS' AND CHIEF EXECUTIVE'S EMOLUMENTS AND EMPLOYEES' EMOLUMENTS (Continued)

Employees

The five highest paid individuals of the Group included one director for the year ended 31 December 2024 (2023: one director), details of whose emoluments were included in the disclosures above. Details of the remuneration for the year of the remaining four (2023: four) highest paid individuals who are neither a director nor chief executive of the Company for the year ended 31 December 2024 are as follows:

>>>		
	Year ended 31 I	December
	2024	2023
	RMB'000	RMB'000
Employees		
Salaries, allowances and benefits in kind	7,593	7,355
Discretionary bonus	2,603	6,253
Share-based compensation expenses	22,103	23,556
Contribution to retirement benefit scheme	246	220
	32,545	37,384

Their top five emoluments fell within the following bands:

>>>			
	Number of employees		
	Year ended 31 December		
	2024	2023	
HK\$7,500,001 to HK\$8,000,000	1	_	
HK\$8,500,001 to HK\$9,000,000	1	1	
HK\$9,000,001 to HK\$9,500,000	2	-	
HK\$9,500,001 to HK\$10,000,000	1	2	
HK\$12,500,001 to HK\$13,000,000	_	1	
HK\$17,000,001 to HK\$17,500,000	_	1	
	5	5	

Save as disclosed above, during the years ended 31 December 2024 and 31 December 2023, no emoluments were paid by the Group to the directors or chief executive of the Company or the five highest paid individuals of the Group as an inducement to join or upon joining the Group or as compensation for loss of office.

None of the directors of the Company and the five highest paid individuals of the Group waived or agreed to waive any emoluments during the year ended 31 December 2024 (2023: nil).

For the year ended 31 December 2024 (Expressed in thousands of Renminbi, unless otherwise stated)

12 PROPERTY, PLANT AND EQUIPMENT

>>>					
		Leasehold		Furniture, fixtures and	
	Duildings		Motor vehicles		Total
	Buildings RMB'000	improvements RMB'000	RMB'000	equipment RMB'000	RMB'000
	THIVID UUU	THIVID 000	THIVID 000	THVID 000	טטט טואוו
Cost					
At 1 January 2023	227,301	155,784	7,048	128,160	518,293
Additions	· —	7,093	495	23,665	31,253
Disposals	_	(5,832)	_	(9,964)	(15,796)
At 31 December 2023	227,301	157,045	7,543	141,861	533,750
Additions	_	18,063	260	37,988	56,311
Disposals	_	(5,589)	_	(5,409)	(10,998)
At 31 December 2024	227,301	169,519	7,803	174,440	579,063
Accumulated Depreciation					
At 1 January 2023	(40,249)	(88,283)	(4,791)	(93,280)	(226,603)
Charged for the year	(4,930)	(27,564)	(760)	(13,463)	(46,717)
Eliminated on disposals		5,608	_	9,469	15,077
At 31 December 2023	(45,179)	(110,239)	(5,551)	(97,274)	(258,243)
Charged for the year	(4,930)	(18,281)	(816)	(16,556)	(40,583)
Eliminated on disposals	_	4,875	_	5,178	10,053
At 31 December 2024	(50,109)	(123,645)	(6,367)	(108,652)	(288,773)
Carrying values					
At 31 December 2024	177,192	45,874	1,436	65,788	290,290
At 31 December 2023	182,122	46,806	1,992	44,587	275,507

The above items of property, plant and equipment, taking into account their residual values of the cost, are depreciated on a straight-line basis over their estimated useful lives shown as follows:

Buildings 40 to 47 years

Leasehold improvements Shorter of the lease term or 5 to 10 years

Motor vehicles 5 years

Furniture, fixtures and equipment 3 to 10 years



For the year ended 31 December 2024 (Expressed in thousands of Renminbi, unless otherwise stated)

13 LEASES

The Group as a lessee

The Group has lease contracts for various properties and buildings used in its operations. Lump sum payments were made upfront to acquire the leased land from the owners with lease periods of 50 years, and no ongoing payments will be made under the terms of these land leases. Leases of properties generally have fixed lease terms between 1 to 10 years.

There are several lease contracts that include extension and termination options, but do not impose any covenants in the leased assets or include any variable lease payments. Lease terms are negotiated on an individual basis and contain a wide range of different terms and conditions. In determining the lease term and assessing the length of the non-cancellable period, the Group applies the definition of a contract and determines the period for which the contract is enforceable.

As at 31 December 2024, there were no lease agreements that were entered into but not yet commenced.

i. Right-of-use assets

The carrying amounts of the Group's right-of-use assets and the movements during the year are as follows:

>>>			
	Buildings	Land use right	Total
	RMB'000	RMB'000	RMB'000
Carrying amount			
At 1 January 2023	207,878	77,411	285,289
Additions	67,973	_	67,973
Decrease due to termination	(2,424)	_	(2,424)
Depreciation charge	(93,045)	(2,021)	(95,066)
At 31 December 2023	180,382	75,390	255,772
Additions	86,643	_	86,643
Decrease due to termination	(19,728)	_	(19,728)
Depreciation charge	(88,054)	(2,019)	(90,073)
At 31 December 2024	159,243	73,371	232,614

For the year ended 31 December 2024 (Expressed in thousands of Renminbi, unless otherwise stated)

13 LEASES (Continued)

The Group as a lessee (Continued)

ii. Lease liabilities

The carrying amounts of the Group's lease liabilities and the movements during the year are as follows:

>>>	
	Total
	RMB'000
Carrying amount	
At 1 January 2023	202,622
Additions	67,354
Decrease due to termination	(1,574)
Interest on lease liabilities	11,799
Payment	(102,808)
At 31 December 2023	177,393
Additions	86,643
Decrease due to termination	(20,629)
Interest on lease liabilities	10,250
Payment	(94,988)
At 31 December 2024	158,669



For the year ended 31 December 2024 (Expressed in thousands of Renminbi, unless otherwise stated)

13 LEASES (Continued)

The Group as a lessee (Continued)

ii. Lease liabilities (Continued)

Lease liabilities payable:

>>>				
	At 31 December			
	2024	2023		
	RMB'000	RMB'000		
Within one year	71,502	63,584		
Within a period of more than one year but not more than				
two years	47,396	46,466		
Within a period of more than two years but not more than				
five years	37,072	54,223		
Within a period of more than five years	2,699	13,120		
At the end of the year	158,669	177,393		
Less: Amount due for settlement with 12 months shown under				
current liabilities	71,502	63,584		
Amount due for settlement after 12 months shown under				
non-current liabilities	87,167	113,809		

iii. The total cash outflow for leases are as follows:

>>>					
	Year ended 31 December				
	2024	2023			
	RMB'000	RMB'000			
Within operating activities	52,944	52,990			
Within investing activities	_	_			
Within financing activities	94,988	102,808			

iv. Extension options and termination options:

During the year ended 31 December 2024, the Group terminated contracts amounted to RMB20,629,000 (2023: RMB1,574,000), resulting in decreases in lease liabilities due to early termination from contracts with no termination options.

FINANCIAL STATEMENTS

For the year ended 31 December 2024 (Expressed in thousands of Renminbi, unless otherwise stated)

14 INTANGIBLE ASSETS

>>>									
	Customer relationships RMB'000	Core technologies RMB'000	Trademark, copyright and related agreements RMB'000	Contract backlog RMB'000	Non-compete agreements RMB'000	Software RMB'000	Memberships RMB'000	Development expenditure RMB'000	Total RMB'000
Cost									
At 1 January 2023	833,485	303,712	89,900	10,400	6,729	11,998	1,200	_	1,257,424
Additions	_	_	48,900	_	_	4,918		_	53,818
Disposals		_			_	(409)	_	_	(409)
At 31 December 2023	833,485	303,712	138,800	10,400	6,729	16,507	1,200	_	1,310,833
Additions	000,400	505,712	130,000	10,400	0,725	5,578	1,200	54,665	60,243
Disposals	_	_	_	(10,400)	(6,729)	(3,082)	_	-	(20,211)
At 31 December 2024	833.485	303,712	138,800	_	_	19.003	1,200	54,665	1,350,865
						,	.,		.,,,
Accumulated amortisation and impairment losses									
At 1 January 2023	(787,285)	(298,245)	(8,990)	(5,200)	(6,729)	(9,441)	_	_	(1,115,890)
Amortisation	(7,700)	(2,734)	(8,990)	(5,200)	_	(2,672)		_	(27,296)
Disposals	_	_	_	_	_	409	_	_	409
Impairment loss	(38,500)	(2,733)	(55,920)						(97,153)
At 31 December 2023	(833,485)	(303,712)	(73,900)	(10,400)	(6,729)	(11,704)	_	_	(1,239,930)
Amortisation	(600,100)	(000,712)	(7,433)	- (10,100)	(0,720)	(2,121)		_	(9,554)
Disposals	_	_	_	10,400	6,729	2,992	_	_	20,121
Impairment loss			(43,467)						(43,467)
At 31 December 2024	(833,485)	(303,712)	(124,800)	_	_	(10,833)	_	_	(1,272,830)
Carrying values									
At 31 December 2024		_	14,000	_	_	8,170	1,200	54,665	78,035
At 31 December 2023	_	_	64,900	_	_	4,803	1,200	_	70,903

All intangible assets have finite useful lives and are amortised on a straight-line basis based on their estimated useful lives except for the memberships and development expenditure not yet ready for use, as follows:

Customer relationships	2 to 10 years
Core technologies	5 to 6 years
Trademark, copyright and related agreements	9 to 10 years
Contract backlog	2 years
Non-compete agreements	2 to 10 years
Software	1 to 6 years

The carrying amounts of certain intangible assets have been reduced to its recoverable amount of nil as determined based on value-in-use, which was mainly attributable to its unsatisfactory performance during the current period and ongoing uncertainties in the future of economic benefits. An impairment loss on intangible assets of RMB43,467,000 during the year 2024 was recognised, which was included in other gains and losses (2023: RMB97,153,000).

The amortisation charge for the year is included in cost of sales, selling and marketing expenses, administrative expenses and R&D expenses in the consolidated statement of profit or loss and other comprehensive income.



For the year ended 31 December 2024 (Expressed in thousands of Renminbi, unless otherwise stated)

15 GOODWILL

<i>>>></i>			
	Year ended 31 December		
	2024	2023	
	RMB'000	RMB'000	
Cost:			
At 1 January and 31 December	2,146,787	2,146,787	
Accumulated impairment losses:			
At 1 January	(214,541)	(24,160)	
Impairment loss	_	(190,381)	
At 31 December	(214,541)	(214,541)	
Carrying amount:			
At 31 December	1,932,246	1,932,246	

The goodwill was primarily arisen from the acquisition of Linkage Technologies International Holdings Limited in July 2010 and the acquisition of iResearch Consulting in January 2022, respectively, and was allocated to the Group's cash-generating units ("CGU") identified according to business operations as follows:

>>>		
	2024	2023
	RMB'000	RMB'000
Software business	1,932,246	1,932,246
iResearch Consulting business	_	
	1,932,246	1,932,246

The recoverable amount is determined by the management based on the higher of the fair value less costs of disposal and value in use. The management engaged an external valuer to determine the recoverable amounts of the CGU.

For the year ended 31 December 2024 (Expressed in thousands of Renminbi, unless otherwise stated)

15 GOODWILL (Continued)

Impairment testing on goodwill

The recoverable amount of the Group's CGU has been determined based on a value in use calculation and is assessed by the management with reference to valuations carried out by an independent professional valuer, which has appropriate qualifications and experience in valuation of similar testing.

Software business:

The calculation uses cash flow projections based on financial budgets approved by the management covering a five-year period, and at a pre-tax discount rate of 17.5% for the year ended 31 December 2024 (2023: 18.5%). Key assumptions for the value in use calculations relate to the estimation of cash inflows and/or outflows which include revenue growth rate and gross profit margin, with expected gross profit margin for five-year period floating up and down within 1% compared with that of the year. The cash flows of the CGU beyond the five-year period are extrapolated using a 2.5% growth rate considering the relevant industry growth rate forecast and the economic condition of the market and period which does not exceed the long-term average growth rate for the industry. Such estimation is based on the past performance of the CGU, industry information and management's expectations for the market development, including the fluctuation in the software products and related services business in the current economic environment. The key assumptions used in estimating the recoverable amount are as follows:

>>>		
	2024	2023
Average annual revenue growth rate during the forecast period	3.1%	6.6%
Average annual gross profit margin during the forecast period	37.9%	38.0%
Terminal revenue growth rate	2.5%	2.5%
Pre-tax discount rate	17.5%	18.5%

The recoverable amount of the CGU of software business was RMB7,520,000,000 as at 31 December 2024 (2023: RMB9,700,000,000), which was higher than the carrying amount of the CGU, including the goodwill. Therefore, for the year ended 31 December 2024, no impairment loss was recognised (2023: nil).

The table below sets forth a sensitivity analysis of the impact of variations in key assumptions, namely the discount rate and the terminal revenue growth rate, on the recoverable amount of the CGU of software business, where the headroom represents the excess of the recoverable amount over the carrying amount of the CGU of software business. The headroom amounts to RMB742,000,000 as at 31 December 2024 (2023: RMB3,116,000,000). The management believes that any reasonably possible change in assumptions would not cause the aggregate carrying amount of the CGU to exceed the recoverable amount.



For the year ended 31 December 2024 (Expressed in thousands of Renminbi, unless otherwise stated)

15 GOODWILL (Continued)

Impairment testing on goodwill (Continued)

Software business: (Continued)

>>>			
	Headroom		
	At 31 December		
	2024	2023	
	RMB'000	RMB'000	
Reasonably possible change in pre-tax discount rate			
0%	742,000	3,116,000	
+0.5%	552,000	2,886,000	
+1%	372,000	2,666,000	
Reasonably possible change in terminal revenue growth rate			
0%	742,000	3,116,000	
-0.5%	662,000	2,986,000	
-1%	592,000	2,866,000	

iResearch Consulting business:

The CGU of iResearch Consulting business (containing goodwill) has been reduced to its recoverable amount and an impairment loss on goodwill of RMB190,381,000 during 2023 was recognised, which was included in other gains and losses. The carrying amount of the goodwill in relation to iResearch Consulting business has been reduced to zero since 31 December 2023.

16 INVESTMENTS IN ASSOCIATES

Details of the Group's investments in associates are aggregately presented as follows:

>>>		
	At 31 D	ecember
	2024	2023
	RMB'000	RMB'000
Cost of investments in associates	75,655	105,410
Share of results and other comprehensive income	(23,256)	(26,888)
Impairment losses on associates	(6,410)	(6,410)
	45,989	72,112

For the year ended 31 December 2024 (Expressed in thousands of Renminbi, unless otherwise stated)

16 INVESTMENTS IN ASSOCIATES (Continued)

Details of the Group's associates at the end of the years ended 31 December 2024 and 31 December 2023 are as follows. The principal associates of the Group are unlisted corporate entities whose quoted market price is not available, except for Guangdong New Vision Info-Tech Co., Ltd., which is listed on National Equities Exchanges and Quotations on 26 September 2022. In the opinion of the Directors, none of the associates is material to the Group:

Name of entity ⁽ⁱ⁾	Place of incorporation/ registration	orporation/ place of Proportion of ownership interest and			Principal activity		
			202	4	202	3	
			Directly	Voting	Directly	Voting	
Guangdong New Vision Info-Tech Co., Ltd. (廣東新視野信息科技股 份有限公司)	PRC	PRC	14.6%	14.6%	14.6%	14.6%	Provision of smart city solutions and overall operation services
Xinji Information Technology Group Co., Ltd. (新基信息技術 集團股份有限公司)	PRC	PRC	7.6%	7.6%	7.6%	7.6%	Digital Government construction and operation service provider
Gongyi Digital Information Technology Co., Ltd. (鞏義市數字信息科技有 限公司)	PRC	PRC	15.0%	15.0%	15.0%	15.0%	Construction and operation of digital projects
Shenzhen Al-LINK Network Co., Ltd. (深圳艾靈網絡有限公司)	PRC	PRC	-	-	6.5%	6.5%	Industrial 5G Indulge Intelligence
Henan Shurui Intelligent Technology Research Co., Ltd. (河南數鋭智能 科技研究有限公司)	PRC	PRC	35.0%	35.0%	35.0%	35.0%	Engineering and technica studies, R&D of online energy monitoring technology
Zhangjiajie Wulingyuan Digital Intelligence Technology Co., Ltd. (張家界武陵源區數智科 技有限公司)	PRC	PRC	49.0%	49.0%	N/A	N/A	Intelligent Tourism IT service providers

Management has assessed and determined that the Group has significant influence over these investees, including those investees where the ownership interest held by the Group is less than 20%, taking into factors including but not limited to the Group's representation on the boards of the directors of these entities.

All the associates of the Group are accounted for using the equity method in the consolidated financial statements.

On 22 September 2023, the Group invested RMB1,750,000 into Henan Shurui Intelligent Technology Research Co., Ltd. to acquire 35.0% equity interests.

On 17 December 2024, the Group invested RMB245,000 into Zhangjiajie Wulingyuan Digital Intelligence Technology Co., Ltd. to acquire 49.0% equity interests.



For the year ended 31 December 2024 (Expressed in thousands of Renminbi, unless otherwise stated)

16 INVESTMENTS IN ASSOCIATES (Continued)

The Group's effective interest holding in Shenzhen Al-LINK Network Co., Ltd. has reduced following the capital injections from investee's other shareholders and resignation of board representatives during the year ended 31 December 2024. Since then, Shenzhen Al-LINK Network Co., Ltd. is no longer considered as an associate of the Group and has been remeasured as financial assets measured at FVTPL.

Aggregate information of associates that are not individually material:

>>>		
	2024	2023
	RMB'000	RMB'000
Aggregate carrying amount of individually immaterial associates in the		
consolidated financial statements	45,989	72,112
Aggregate amounts of the Group's share of those associates		
Profit/(loss) for the year	19,834	(13,718)
Other comprehensive income for the year	_	
Share of results of associates	19,834	(13,718)

Note:

17 TRADE AND NOTES RECEIVABLES

>>>			
	Year ended 31 December		
	2024	2023	
	RMB'000	RMB'000	
Notes receivables	502,052	215,548	
Trade receivables	1,737,433	1,385,750	
Amounts due from third parties	810,515	697,415	
Amounts due from related parties	926,918	688,335	
Less: allowance for credit losses	(174,410)	(88,266)	
	2,065,075	1,513,032	

For the purpose of data comparison, the amounts above included the trade and notes receivables from China Mobile Group.

The English names of the companies are translated from their registered Chinese names for identification purpose only.

For the year ended 31 December 2024 (Expressed in thousands of Renminbi, unless otherwise stated)

17 TRADE AND NOTES RECEIVABLES (Continued)

The Group generally grants credit period of 30 days from the dates of acceptance reports when the Group had the right to consideration becoming unconditional. The extension of credit period to the customers may be granted on a discretionary basis by considering customer type, the current creditworthiness and the customer's financial condition and payment history with the Group.

Trade receivables relate to a number of independent customers that have a good track record with the Group. The allowance for doubtful debts of the Group is based on the evaluation of collectability and ageing analysis of individual trade debts performed by the management. A considerable amount of judgement is required in assessing the ultimate realisation of these receivables, including the current creditworthiness and the past collection history of each customer.

Notes receivables are bank acceptance notes and commercial acceptance notes issued by large enterprise customers, which the management believes that all the counterparties are of high credit quality and the expected credit loss is not significant.

Ageing of trade and notes receivables, net of allowance for credit losses, based on the dates when the Group has the right to bill, at the end of the years ended 31 December 2024 and 31 December 2023 is as follows:

>>>			
	At 31 December		
	2024	2023	
	RMB'000	RMB'000	
1-30 days	1,202,637	817,278	
31-90 days	384,894	310,865	
91-180 days	216,801	162,157	
181-365 days	162,773	120,948	
Over 365 days	97,970	101,784	
	2,065,075	1,513,032	

For the year ended 31 December 2024 (Expressed in thousands of Renminbi, unless otherwise stated)

17 TRADE AND NOTES RECEIVABLES (Continued)

Movements in lifetime ECL that had been recognised for trade receivables in accordance with HKFRS 9 for the years ended 31 December 2024 and 31 December 2023 are as follows:

>>> >	
	RMB'000
At 1 January 2023	50,377
Allowance for trade receivables, net of reversal	46,816
Written-off as uncollectible	(8,927)
At 31 December 2023	88,266
Allowance for trade receivables, net of reversal	89,806
Written-off as uncollectible	(3,662)
At 31 December 2024	174,410

Details of impairment assessment on trade receivables are set out in Note 22.

18 PREPAYMENTS, DEPOSITS AND OTHER RECEIVABLES

>>>			
	At 31 December		
	2024	2023	
	RMB'000	RMB'000	
Project bidding and other deposits	76,697	43,422	
Prepayment of value added tax	95,131	70,491	
Prepayment for outsourcing system supporting service	80,662	66,911	
Prepaid rental expenses®	8,796	12,026	
Interest receivable	4,443	3,971	
Prepayment to suppliers	42,128	31,856	
Others	12,885	36,437	
	320,742	265,114	
Less: allowance for credit losses	(1,768)	_	
	318,974	265,114	

Note:

⁽i) Prepaid rental expenses mainly represent prepayments for short-term leases and leases of low value assets that were exempted from HKFRS 16.

FINANCIAL STATEMENTS

For the year ended 31 December 2024 (Expressed in thousands of Renminbi, unless otherwise stated)

18 PREPAYMENTS, DEPOSITS AND OTHER RECEIVABLES (Continued)

Movements in lifetime ECL that has been recognised for project bidding and other deposits and interest receivable in accordance in HKFRS 9 for the years ended 31 December 2024 and 31 December 2023 is as follows:

>>>			
	At 31 December		
	2024	2023	
	RMB'000	RMB'000	
At the beginning of the year	_	8	
Allowance for credit losses, net of reversal	25,205	551	
Written-off as uncollectible	(23,437)	(559)	
At the end of the year	1,768	_	

19 CONTRACT ASSETS AND CONTRACT LIABILITIES

The Group has rights to considerations from customers for the provision of software business. Contract assets arise when the Group has rights to considerations for completion of such services and not yet billed under the relevant contracts, and their rights are conditioned on factors other than passage of time. Any amount previously recognised as contract assets are transferred to trade receivables when the rights become unconditional. Remaining rights and performance obligations in a particular contract are accounted for and presented on a net basis, as either a contract asset or a contract liability.

>>>		
	At 31 D	ecember
	2024	2023
	RMB'000	RMB'000
Analysed for reporting purposes as follows:		
Contract assets	2,931,980	3,105,931
Contract liabilities	(294,475)	(212,913)

For the purpose of data comparison, the amounts included the contract assets and contract liabilities from China Mobile Group.

For the contract liabilities as at 31 December 2024 and 31 December 2023, almost all of the balances were expected to be recognised as revenue during the year ending 31 December 2025 and the year ended 31 December 2024, respectively.

Contract assets and contract liabilities are analysed and classified as current assets and current liabilities due to the contract assets and contract liabilities are expected to be recognised in normal operation cycle.



For the year ended 31 December 2024 (Expressed in thousands of Renminbi, unless otherwise stated)

19 CONTRACT ASSETS AND CONTRACT LIABILITIES (Continued)

Movements in lifetime ECL that had been recognised for contract assets in accordance with HKFRS 9 for the year ended 31 December 2024 are as follows:

>>>	
	RMB'000
At 1 January 2023	168,445
Allowance on contract assets, net of reversal	75,693
Written-off as uncollectible	(12,104)
At 31 December 2023	232,034
Allowance on contract assets, net of reversal	57,757
Written-off as uncollectible	(30,620)
At 31 December 2024	259,171

20 INVENTORIES

>>>		
	At 31 December	
	2024	2023
	RMB'000	RMB'000
Inventories [®]		
— Equipment and materials	58,902	10,269
— Other contract costs ⁽ⁱⁱ⁾	215,850	91,261
Total	274,752	101,530

- The amount of write-down of inventories recognised as an expense was RMB32,941,000 for the year ended 31 December 2024 (2023: Nil), which was recognised in cost of sales.
- (ii) Contract costs are recognised as cost of sales in the period in which revenue from the related contract is recognised. The amount of provision in relation to the contract costs capitalised recognised in profit or loss during the year was RMB7,508,000 (2023: Nil).

For the year ended 31 December 2024 (Expressed in thousands of Renminbi, unless otherwise stated)

21 FINANCIAL INSTRUMENTS MEASURED AT FAIR VALUE

(a) Financial assets measured at FVTPL include the following:

>>>		
	At 31 Dec	ember
	2024	2023
	RMB'000	RMB'000
Wealth management products ⁽ⁱ⁾	179,217	363,008
Investment funds and equity investments	70,751	25,111

Note:

(i) Wealth management products represented the Group's investments in various wealth management products issued by commercial banks, insurance companies and state-owned financial institutions. These products have no specified maturity and are repayable on demand with variable return rates indexed to the performance of underlying assets. As at 31 December 2024, they were measured at fair values (level 3: RMB179,217,000). They have an expected annual return rate ranging from 2.6% to 3.6%.

The gains were recognised in profits or loss are as follows:

>>>				
	Year ended 31 December			
	2024	2023		
	RMB'000	RMB'000		
Net gains on disposal of financial assets measured at FVTPL				
(Note 4)	6,438	12,002		
Changes in fair value of financial assets measured at FVTPL (Note 4)	2,042	5,740		
	8,480	17,742		

(b) Financial assets measured at fair value through other comprehensive income

>>>		
	Year ended	31 December
	2024	2023
	RMB'000	RMB'000
Unlisted equity investments	41,577	58,619

The item mainly includes several unlisted equity investment in companies incorporated in the PRC which are mainly engaged in data analysis, telecommunications and other related services. These investments are held for strategic purposes and designated as equity investments at FVOCI (non-recycling).



For the year ended 31 December 2024 (Expressed in thousands of Renminbi, unless otherwise stated)

22 OVERVIEW OF THE GROUP'S EXPOSURE TO CREDIT RISK

Credit risk refers to the risk that a counterparty will default on its contractual obligations resulting in financial loss to the Group. At the end of the reporting period, the Group's maximum exposure to credit risk which causes a financial loss to the Group due to failure to discharge an obligation by the counterparties is arising from the carrying amount of the respective recognised financial assets as stated in the consolidated statement of financial position.

In order to minimise credit risk, the finance team of the Group has developed and maintained a credit risk grading system to categorise exposures according to their degree of risk of default. The management uses publicly available financial information and the Group's own historical repayment records to rate its major customers and other debtors. The Group's exposure and the credit ratings of its counterparties are continuously monitored and the aggregate value of transactions concluded is spread amongst approved counterparties.

For trade receivables and contract assets, the Group has applied the HKFRS 9 to measure the loss allowance at lifetime ECL. The Group determines the ECL on these items by using a provision matrix, estimated based on the historical credit loss experience based on the past default experience of the debtor, general economic conditions of the industry in which the debtors operate and an assessment of both the current as well as the forecast direction of conditions at the reporting date.

The Group writes off trade receivables and contract assets when there is information indicating that the debtor is in severe financial difficulty and there is no realistic prospect of recovery, e.g. when the debtor has been placed under liquidation or has entered into bankruptcy proceedings.

Based on the Group's historical credit loss experience, different customer types (including strategic and non-strategic type) have significant different loss patterns.

Strategic customers Represent the three largest telecom operators and China Tower Corporation Limited

in the PRC (including their headquarters, provincial, municipal and specialised

subsidiaries/branches)

Non-strategic customers Represent other enterprises in the PRC except for strategic customers

As at 31 December 2024

Strategic customers:

For strategic customers, the directors of the Company determines that the ECL rate is relatively low based on the size and operations of the strategic customers. Such customers have good credit rating, limited past default payment history with minimal amount.

For the year ended 31 December 2024 (Expressed in thousands of Renminbi, unless otherwise stated)

22 OVERVIEW OF THE GROUP'S EXPOSURE TO CREDIT RISK (Continued)

The following table provides information about the Group's exposure to credit risk and ECLs for strategic customers as at 31 December 2024:

>>>			
Strategic customers	Average	Gross carrying	Impairment loss
	loss rate	amount	allowance
	%	RMB'000	RMB'000
Trade receivables Contract assets	1.81%	1,242,430	22,515
	2.81%	2,603,879	73,078

Non-strategic customers:

The following table provides information about the Group's exposure to credit risk and ECLs for non-strategic customers as at 31 December 2024:

>>>			
Non-strategic customers	Average	Gross carrying	Impairment loss
	loss rate	amount	allowance
	%	RMB'000	RMB'000
Trade receivables	30.69%	495,003	151,895
Contract assets	31.69%	587,272	186,093

As at 31 December 2023

Strategic customers:

For strategic customers, the directors of the Company determines that the ECL rate is relatively low based on the size and operations of the strategic customers. Such customers have good credit rating, limited past default payment history with minimal amount.



For the year ended 31 December 2024 (Expressed in thousands of Renminbi, unless otherwise stated)

22 OVERVIEW OF THE GROUP'S EXPOSURE TO CREDIT RISK (Continued)

The following table provides information about the Group's exposure to credit risk and ECLs for strategic customers as at 31 December 2023:

>>>			
	Average	Gross carrying	Impairment
Strategic customers	loss rate	amount	loss allowance
	%	RMB'000	RMB'000
Trade receivables	1.63%	983,467	16,044
Contract assets	1.09%	2,551,363	27,740

Non-strategic customers:

The following table provides information about the Group's exposure to credit risk and ECLs for non-strategic customers as at 31 December 2023:

>>>				
	Average	Gross carrying	Impairment	
Non-strategic customers	loss rate	amount	loss allowance	
	%	RMB'000	RMB'000	
Trade receivables	17.95%	402,283	72,222	
Contract assets	25.97%	786,602	204,294	

In determining the ECL for other receivables, amounts due from related parties, and other non-current financial assets measured at amortised cost, the directors of the Company have taken into account the historical default experience and the future prospects of the industries and/or considering various external sources of actual and forecast economic information, as appropriate, in estimating the probability of default of each of the other receivables, amounts due from related parties, and other non-current financial assets measured at amortised cost occurring within their respective loss assessment time horizon, as well as the loss upon default in each case. For the purposes of impairment assessment, other receivables, amounts due from related parties, and other non-current assets are considered to have low credit risk as the counterparties to these financial assets have a high credit rating. Accordingly, the loss allowance is measured at an amount equal to 12-month ECL.

No allowance has been provided for notes receivables, restricted bank deposits, term deposits and cash and cash equivalents since the balances are all with the banks which have low credit risks at 31 December 2024.

For the year ended 31 December 2024 (Expressed in thousands of Renminbi, unless otherwise stated)

23 RESTRICTED BANK DEPOSITS, TERM DEPOSITS AND CASH AND CASH EQUIVALENTS Restricted bank deposits

Restricted bank deposits represent deposits pledged to banks to secure banking facilities granted to the Group, obtain letters of credits or guarantees. Deposits amounting to RMB156,059,000 had been pledged to short-term bank loan facilities and letters of credits or guarantees as at 31 December 2024 (2023: RMB157,175,000) and deposits amounting to RMB44,688,000 had been restricted by held in jointly managed accounts with multi-party authorisation protocols as at 31 December 2024 (2023: RMB15,673,000), and therefore, were classified as current assets. The deposits amounting to RMB430,000 as at 31 December 2024 had been pledged for a period longer than one year for letters of credits and guarantees and therefore, were classified as non-current assets as at 31 December 2024 (2023: RMB100,000).

Restricted bank deposits of the Group carried interests at market rates which range from 0.1% to 2.75% as at 31 December 2024 (2023: 0.1% to 2.75%).

Term deposits

Term deposits represent multiple certificates of deposits with a commercial bank in the PRC that bear fixed interest rates, per annum, ranging from 2.05% to 4.2%, as at 31 December 2024 (2023: from 2.05% to 4.2%).

Cash and cash equivalents

Cash and cash equivalents of the Group comprised cash and bank balances that bear interest at prevailing market rates, per annum, ranging from 0.00% to 2.40% as at 31 December 2024 (2023: from 0.05% to 3.00%).



For the year ended 31 December 2024 (Expressed in thousands of Renminbi, unless otherwise stated)

24 TRADE AND NOTES PAYABLES

>>>				
	At 31 December			
	2024	2023		
	RMB'000	RMB'000		
Trade payables	865,626	838,962		
Notes payables ⁽ⁱ⁾	238,088	154,656		
	1,103,714	993,618		

Note:

(i) At 31 December 2024, the discounted portion of the notes payables amounted to nil (31 December 2023: RMB29,808,000).

The table below sets forth, as at the end of the reporting period, the ageing analysis of the trade and notes payables presented based on the invoice date:

>>>					
	At 31 December				
	2024				
	RMB'000	RMB'000			
1-90 days	601,728	668,112			
91-180 days	77,546	46,680			
181-365 days	244,346	85,801			
Over 1 year	180,094	193,025			
	1,103,714	993,618			

The Group has financial risk management policies in place to ensure that sufficient working capital is maintained to meet its obligations when they fall due.

For the year ended 31 December 2024 (Expressed in thousands of Renminbi, unless otherwise stated)

25 DEPOSITS RECEIVED, ACCRUED EXPENSES AND OTHER PAYABLES

>>>				
	At 31 December			
	2024			
	RMB'000	RMB'000		
Accrued payroll and welfare	1,279,340	1,815,791		
Dividends payables	_	508,555		
Accrued expenses	115,735	117,182		
Employee reimbursement payables	140,808	64,482		
Other tax payables	70,179	69,211		
Performance bond received	10,373	24,592		
Advance from customers	1,578	11,636		
Accrued liabilities	12,122	6,584		
Others	10,238	37,514		
	1,640,373	2,655,547		

26 DEFERRED TAXATION

The following is the analysis of the deferred tax balances for financial reporting purposes:

>>>			
	At 31 December		
	2024	2023	
	RMB'000	RMB'000	
Deferred tax assets	131,381	155,787	
Deferred tax liabilities	(309,985)	(280,500)	
	(178,604)	(124,713)	



For the year ended 31 December 2024 (Expressed in thousands of Renminbi, unless otherwise stated)

26 DEFERRED TAXATION (Continued)

The following are the major deferred tax assets (liabilities) recognised and movements thereon during the years reported:

>>>										
							Withholding tax on			
							undistributable profits of the			
	Impairment		Accrued payroll	Accrued	Lease	Right-of-use	PRC subsidiaries	Fair value	Intangible	
	loss	Tax losses	and welfare	expense	liabilities	assets	(Note 7)	changes	assets	Total
	RMB'000	RMB'000	RMB'000	RMB'000	RMB'000	RMB'000	RMB'000	RMB'000	RMB'000	RMB'000
At 1 January 2023	16,294	13,204	89,823	6,237	26,966	(27,251)	(186,714)	(3,479)	(20,664)	(85,584)
(Charged) credited to profit or loss Credited to other comprehensive	7,769	25,624	248	(3,412)	95	183	(84,974)	(256)	18,266	(36,457)
income		_	_	_	_	_	_	(2,672)	_	(2,672)
At 31 December 2023	24,063	38,828	90,071	2,825	27,061	(27,068)	(271,688)	(6,407)	(2,398)	(124,713)
(Charged) credited to profit or loss	11,739	(17,124)	(19,030)	9	(4,497)	4,695	(34,000)	-	298	(57,910)
Credited to other comprehensive income	_	_	_	_	_	_	_	4,019	_	4,019
		<u> </u>								
At 31 December 2024	35,802	21,704	71,041	2,834	22,564	(22,373)	(305,688)	(2,388)	(2,100)	(178,604)

For the year ended 31 December 2024 (Expressed in thousands of Renminbi, unless otherwise stated)

26 DEFERRED TAXATION (Continued)

Deferred tax assets not recognised

Deferred tax assets are recognised if it is probable that all of the deferred tax assets will be realised through the recovery of taxes previously paid and/or future taxable income. The directors of the Company have reviewed the deferred tax assets of the Group at the end of the reporting period and considered that it is probable that the deferred tax assets of the Group will be realised through future taxable income based on directors' assessment of the probability that taxable profits will be available over the years which the deferred tax assets can be realised or utilised.

As at 31 December 2024, the Group had unused tax losses arising in Mainland China of RMB664,312,000 (2023: RMB581,310,000) available for offset against future profits but relevant deferred tax assets had not been recognised. These tax losses will expire from 2025 to 2029, and certain subsidiaries of the Group may extend to 2034. No deferred tax assets had been recognised in relation to aforementioned tax losses due to the unpredictability of future profit streams.

The unrecognised tax losses with expiring date are summarised below:

>>>			
	At 31 December		
	2024	2023	
	RMB'000	RMB'000	
2024	_	9,994	
2025	5,112	58,466	
2026	22,945	33,876	
2027	48,294	69,364	
2028	51,377	61,527	
2029	160,154	32,360	
2030	58,554	32,794	
2031	67,305	89,058	
2032	73,906	60,937	
2033	81,921	132,934	
2034	94,744	_	
	664,312	581,310	



For the year ended 31 December 2024 (Expressed in thousands of Renminbi, unless otherwise stated)

27 RECONCILIATION OF LIABILITIES ARISING FROM FINANCING ACTIVITIES

The table below details changes in the Group's liabilities arising from financing activities, including both cash and non-cash changes. Liabilities arising from financing activities are those for which cash flows were, or further cash flows will be, classified in the Group's consolidated statement of cash flows from financing activities.

>>>			
	Dividend	Lease	
	payables	liabilities	Total
	RMB'000	RMB'000	RMB'000
At 1 January 2024	508,555	177,393	685,948
Financing cash flows			
Repayment of lease liabilities	_	(84,738)	(84,738)
Interest element of lease rentals paid	_	(10,250)	(10,250)
Dividends paid	(874,723)	_	(874,723)
Dividends declared	361,182	_	361,182
Effect of exchange differences	4,986	_	4,986
Interest expense	_	10,250	10,250
New additions to leases	_	86,643	86,643
Decrease due to termination of lease contacts	_	(20,629)	(20,629)
At 31 December 2024	_	158,669	158,669

For the year ended 31 December 2024 (Expressed in thousands of Renminbi, unless otherwise stated)

27 RECONCILIATION OF LIABILITIES ARISING FROM FINANCING ACTIVITIES (Continued)

>>>			
	Dividend	Lease	
	payables	liabilities	Total
	RMB'000	RMB'000	RMB'000
At 1 January 2023	_	202,622	202,622
Financing cash flows			
Repayment of lease liabilities	_	(91,009)	(91,009)
Interest element of lease rentals paid	_	(11,799)	(11,799)
Dividends paid	(338,938)	_	(338,938)
Dividends declared	847,898	_	847,898
Effect of exchange differences	(405)	_	(405)
Interest expense	_	11,799	11,799
New additions to leases	_	67,354	67,354
Decrease due to termination of lease contacts		(1,574)	(1,574)
At 31 December 2023	508,555	177,393	685,948

28 SHARE CAPITAL

The Company

Details of the movement of share capital of the Company are as follows:

>>>			
	Number	Nominal value	
	of shares	per share	Share capital
Authorised			
At 1 January 2023, 31 December 2023			
and 31 December 2024	800,000,000,000	HK\$0.000000125	HK\$10,000.00
Issued			
At 1 January 2023	929,315,321	HK\$0.000000125	HK\$11.62
Exercise of share options ⁽ⁱ⁾	5,988,991	HK\$0.000000125	HK\$0.07
At 31 December 2023 and			
31 December 2024	935,304,312	HK\$0.000000125	HK\$11.69

Note:

⁽i) During the year ended 31 December 2023, the Company issued and allotted 784,000 shares, 2,797,491 shares, and 2,407,500 shares, respectively, resulting from the exercising of options to certain employees and directors pursuant to the stock share option under the 2014 plan, the Pre-IPO Share Option Scheme and 2019 Share Option Scheme (Note 32).



For the year ended 31 December 2024 (Expressed in thousands of Renminbi, unless otherwise stated)

29 PURCHASE OF SHARES

During the years ended 31 December 2024 and 31 December 2023, the Company, through the trustee of the 2020 Share Award Scheme and 2023 Share Award Scheme, purchased its ordinary shares on The Stock Exchange of Hong Kong Limited as follows:

>>>		
	Number	
Details	of shares	RMB'000
Opening balance 1 January 2023	18,922,923	194,615
Purchase of Shares for share award scheme	951,900	9,648
Shares vested under share award scheme		
(Note 32)	(5,135,235)	(49,561)
Balance 31 December 2023	14,739,588	154,702
Opening balance 1 January 2024	14,739,588	154,702
Purchase of Shares for share award scheme	34,339,200	193,495
Shares vested under share award scheme		
(Note 32)	(10,316,534)	(114,482)
Balance 31 December 2024	38,762,254	233,715

For the year ended 31 December 2024 (Expressed in thousands of Renminbi, unless otherwise stated)

29 PURCHASE OF SHARES (Continued)

During the years ended 31 December 2024 and 31 December 2023, the Company purchased its shares on The Stock Exchange of Hong Kong Limited through the trustee as follows:

>>>				
	Number of			
	Shares	Highest price	Lowest price	Aggregate
Month	purchased	paid per Share	paid per Share	price paid
		HK\$	HK\$	HK\$'000
January 2024	4,261,200	8.0967	7.5471	33,418
March 2024	2,595,600	7.4724	7.0965	19,057
April 2024	1,400,000	6.9977	6.8055	9,661
May 2024	700,000	7.2921	7.0764	5,008
June 2024	1,304,000	7.1235	6.7177	9,031
August 2024	4,769,600	5.3206	4.9834	24,916
September 2024	2,488,400	5.4279	4.9610	12,687
October 2024	3,133,600	5.8825	5.1154	16,609
November 2024	5,840,400	5.9157	5.6048	33,906
December 2024	7,846,400	6.2730	5.7294	47,050
			_	211,343
March 2023	200,000	15.38	13.84	2,921
August 2023	751,900	10.46	10.04	7,747
August 2023	751,900	10.40	10.04	7,747
				10,668

The Company purchased shares through the trustee for the implementation of the 2020 Share Award Scheme and 2023 Share Award Scheme under the instructions of the Company. For the year ended 31 December 2024, the Company had purchased 34,339,200 shares using the deposits placed in the trustee at a total consideration of HK\$211,343,000 (equivalent to RMB193,495,000), 10,316,534 RSUs were vested by using the shares purchased from the market under the instructions from the Company.

For the year ended 31 December 2023, the Company had purchased 951,900 shares using the deposits placed in the trustee at a total consideration of HK\$10,668,000 (equivalent to RMB9,648,000), 5,135,235 RSUs were vested by using the shares purchased from the market under the instructions from the Company.



For the year ended 31 December 2024 (Expressed in thousands of Renminbi, unless otherwise stated)

30 CAPITAL RISK MANAGEMENT

The Group's primary objectives when managing capital are to safeguard the Group's ability to continue as a going concern, so that it can continue to provide returns for shareholders and benefits for other stakeholders, by pricing products and services commensurately with the level of risk and by securing access to finance at a reasonable cost.

The Group manages its capital to ensure entities in the Group will be able to continue as a going concern with maximising the return to shareholders through the optimisation of the debt and equity balance. The Group's overall strategy remains unchanged during the year ended 31 December 2024.

The Group monitors capital on the basis of the debt-to-capitalisation ratio. This ratio is calculated as interest-bearing debts over interest-bearing debts plus total equity. Interest-bearing debts represent lease liabilities, as shown in the consolidated statement of financial position.

>>>			
	At 31 December		
	2024	2023	
	RMB'000	RMB'000	
Interest-bearing debts:			
Lease liabilities (non-current portion)	87,167	113,809	
Lease liabilities (current portion)	71,502	63,584	
	158,669	177,393	
Total equity	6,641,199	6,600,399	
Interest-bearing debts plus total equity	6,799,868	6,777,792	
Debt-to-capitalisation ratio	2.3%	2.6%	

The directors of the Company review the capital structure on a regular basis. As part of this review, the management considers the cost of capital and the risks associated with the capital. Based on recommendations of the directors of the Company, the Group will balance its overall capital structure through raising of new capital, issue of new debt or the redemption of the existing debts.

For the year ended 31 December 2024 (Expressed in thousands of Renminbi, unless otherwise stated)

31 FINANCIAL INSTRUMENTS

Categories of financial instruments

, ,,,	At 31 Dece	mber
	2024	2023
	RMB'000	RMB'000
Financial assets		
Financial assets measured at FVTPL	249,968	388,119
Financial assets measured at FVOCI	41,577	58,619
Financial assets measured at amortised cost	4,040,662	4,646,314
	4,332,207	5,093,052

>>>			
	At 31 December		
	2024	2023	
	RMB'000	RMB'000	
Financial liabilities			
Financial liabilities measured at amortised cost	1,126,022	1,530,410	

Financial risk management objectives and policies

The Group's major financial instruments include financial assets measured at FVTPL, financial assets measured at FVOCI, trade and notes receivables, other receivables, other non-current assets, amounts due from related parties, restricted bank deposits, term deposits, cash and cash equivalents, trade and notes payables, other payables and amounts due to related parties. Details of these financial instruments are disclosed in respective notes. The risks associated with these financial instruments include market risk (interest rate risk and currency risk), credit risk and liquidity risk. The policies on how to mitigate these risks are set out below. The management manages and monitors these exposures to ensure appropriate measures are implemented on a timely and effective manner.

Market risk

Interest rate risk

The Group is exposed to cash flow interest rate risk in relation to variable-rate restricted bank deposits and bank balances. The Group keeps its restricted bank deposits and bank balances at floating rate of interests so as to minimise the fair value interest rate risk. The Group is also exposed to fair value interest rate risk in relation to financial assets measured at FVTPL, fixed-rate term deposits (Note 23) and lease liabilities (Note 13). The management monitors interest rate exposure and will consider hedging significant interest rate exposure should the need arise.



For the year ended 31 December 2024 (Expressed in thousands of Renminbi, unless otherwise stated)

31 FINANCIAL INSTRUMENTS (Continued)

Sensitivity analysis

The sensitivity analysis below has been determined based on the exposure to variable interest rates for restricted bank deposits and bank balances at the end of the reporting period and assumed that the amount of such balances outstanding at the end of the reporting period was outstanding for the whole year. A 50 basis point increase or decrease is used when reporting interest rate risk internally to key management personnel and represents management's assessment of the reasonably possible change in interest rates.

If interest rates had been 50 basis points higher/lower and all other variables were held constant, the Group's post-tax profit for the year ended 31 December 2024 would increase/decrease by RMB8,219,000 (2023: increase/decrease by RMB13,241,000). This is mainly attributable to the Group's exposure on interest rates on its pledged bank deposits and bank balances.

Currency risk

The Group has trade receivables, trade payables, cash and cash equivalents and term deposits which are denominated in foreign currencies, mainly US\$ and HK\$, as at 31 December 2024 (2023: US\$ and HK\$), that are exposed to currency risk.

The table below details the Group's exposure to the currency risk arising from recognised assets/liabilities denominated in a currency other than the functional currency of the entity to which they relate at the end of the reporting period. For presentation purpose, the amounts of the exposure are shown in RMB. As HK\$ is pegged to US\$, the movements in the exchange rate between HK\$ and US\$ are not expected to be significant and hence the exposure arising from the movements in exchange rate between HK\$ and US\$ is excluded. Differences resulting from the translation of the financial statements into the Group's presentation currency are also excluded.

>>>		
	At 31 D	ecember
	2024	2023
	RMB'000	RMB'000
Net exposure		
US\$	63,791	59,549
HK\$	197,226	566,752
	261,017	626,301

For the year ended 31 December 2024 (Expressed in thousands of Renminbi, unless otherwise stated)

31 FINANCIAL INSTRUMENTS (Continued)

Foreign currency sensitivity analysis

The sensitivity analysis below has been determined based on the exposure to foreign currency rates and includes only outstanding foreign currency denominated monetary items and adjusts their translation at the period end for a 5% change in foreign currency rates. A 5% increase or decrease is used when reporting foreign currency rate risk internally to key management personnel and represents management's assessment of the reasonably possible change in foreign currency rates.

If RMB were appreciated/depreciated 5% against the foreign currency and all other variable were held constant, the Group's post-tax profit for the year ended 31 December 2024 would decrease/increase by RMB12,028,000 (2023: decrease/increase by RMB26,767,000). This is mainly attributable to the Group's exposure to foreign currency rates of US\$ and HK\$ (2023: US\$ and HK\$) on the foreign currency bank balances, term deposits and intra-group balances.

Credit risk

The Group's maximum exposure to credit risk which causes a financial loss to the Group due to failure to discharge an obligation by the counterparties is arising from the carrying amount of the respective recognised financial assets as stated in the consolidated statement of financial position.

The Group's credit risk is primarily attributable to its trade and notes receivables, other receivables, other non-current assets, amounts due from related parties and contract assets.

With respect to the credit risk of the Group's treasury operations, management has established internal procedures to monitor the Group's bank balances and cash, term deposits, investments to be placed and entered into with financial institution of good reputation. These internal procedures help to minimise the Group's credit risk exposure.

The credit risk on restricted bank deposits, bank balances and term deposits is limited because the counterparties are banks with high credit rating.

Due to the nature of business of the Group, the Group has significant concentration of credit risk on a number of customers. During the year ended 31 December 2024, the aggregate amount of the Group's revenue generated from the top three customers (Note 3) was RMB5,827,242,000 (2023: RMB6,829,873,000), representing 87.7% (2023: 86.6%) of total revenue of the Group for the year. The aggregated balance of the Group's trade and notes receivables from the top three customers was RMB1,727,144,000 (2023: RMB1,175,318,000), representing 77.1% (2023: 72.9%) of the total trade and notes receivables as at 31 December 2024. In addition, the Group's concentration of credit risk by geographical locations is substantially in the PRC. In the opinion of directors of the Company, those customers are mainly large telecommunications companies owned by the PRC government with good financial backgrounds.

For the year ended 31 December 2024 (Expressed in thousands of Renminbi, unless otherwise stated)

31 FINANCIAL INSTRUMENTS (Continued)

Liquidity risk

Ultimate responsibility for liquidity risk management rests with the directors of the Company, who have established an appropriate liquidity risk management framework for the management of the Group's short-, medium- and long-term funding and liquidity management requirements. The Group manages liquidity risk by maintaining adequate reserves and banking facilities, by continuously monitoring forecast and actual cash flows, and by matching the maturity profiles of financial assets and liabilities.

The directors of the Company are of the opinion that taken into account the above plans and measures, the Group will have sufficient working capital to meet its financial liabilities and obligations as and when they fall due and to sustain its operations for the next twelve months from the end of the reporting period. The consolidated financial statements have been prepared on the going concern basis.

The following table details the Group's remaining contractual maturity for its non-derivative financial liabilities. The table has been drawn up based on the undiscounted cash flows of the liabilities based on the earliest date on which the Group can be required to pay.

>>> >	Weighted average effective interest rate/ borrowing rate %	Demand or within 3 months RMB'000	3 months to 1 year RMB'000	1–5 years RMB'000	Over 5 years RMB'000	Total undiscounted cash flow RMB'000	Carrying value RMB'000
At 31 December 2024							
Trade and notes payables		1,103,714	_	_	_	1,103,714	1,103,714
Other payables		10,373	_	_	_	10,373	10,373
Amounts due to related							
parties		11,465	_	_	-	11,465	11,465
Lease liabilities	5.6%	33,464	64,422	96,827	3,237	197,950	158,669
		1,159,016	64,422	96,827	3,237	1,323,502	1,284,221
At 31 December 2023							
Trade and notes payables		993,618	_	_	_	993,618	993,618
Other payables		24,592	_	_	_	24,592	24,592
Dividends payable		508,555	_	_	_	508,555	508,555
Amounts due to related							
parties	F 70/	3,168	40.700	400 500	47.557	3,168	3,168
Lease liabilities	5.7%	16,244	48,733	120,532	17,557	203,066	177,393
		4 5 40 4 3 3	40.700	400 500	47.553	4 700 000	4 707 600
		1,546,177	48,733	120,532	17,557	1,732,999	1,707,326

For the year ended 31 December 2024 (Expressed in thousands of Renminbi, unless otherwise stated)

31 FINANCIAL INSTRUMENTS (Continued)

Fair value measurement

Fair value of the Group's financial assets and financial liabilities that are measured at fair value on a recurring

The following table presents the fair value of the Group's financial assets measured at the end of the reporting period on a recurring basis, categorised into the three-level fair value hierarchy as defined in HKFRS 13, Fair value measurement. The level into which a fair value measurement is classified is determined with reference to the observability and significance of the inputs used in the valuation technique as follows:

- * Level 1 valuations: Fair value measured using only Level 1 inputs i.e. unadjusted quoted prices in active markets for identical assets or liabilities at the measurement date
- * Level 2 valuations: Fair value measured using Level 2 inputs i.e. observable inputs which fail to meet Level 1, and not using significant unobservable inputs. Unobservable inputs are inputs for which market data are not available
- * Level 3 valuations: Fair value measured using significant unobservable inputs

>>>				
	Fair valu	ue as at	Fair value	Valuation technique and
	31 Dec		hierarchy	key input and correlation
	2024	2023		
	RMB'000	RMB'000		
Financial assets measured at FVTPL				
— Wealth management products	179,217	363,008	Level 3	Discounted cashflow method estimated return rate, negatively correlated
— Investment funds	27,003	24,969	Level 3	Market approach, discount for lack of marketability, negatively correlated
 Unlisted equity investments 	43,562	_	Level 3	Market approach, Recent transaction price, positively correlated
Listed equity investments	186	142	Level 1	N/A
Financial assets measured at FVOCI				
 Unlisted equity investments 	41,577	58,619	Level 3	Market approach, discount for lack of marketability, negatively correlated



For the year ended 31 December 2024 (Expressed in thousands of Renminbi, unless otherwise stated)

31 FINANCIAL INSTRUMENTS (Continued)

Fair value measurement (Continued)

Fair value of the Group's financial assets and financial liabilities that are measured at fair value on a recurring basis (Continued)

During the years ended 31 December 2024 and 31 December 2023, there were no transfers between Level 1 and Level 2, or transfers into or out of Level 3.

The movements during the year in the balance of these Level 3 fair value measurements are as follows:

>>>						
					Recognised in	
	As at				other	As at
	31 December			Recognised in	comprehensive	31 December
	2023	Addition	Disposal	profit or loss	income	2024
Financial assets measured at FVOCI	58,619	_	_	_	(17,042)	41,577
Financial assets measured at FVTPL	387,977	1,039,956	(1,186,901)	8,436	314	249,782
	446,596	1,039,956	(1,186,901)	8,436	(16,728)	291,359

>>>						
					Recognised in	
	As at				other	As at
	31 December			Recognised in	comprehensive	31 December
	2022	Addition	Disposal	profit or loss	income	2023
Financial assets measured at FVOCI	47,929	_	_	_	10,690	58,619
Financial assets measured at FVTPL	714,319	2,035,488	(2,377,184)	17,812	(2,458)	387,977
	762,248	2,035,488	(2,377,184)	17,812	8,232	446,596

Fair value of the Group's financial assets and financial liabilities that are not measured at fair value on a recurring basis

The directors of the Company consider that the carrying amounts of financial assets and financial liabilities recorded at amortised cost in the consolidated financial statements approximate their fair values due to short maturity, initially recognised close to each reporting date, or with floating interest rates.

For the year ended 31 December 2024 (Expressed in thousands of Renminbi, unless otherwise stated)

32 SHARE-BASED PAYMENTS

Before the year ended 31 December 2017, the Group did not adopt its own stock option scheme. The employees of the Company and its subsidiaries are eligible for the 2014 Plan adopted by the then immediate holding company, AsiaInfo Holdings, and the then intermediate holding company, Skipper Holdings, respectively. Accordingly, the Group accounted for such plans by measuring the services received from the grantee in accordance with the requirement applicable to equity-settled share-based payment transactions, and recognised a corresponding increase in equity as a contribution from the parent companies in accordance with HKFRS 2 *Share-based Payment*.

(a) 2014 Plan

On 1 June 2015, the board of directors of Skipper Holdings Limited ("**Skipper Holdings**"), the then intermediate holding company of the Company, approved the 2014 Plan with the purpose of enhancing the long-term stockholder value by offering employees and directors to participate in the Group's growth and success and to encourage them to remain in service in the Group. The 2014 Plan is valid and effective for 10 years from the approval date. Under the 2014 Plan, Skipper Holdings is authorised to grant participants restricted stock awards, stock options, or other types of equity incentives with a total number of 14,733,653 ordinary shares (being 117,869,224 ordinary shares after taking into account the share subdivision) of Skipper Holdings.

Stock Options under the 2014 Plan

Under the 2014 Plan, Skipper Holdings granted certain options to the directors of the Company and the employees of the Group on 1 July 2015. The stock options are valid and effective for 10 years from the approval date and have graded vesting terms of four years. The stock options are vested at 0%, 50%, 25% and 25% on each anniversary of the grant date over four years.

The Group has used the discounted cash flow method to determine the underlying ordinary share fair value of Skipper Holdings. Based on the fair value of the underlying ordinary shares, the Group has used binomial option-pricing model to determine the fair value of the stock option as of the grant date. Option valuation models require the input of highly subjective assumptions, including the option's expected life and the price volatility of the underlying share, and changes in the subjective input assumptions can materially affect the fair value estimate of employee stock options.



For the year ended 31 December 2024 (Expressed in thousands of Renminbi, unless otherwise stated)

32 SHARE-BASED PAYMENTS (Continued)

(a) 2014 Plan (Continued)

Stock Options under the 2014 Plan (Continued)

The movements of stock options under the 2014 Plan are summarised as follows:

>>>		
		Weighted
		average exercise
	Number of	price per option
	stock options	(US\$)
Outstanding as at 1 January 2023	17,633,568	1.92
Exercised ⁽ⁱ⁾	(784,000)	1.92
Forfeited	(378,376)	1.92
Outstanding as at 31 December 2023	16,471,192	1.92
Vested and exercisable as at 31 December 2023	16,471,192	1.92
Outstanding as at 1 January 2024	16,471,192	1.92
Forfeited	(729,968)	1.92
Torretteu	(723,300)	1.32
Outstanding as at 31 December 2024	15,741,224	1.92
Vested and exercisable as at 31 December 2024	15,741,224	1.92

Note:

(i) No options were exercised under the 2014 Plan in 2024. (An aggregate of 784,000 options were exercised under the 2014 Plan in 2023 with the market prices at an exercise date being in a range from HK\$15.12 to HK\$15.32).

No share-based compensation expenses in relation to the stock options issued under the 2014 Plan was recognised in profit or loss since 31 December 2019.

For the year ended 31 December 2024 (Expressed in thousands of Renminbi, unless otherwise stated)

32 SHARE-BASED PAYMENTS (Continued)

(b) Pre-IPO Share Option Scheme

On 26 June 2018, the Company adopted the Pre-IPO Share Option Scheme. On 11 July 2018 and 1 August 2018, pursuant to the Pre-IPO Share Option Scheme, the Company granted an aggregate of 15,055,107 share options (being 120,440,856 share options after taking into account the share subdivision), representing rights to subscribe for 15,055,107 shares (being 120,440,856 shares after taking into account the share subdivision) to certain grantees who are a director, employees and a consultant.

On 11 July 2018, a total of 5,875 shares (being 47,000 shares after taking into account of share subdivision) were issued to certain grantees of the share options as a result of the exercise of certain share options granted under the Pre-IPO Share Option Scheme.

An aggregate of 11,781,558 shares (being 94,252,464 shares after taking into account the share subdivision) were granted on 11 July and 1 August 2018 under the Pre-IPO Share Option Scheme.

Details of the outstanding share options as at 31 December 2024 under the Pre-IPO Share Option Scheme held by grantees are set out below:

Exercise price (US\$)	Number of share options granted on grant date	Number of share options held by grantees as at 31 December 2024	Grant date	Vesting date	Option period
1.9225	9,072,136	7,186,496	11 July 2018	11 July 2018, 1 July 2019 and 1 July 2020	10 years from the grant date
0.84	64,000	-	1 August 2018	50% vested on the 30th day after the listing date ("First Vesting Date"); 20% vested on the first anniversary of the First Vesting Date; 30% vested on the second anniversary of the First Vesting Date	10 years from the grant date
0.5525	25,000	_	1 August 2018	50% vested on the First Vesting Date; 20% vested on the first anniversary of the First Vesting Date; 30% vested on the second anniversary of the First Vesting Date	10 years from the grant date
1.9225	55,621,776	36,893,144	1 August 2018	50% vested on the First Vesting Date; 20% vested on the first anniversary of the First Vesting Date; 30% vested on the second anniversary of the First Vesting Date	10 years from the grant date
1.2725	29,469,552	14,319,752	1 August 2018	50% vested on the First Vesting Date; 20% vested on the first anniversary of the First Vesting Date; 30% vested on the second anniversary of the First Vesting Date	10 years from the grant date



For the year ended 31 December 2024 (Expressed in thousands of Renminbi, unless otherwise stated)

32 SHARE-BASED PAYMENTS (Continued)

(b) Pre-IPO Share Option Scheme (Continued)

The movements of share options under the Pre-IPO Share Option Scheme are summarised as follows:

>>>		
		Weighted average
	Number of	exercise price
	stock options	per option (US\$)
Outstanding as at 1 January 2023	65,229,592	1.76
Exercised ⁽ⁱ⁾	(2,797,491)	1.49
Forfeited	(1,290,765)	1.86
Outstanding as at 31 December 2023	61,141,336	1.77
Vested and exercisable as at 31 December 2023	61,141,336	1.77
Outstanding as at 1 January 2024	61,141,336	1.77
Forfeited	(2,741,944)	1.83
Outstanding as at 31 December 2024	58,399,392	1.77
Vested and exercisable as at 31 December 2024	58,399,392	1.77

Note:

(i) No options were exercised under Pre-IPO Share Option Scheme in 2024.(An aggregate of 2,797,491 options were exercised under the Pre-IPO Plan in 2023 with the market prices at exercise dates being in a range from HK\$10.72 to HK\$15.48).

No share-based compensation expenses in relation to the stock options issued under the Pre-IPO Share Option Scheme was recognised in profit or loss in 2024. (2023: RMB8,000).

For the year ended 31 December 2024 (Expressed in thousands of Renminbi, unless otherwise stated)

32 SHARE-BASED PAYMENTS (Continued)

(c) 2019 Share Option Scheme

On 25 November 2019, the Company adopted the 2019 Share Option Scheme. The participants of the Scheme are directors, employees and consultants. The maximum number of shares in respect of which options may be granted (including shares in respect of which options, whether exercised or still outstanding, have already been granted and shares which shall have been issued under options which have been canceled) under the 2019 Option Scheme shall be 92,058,886 shares, within which an aggregate of 81,425,977 shares were granted on 16 June 2020, 25 March 2021, 9 June 2021, 11 March 2022, 10 May 2022,14 June 2023 and 16 August 2024 under the 2019 Share Option Scheme.

Details of the outstanding share options as at 31 December 2024 under the 2019 Share Option Scheme held by grantees are set out below:

>>>					
Exercise Price (HK\$)	Number of share options granted on grant date	Number of share options held by grantees as at 31 December 2024	Grant date	Vesting date	Option period
(1114)	grunt dato	2021	Grant date	Tooling date	option polica
9.56	14,516,000	7,092,760	16 June 2020	50% vested on the first anniversary of the grant date 20% vested on the second anniversary of the grant date 30% vested on the third anniversary of the grant date	10 years from the grant date
12.46	112,000	112,000	25 March 2021	50% vested on the first anniversary of the grant date 20% vested on the second anniversary of the grant date 30% vested on the third anniversary of the grant date	10 years from the grant date
12.54	13,146,200	10,254,912	9 June 2021	40% vested on the first anniversary of the grant date 30% vested on the second anniversary of the grant date 30% vested on the third anniversary of the grant date	10 years from the grant date
13.24	14,763,500	12,293,028	11 March 2022	40% vested on the first anniversary of the grant date 30% vested on the second anniversary of the grant date 30% vested on the third anniversary of the grant date	10 years from the grant date



For the year ended 31 December 2024 (Expressed in thousands of Renminbi, unless otherwise stated)

32 SHARE-BASED PAYMENTS (Continued)

(c) 2019 Share Option Scheme (Continued)

Exercise Price (HK\$)	Number of share options granted on grant date	Number of share options held by grantees as at 31 December 2024	Grant date	Vesting date	Option period
13.32	3,648,277	2,695,895	10 May 2022	40% vested on the first anniversary of the grant date 30% vested on the second anniversary of the grant date 30% vested on the third anniversary of the grant date	10 years from the grant date
11.72	16,840,000	15,960,000	14 June 2023	40% vested on the first anniversary of the grant date 30% vested on the second anniversary of the grant date 30% vested on the third anniversary of the grant date	10 years from the grant date
5.20	18,400,000	18,400,000	16 August 2024	20% vested on the first anniversary of the grant date 20% vested on the second anniversary of the grant date 30% vested on the third anniversary of the grant date 30% vested on the fourth anniversary of the grant date	10 years from the grant date

FINANCIAL STATEMENTS

For the year ended 31 December 2024
(Expressed in thousands of Renminbi, unless otherwise stated)

32 SHARE-BASED PAYMENTS (Continued)

(c) 2019 Share Option Scheme (Continued)

The movements of stock options under the 2019 Share Option Scheme are summarised as follows:

>>>		
		Weighted average
	Number of	exercise price
	stock options	per option (HK\$)
Outstanding as at 1 January 2023	39,568,677	11.67
Grant on 14 June 2023	16,840,000	11.72
Exercised ⁽ⁱ⁾	(2,407,500)	10.87
Forfeited	(1,550,552)	12.37
Outstanding as at 31 December 2023	52,450,625	11.70
Vested and exercisable as at 31 December 2023	19,057,965	10.62
Outstanding as at 1 January 2024	52,450,625	11.70
Grant on 16 August 2024	18,400,000	5.20
Forfeited	(4,042,030)	11.90
Outstanding as at 31 December 2024	66,808,595	9.90
Vested and exercisable as at 31 December 2024	31,459,323	11.36

Note:

(i) No options were exercised under the 2019 Share Option Scheme in 2024. (An aggregate of 2,407,500 options were exercised under the 2019 Share Option Scheme in 2023 with the market prices at exercise dates being in a range from HK\$11.00 to HK\$15.48).



For the year ended 31 December 2024 (Expressed in thousands of Renminbi, unless otherwise stated)

32 SHARE-BASED PAYMENTS (Continued)

c) 2019 Share Option Scheme (Continued)

Fair Value of Stock Options under the 2019 Share Option Scheme

The Group has used the closing price of the Company's share to determine the underlying shares' fair value on the vesting date. Based on the fair value of the underlying shares, the Group has used binomial option-pricing model to determine the fair value of the stock option as of the grant dates. Option valuation models require the input of highly subjective assumptions, including the option's exercise price, expected life and the price volatility of the underlying share.

>>>	
	14 June 2023
	under 2019 Scheme

Fair market value per share as at valuation date (HK\$)	11.72
Exercise price (HK\$ per share)	11.72
Expected volatility	52.0%
Contractual life	10 years
Risk-free rate	3.33%
Forfeiture rate	12.2%
Expected dividend yield	3.4%

>>>	
	16 August 2024
	under 2019 Scheme

Fair market value per share as at valuation date (HK\$)	5.20
Exercise price (HK\$ per share)	5.20
Expected volatility	51.0%
Contractual life	10 years
Risk-free rate	2.63%
Forfeiture rate	8.40%
Expected dividend yield	3.1%

The expected volatility is based on the historical share price movement of comparable companies for the period of time close to the expected time to exercise. The Risk-free rate is based on the market yield rates of Hong Kong Sovereign bond with maturity date close to the life of options as of the Valuation Date. Forfeiture rate is based on the historical ratio of resigning from the Company, whose title is similar with the grantees. Expected dividends are based on the dividend distribution policy of the Company. Changes in the subjective input assumptions could materially affect the fair value estimate.

Share options were granted under a service condition. This condition has not been taken into account in the grant date fair value measurement of the services received. There were no market conditions associated with the share option grants.

For the year ended 31 December 2024 (Expressed in thousands of Renminbi, unless otherwise stated)

32 SHARE-BASED PAYMENTS (Continued)

(c) 2019 Share Option Scheme (Continued)

Fair Value of Stock Options under the 2019 Share Option Scheme (Continued)

The Company recognised a total share-based compensation expenses of RMB38,091,000 (2023: RMB49,794,000) in profit or loss during the year ended 31 December 2024, among which the amount of share-based compensation expense for Ms. Tao Ping was RMB2,000 (2023: RMB180,000 for Mr. Ge Ming, Dr. Gao Jack Qunyao and Dr. Zhang Ya-Qin, respectively, and RMB8,000 for Ms. Tao Ping).

(d) 2020 Share Award Scheme

On 7 January 2020, the Company adopted the 2020 Share Award Scheme. Pursuant to the 2020 Share Award Scheme, the maximum number of shares in respect of which RSUs may be granted shall be 46,013,946 shares, within which an aggregate of 44,931,346 shares were granted to certain grantees who are director(s) or certain employees on 30 December 2020, 26 May 2021, 11 March 2022 and 29 June 2023. As at 31 December 2024, a total of 37,590,846 shares were delivered to certain RSU grantees as a result of the vesting of certain RSUs granted under the 2020 Share Award Scheme (Note 29) (As at 31 December 2023: 31,274,312 shares).

The fair value of 2020 Share Award Scheme was the market closing price on 30 December 2020, 26 May 2021, 11 March 2022 and 29 June 2023, amounting to HKD11.00 (equivalent to RMB9.26), HKD13.44 (equivalent to RMB11.10), HKD13.24 (equivalent to RMB10.71) and HKD10.52 (equivalent to RMB9.70) per share.

Details of the unvested RSUs as at 31 December 2024 under the 2020 Share Award Scheme held by the grantees are set out below:

>>>			
Number of RSUs granted on grant date	Number of shares underlying the RSUs	Grant date	Vesting date
15,260,449	324,000	26 May 2021	26 May 2022, 2023 and 2024
1,000,000	300,000	11 March 2022	11 March 2023, 2024 and 2025
7,400,000	4,540,800	29 June 2023	29 June 2024, 2025 and 2026



For the year ended 31 December 2024 (Expressed in thousands of Renminbi, unless otherwise stated)

32 SHARE-BASED PAYMENTS (Continued)

(d) 2020 Share Award Scheme (Continued)

Fair Value of Stock Options under the 2020 Share Award Scheme

The movements of RSUs allotted under the 2020 Share Award Scheme are summarised as follows:

>>>	Weighted average grant date fair value per RSU of the original awards
	Number of RSUs (HK\$)
Unvested as at 1 January 2023 Grant on 29 June 2023 Forfeited Vested ⁽ⁱ⁾	11,167,269 13.36 7,400,000 10.52 (1,052,800) 13.24 (5,135,235) 13.32
Unvested as at 31 December 2023 Forfeited Vested ⁽ⁱ⁾	12,379,234 11.68 (897,900) 11.75 (6,316,534) 12.35
Unvested as at 31 December 2024	5,164,800 10.86

Note:

(i) The RSUs vested at the vesting date with the market price being in a range from HK\$4.88 to HK\$7.25 in 2024 (2023: from HK\$8.61 to HK\$15.10).

The Company recognised a total share-based compensation expenses of RMB30,112,000 (2023: RMB51,846,000) in profit or loss during the year ended 31 December 2024, among which the amount of share-based compensation expense for Mr. Gao Nianshu was RMB2,379,000 during 2024 (2023: RMB9,329,000) in relation to the 2020 Share Award Scheme.

(e) 2023 Share Award Scheme

On 4 December 2023, the Company adopted the 2023 Share Award Scheme. Pursuant to the 2023 Share Award Scheme, the maximum number of shares in respect of which RSUs may be granted shall be 46,765,215 shares of which an aggregate of 23,680,000 shares were granted to certain grantees who are director(s) or certain employees on 15 October 2024 and 24 October 2024. As at 31 December 2024, a total of 4,000,000 shares were delivered to certain RSU grantees as a result of the vesting of certain RSUs granted under the 2023 Share Award Scheme (Note 29) (As at 31 December 2023: nil).

The fair value of 2023 Share Award Scheme was the market closing price on 15 October 2024 and 24 October 2024, amounting to HKD4.88 (equivalent to RMB4.47) and HKD5.17 (equivalent to RMB4.74).

FINANCIAL STATEMENTS

For the year ended 31 December 2024 (Expressed in thousands of Renminbi, unless otherwise stated)

32 SHARE-BASED PAYMENTS (Continued)

(e) 2023 Share Award Scheme (Continued)

Details of the unvested RSUs as at 31 December 2024 under the 2023 Share Award Scheme held by the grantees are set out below:

Fair Value of Stock Options under the 2023 Share Award Scheme

The movements of RSUs granted under the 2023 Share Award Scheme are summarised as follows:

>>>			
	Number of shares		
RSUs granted on grant date	underlying the RSUs	Grant date	Vesting date
18,000,000	14,400,000	15 October 2024	15 October 2024, 2026, 2027 and 2028
3,680,000	3,680,000	15 October 2024	15 October 2025, 2026, 2027 and 2028
2,000,000	1,600,000	24 October 2024	24 October 2024, 2026, 2027 and 2028

Fair Value of Stock Options under the 2023 Share Award Scheme

The movements of RSUs granted under the 2023 Share Award Scheme are summarised as follows:

>>>		
		Weighted average
		grant date fair
		value per RSU of
		the original
		awards
	Number of RSUs	(HK\$)
Unvested as at 31 December 2023	_	_
Grant on 15 October 2024	21,680,000	4.88
Grant on 24 October 2024	2,000,000	5.17
Vested ⁽ⁱ⁾	(4,000,000)	4.91
Unvested as at 31 December 2024	19,680,000	4.90

⁽i) The RSUs vested at the vesting date with the market price being in a range from HK\$4.88 to HK\$5.17 in 2024 (2023: nil).

The Company recognised a total share-based compensation expenses of RMB24,474,000 (2023: nil) in profit or loss during the year ended 31 December 2024, among which the amount of share-based compensation expense for Mr. Gao Nianshu was RMB2,396,000 during 2024 (2023: nil) in relation to the 2023 Share Award Scheme.



For the year ended 31 December 2024 (Expressed in thousands of Renminbi, unless otherwise stated)

33 RETIREMENT BENEFIT SCHEME

As stipulated by the rules and regulations in the PRC, the Group contributes to the state-managed retirement plans for its employees in the PRC. The Group is required to contribute a certain percentage of the basic salaries of its employees to the retirement plans, and has no further obligation for the actual payment of the previous or post-retirement benefits. The relevant state-managed retirement plans are responsible for the entire present obligation to retired employees.

In accordance with the relevant mandatory provident fund laws and regulations of HK, the Group operates a Mandatory Provident Fund ("MPF") scheme ("MPF Scheme") for all qualifying HK employees. The assets of the scheme are held separately from those of the Group and under the control of an independent MPF service provider. Under the rules of the MPF Scheme, the employer and its employees are each required to make contributions to the scheme at rates specified in the rules. The only obligation of the Group in respect of the MPF Scheme is to make the required contributions under the scheme.

The amounts of contributions made by the Group in respect of the retirement benefit scheme to employees and directors during the years ended 31 December 2024 and 31 December 2023 are disclosed in Note 8 and Note 11.

RELATED PARTY BALANCES AND TRANSACTIONS

Related parties of the Group

As at 31 December 2024, the directors of the Company consider that the following entities are related parties of the Group:

>>>	
Name ⁽ⁱ⁾	Relationship
China Mobile Group(ii)	Significant influence over the Company
AsiaInfo Technologies (Chengdu) Inc.	Controlled by Dr. Tian Suning
AsiaInfo Long Voyage Software (Beijing) Co., Ltd.	Controlled by Dr. Tian Suning
Notes:	

- (i) The English names are for identification purpose only and the official names of the companies are in Chinese.
- In order to simplify the disclosure, China Mobile Group represents China Mobile Limited and its subsidiaries. (ii)

FINANCIAL STATEMENTS

For the year ended 31 December 2024 (Expressed in thousands of Renminbi, unless otherwise stated)

34 RELATED PARTY BALANCES AND TRANSACTIONS (Continued)

(b) Balances with related parties

The outstanding balances related to transactions with related parties are included in the following accounts captions summarised as follows:

(i) Balances due from related parties

>>>		
	31 December	31 December
	2024	2023
	RMB'000	RMB'000
Trade and notes receivables	912,327	679,915
Contract assets	1,690,361	1,632,506
Amounts due from related parties:		
Amounts due from a shareholder ⁽ⁱ⁾	18,600	14,967
Amounts due from entities controlled by one director	3,349	3,212
Sub Total	21,949	18,179
Total	2,624,637	2,330,600

Note:

(i) Trade receivables and contract assets are arising from the software business services provided to China Mobile Group. The carrying amount of trade receivables from China Mobile Group as at 31 December 2024 included the original value and the loss allowance amounting to RMB926,918,000 (31 December 2023: RMB688,335,000) and RMB14,591,000 (31 December 2023: RMB8,420,000), respectively. The carrying amounts of contract assets from China Mobile Group as at 31 December 2024 included the original value and the loss allowance amounting to RMB1,719,603,000 (31 December 2023: RMB1,639,385,000) and RMB29,242,000 (31 December 2023: RMB6,879,000), respectively.



For the year ended 31 December 2024 (Expressed in thousands of Renminbi, unless otherwise stated)

34 RELATED PARTY BALANCES AND TRANSACTIONS (Continued)

- (b) Balances with related parties (Continued)
 - (ii) Balances due to related parties

>>>		
	31 December	31 December
	2024	2023
	RMB'000	RMB'000
Contract liabilities(i)	72,891	54,063
Amounts due to related parties:		
Amounts due to a shareholder	4,342	3,067
Amounts due to entities controlled by one director	7,593	578
Total	84,826	57,708

Note:

(c) The significant transactions with related parties during the year ended 31 December 2024 are listed out below

For the years ended 31 December 2024, the Group had the following major transactions with related companies, other than those disclosed elsewhere in the consolidated financial statement:

>>>						
Year ended 31 December						
	2024	2023				
	RMB'000	RMB'000				
A shareholder of the Group:						
— Software business services provided to	4,148,910	4,918,874				
- Information and telecommunications technology services and						
products charged by	15,145	29,569				
An associate of the Group:						
— Loan provided to	_	47,700				
— Repayment of loan provided to	_	40,600				
- Interest Income from loan provided to	_	3,424				

⁽i) Contract liabilities represent the receipt in advance from China Mobile Group relating to the software business services.

FINANCIAL STATEMENTS

For the year ended 31 December 2024 (Expressed in thousands of Renminbi, unless otherwise stated)

34 RELATED PARTY BALANCES AND TRANSACTIONS (Continued)

(d) Compensation of key management personnel

The remuneration of key management personnel which represents the directors of the Company and key executives of the Group during both periods are as follows:

>>>				
	Year ended 31 December			
	2024 2			
	RMB'000	RMB'000		
Salaries, allowances and benefits in kind	12,527	12,570		
Discretionary bonus	2,603	9,210		
Contributions to retirement benefits scheme	312	277		
Share-based compensation expenses	26,880	32,946		
Total emoluments	42,322	55,003		

The remuneration of the directors of the Company and key executives of the Group is determined having regard to the performance of individuals and market trends.

35 COMMITMENTS

(a) Capital commitments

The Group had the following capital commitments outstanding at 31 December 2024 not provided for:

>>>				
	At 31 December			
	2024	2023		
	RMB'000	RMB'000		
Capital expenditure contracted for in the consolidated financial				
statements in respect of acquisition of property, plant and				
equipment and intangible assets	25,785	15,001		

(b) Lease commitments as at 31 December 2024

At 31 December 2024, the Group had commitments of RMB18,670,000 (2023: RMB24,964,000) for short-term leases which are exempted from recognition of lease liabilities and fall due within one year.

For the year ended 31 December 2024 (Expressed in thousands of Renminbi, unless otherwise stated)

36 PARTICULARS OF PRINCIPAL SUBSIDIARIES OF THE COMPANY

As at 31 December 2024, the Company has direct and indirect shareholding/equity interest in the following principal subsidiaries:

()>>>							
Name of subsidiary	Place of establishment and operation, nature of legal entity	Issued and fully paid ordinary share capital/registered capital	Propo 202 Directly	the Co	rest attributable mpany 2023 Directly		Principal activity
			Directly	munectry	Directly	munectly	
AsiaInfo Technologies (China), Inc. 亞信科技(中國)有限公司	The PRC limited liability company	US\$26,040,570	-	100%	_	100%	Provision of software solutions
AsiaInfo Technologies (Nanjing) Inc. 亞信科技(南京)有限公司	The PRC limited liability company	RMB100,000,000	-	100%	_	100%	Provision of software solutions
Hangzhou AsiaInfo Cloud Information Technologies Limited 杭州亞信雲信息科技有限公司	The PRC limited liability company	RMB10,000,000	-	100%	_	100%	Provision of software solutions
Nanjing AsiaInfo Software Co., Ltd. 南京亞信軟件有限公司	The PRC limited liability company	RMB30,000,000	-	100%	_	100%	Provision of software solutions
Hunan AsiaInfo Software Co., Ltd. 湖南亞信軟件有限公司	The PRC limited liability company	RMB30,000,000	-	100%	-	100%	Provision of software solutions
Hangzhou AsiaInfo Software Co., Ltd. 杭州亞信軟件有限公司	The PRC limited liability company	RMB50,000,000	-	100%	-	100%	Provision of software solutions
Guangzhou AsiaInfo Technology Co., Ltd. 廣州亞信技術有限公司	The PRC limited liability company	RMB110,000,000	-	100%	-	100%	Provision of software solutions
Chongqing iResearch Digital Intelligence Technology Co., Ltd. 重慶艾瑞數智科技有限公司 (Previously known as Beijing iResearch Digital Intelligence Technology Co., Ltd. 北京艾瑞數智科技有限公司)	The PRC limited liability company	RMB67,000,000	-	67%	_	67%	Provision of software services
Beijing AsiaInfo Xingyuan Technology Limited 北京亞信興源科技有限公司	The PRC limited liability company	RMB25,000,000	-	70%	_	100%	Provision of software solutions

FINANCIAL STATEMENTS

For the year ended 31 December 2024
(Expressed in thousands of Renminbi, unless otherwise stated)

36 PARTICULARS OF PRINCIPAL SUBSIDIARIES OF THE COMPANY (Continued)

>>>							
Name of subsidiary	Place of establishment and operation, nature of legal entity	Issued and fully paid ordinary share capital/registered capital	Propo	the Co	est attributabl mpany		Principal activity
			Directly	Indirectly	Directly	Indirectly	
AsiaInfo Big Data (H.K.) Limited 亞信大數據(香港)有限公司	HK limited liability company	US\$44,440,417	-	100%	_	100%	Investment holding
Hong Kong AsiaInfo Technologies Limited 香港亞信技術有限公司	HK limited liability company	HK\$20,000	100%	-	100%	_	Investment holding
Asialnfo Technologies (H.K.) Limited 香港亞信科技有限公司	HK limited liability company	HK\$12.75	100%	-	100%	_	Investment holding
Chongqing Shuzhiluoji Technology Limited 重慶數智邏輯科技有限公司	The PRC limited liability company	RMB30,000,000	-	100%	-	100%	Provision of software solutions
Hainan AsiaInfo Software Co., Ltd. 海南亞信軟件有限公司	The PRC limited liability company	RMB1,000,000	-	100%	_	100%	Provision of software solutions
AsiaInfo Goods Cloud Beijing Technology Limited 亞信貨雲(北京)科技有限公司	The PRC limited liability company	RMB40,000,000	-	57%	-	57%	Provision of software solutions
Shanghai iResearch Marketing Consulting Co., Ltd. 上海艾瑞市場諮詢股份有限公司	The PRC limited liability company	RMB60,000,000	-	100%	-	100%	Consulting services
Shanghai iTracker Consulting Co., Ltd. 上海艾瑞數科商務諮詢有限公司	The PRC limited liability company	RMB10,000,000	-	100%	-	100%	Consulting services
Tianjin AsiaInfo Information Technology Co., Ltd. 天津亞信信息科技有限公司	The PRC limited liability company	RMB240,000,000	-	100%	_	_	Provision of software solutions
Hainan AsiaInfo Technology Co., Ltd. 海南亞信科技有限公司	The PRC limited liability company	RMB1,000,000	-	100%	_	-	Provision of software solutions

None of the above mentioned subsidiaries had issued any debt securities at the end of the year.



For the year ended 31 December 2024 (Expressed in thousands of Renminbi, unless otherwise stated)

37 STATEMENT OF FINANCIAL POSITION AND RESERVES OF THE COMPANY

>>>		
	2024	2023
	RMB'000	RMB'000
Non-current assets		
Unlisted investments in subsidiaries	1,141,801	1,049,373
Property, plant and equipment	_	61
Right-of-use assets	2,477	_
Total non-current assets	1,144,278	1,049,434
Total non current assets	1,144,270	1,040,404
Current assets		
Amounts due from subsidiaries	1,298,976	1,531,521
Prepayments, deposits and other receivables	_	1,463
Cash and cash equivalents	44,052	813,583
•		
Total current assets	1,343,028	2,346,567
Current liabilities		
Amounts due to subsidiaries	1,841,749	1,727,837
Deposits received, accrued expenses and other payables	9,738	540,275
Lease liabilities	993	
Total current liabilities	1,852,480	2,268,112
Nick common (Colo Chica Norman)	(500,450)	70 455
Net current (liabilities)/assets	(509,452)	78,455
Non-current liabilities		
Lease liabilities	1,481	_
Total non-current liabilities	1,481	_
Net assets	633,345	1,127,889
Capital and reserves		
Share capital	_	_
Reserves	633,345	1,127,889
Total equity	633,345	1,127,889

For the year ended 31 December 2024 (Expressed in thousands of Renminbi, unless otherwise stated)

37 STATEMENT OF FINANCIAL POSITION AND RESERVES OF THE COMPANY (Continued)

The movement in the reserves of the Company is shown as follows:

>>>				
	Share	Other	Accumulated	
	premium	reserves	losses	Total
	RMB'000	RMB'000	RMB'000	RMB'000
At 1 January 2023	2,236,362	387,793	(784,250)	1,839,905
Total comprehensive income for the year		-	(18,161)	(18,161)
Recognition of equity-settled share-based			(10,101)	(10,101)
payments	_	101,648	_	101,648
Lapse of share options and restricted		101,040		101,040
stock units	_	(5,594)	5,594	_
Dividends approved in respect of the previous		(5,554)	5,594	
year and the special dividends declared in				
,			(0.47,000)	(0.47,000)
current year	(0.640)	_	(847,898)	(847,898)
Purchase of Shares for share award scheme	(9,648)	/F0 F00\	_	(9,648)
Vesting of restricted stock units	58,598	(58,598)	_	
Exercise of share options	81,807	(19,764)		62,043
At 31 December 2023	2,367,119	405,485	(1,644,715)	1,127,889
Total comprehensive income for the year	_	_	(32,544)	(32,544)
Recognition of equity-settled share-based				
payments	_	92,677	_	92,677
Lapse of share options and restricted				, ,
stock units	_	(51,381)	51,381	_
Dividends approved in respect of the previous				
year	_	_	(361,182)	(361,182)
Purchase of Shares for share award scheme	(193,495)	_	_	(193,495)
Vesting of restricted stock units	89,006	(89,006)	_	_
		(==,==0)		
At 31 December 2024	2,262,630	357,775	(1,987,060)	633,345

38 SUBSEQUENT EVENTS

Proposed dividend

After the statement of financial position date, the Board of Directors proposed a final dividend and a special dividend for 2024. For details, please refer to Note 9.

SUMMARY

RESULTS

>>>							
	For the year ended 31 December						
	2020	2024					
	RMB'000	RMB'000	RMB'000	RMB'000	RMB'000		
Revenue	6,019,855	6,894,667	7,737,787	7,890,620	6,645,689		
Cost of sales	(3,716,620)	(4,249,501)	(4,798,293)	(4,915,384)	(4,161,779)		
-							
Gross profit	2,303,235	2,645,166	2,939,494	2,975,236	2,483,910		
Other income	143,289	162,191	156,071	124,980	67,162		
Impairment losses under expected							
credit loss model, net of reversal	(35,051)	(68,415)	(79,671)	(115,797)	(172,768)		
Other gains and losses	15,956	(4,434)	(1,172)	(271,624)	(32,903)		
Selling and marketing expenses	(472,786)	(505,255)	(597,031)	(624,273)	(526,225)		
Administrative expenses	(321,442)	(296,225)	(344,558)	(326,286)	(333,843)		
R&D expenses	(840,225)	(1,006,051)	(1,107,687)	(1,094,914)	(905,248)		
Share of results of associates	(1,567)	172	(8,863)	(13,718)	19,834		
Impairment losses on associates	(6,410)	_	_	_	_		
Finance costs	(20,672)	(10,618)	(13,113)	(14,841)	(14,148)		
-							
Profit before tax	764,327	916,531	943,470	638,763	585,771		
Income tax expenses	(102,224)	(134,012)	(119,058)	(126,451)	(70,081)		
Profit for the year	662,103	782,519	824,412	512,312	515,690		

SUMMARY

ASSETS AND LIABILITIES

***	At 31 December						
	2020	2023	2024				
	RMB'000	2021 RMB'000	2022 RMB'000	RMB'000	RMB'000		
	THVID 000	111111111111111111111111111111111111111	111111111111111111111111111111111111111	111112 000			
Property, plant and equipment	293,224	285,170	291,690	275,507	290,290		
Right-of-use assets	257,534	228,350	285,289	255,772	232,614		
Goodwill	1,932,246	1,932,246	2,122,627	1,932,246	1,932,246		
Term deposits	240.000	370,000	170,000	1,002,240	1,552,240		
-	240,000	370,000	170,000				
Total non-current assets	2,885,758	2,985,239	3,329,628	2,885,902	2,861,391		
_							
Trade and notes receivables	941,957	846,573	1,137,330	1,513,032	2,065,075		
Prepayments, deposits and other							
receivables	114,386	188,699	210,660	265,114	318,974		
Contract assets	1,722,485	2,230,815	2,596,691	3,105,931	2,931,980		
Financial assets measured at FVTPL	1,103,800	528,692	692,395	363,008	179,217		
Amounts due from related parties	10,233	12,532	96,626	18,179	21,949		
Restricted bank deposits	263,067	178,744	152,277	172,848	200,747		
Term deposits	140,923	200,000	261,636	246,217	27,781		
Cash and cash equivalents	1,690,151	2,331,821	1,933,250	2,612,771	1,618,100		
Total current assets	5,987,394	6,520,225	7,103,835	8,398,630	7,638,575		
Trade and notes payables	149,454	323,677	523,091	993,618	1,103,714		
Contract liabilities	393,371	290,495	273,249	212,913	294,475		
Deposits received, accrued							
expenses and other payables	2,063,218	2,159,975	2,076,860	2,655,547	1,640,373		
Bank borrowings	137,023	_	_		_		
Total current liabilities	3,076,841	3,109,461	3,282,709	4,289,824	3,461,615		
Deferred tax liabilities	123,205	155,812	211,399	280,500	309,985		
Lease liabilities	117,658	88,622	133,716	113,809	87,167		
Total non-current liabilities	240,863	244,434	345,115	394,309	397,152		
Total Holl Cultonic habilities	270,000	2++,+04	0+0,110	304,300	537,132		
Total equity	5,555,448	6,151,569	6,805,639	6,600,399	6,641,199		



Tel: (010) 8216 6688 Fax: (010) 8216 6699

www.asiainfo.com





Concept, design and printing: Cre8 (Greater China) Ltd. Website: www.cre8corp.com